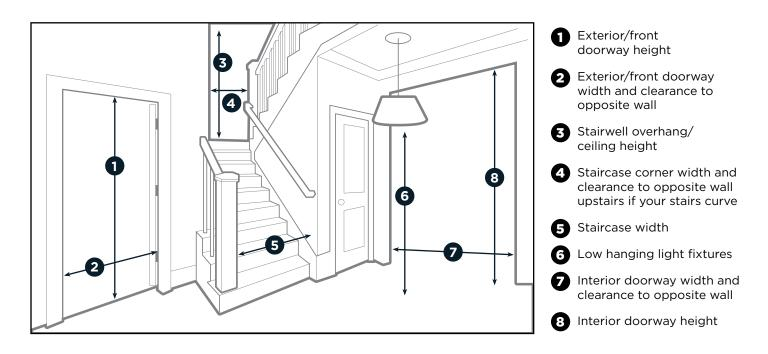


# Walk the Path and Measure the Space

Prior to your purchase and delivery, please utilize this guide to verify clearance measurements of doors, stairways, fixtures, hallways, and/or elevators.

- ✔ Will your hallway size allow the furniture to move through?
- ✓ Is your room ready for the product?
- ✔ Will the furniture fit through all doorways?
- Will the furniture fit up your stairway?



#### YOUR MEASUREMENTS

ex: Front Door 38" W x 80" H

For apartment buildings or homes with elevators, it is important to measure the elevator opening, and opposite wall distance.

For details on delivery services, go to **Costco.com** and click on "Customer Service", then click "In-Home Delivery and Installation Service FAQs"

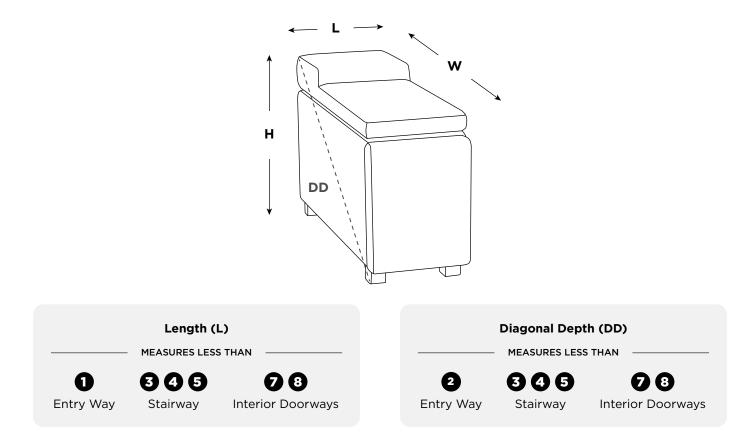


### HOW YOUR FURNITURE IS MEASURED

Your furniture is measured by length, width, and height (as shown below) to determine how much floor and wall space your new furniture will occupy.


# MEASURING FOR YOUR FURNITURE ARRIVAL

Measure the diagonal depth and width of the furniture (as shown below) to determine if it will fit through your home's entry ways.



# PREPARING FOR YOUR FURNITURE ARRIVAL

Before purchasing your new furniture, note all important measurements and obstructions to ensure a successful delivery. Prepare your home by doing the following:



**Please Note**: the delivery team is unable to hoist furniture, remove windows, or make other preparations for you.