Aspiro® Series

Authentic Stile & Rail Doors



Make every entrance unforgettable.




Table of Contents

3	The Forte O	pening	Solutions	Story
---	-------------	--------	------------------	-------

4 Aspiro Series

6 Mitered Rim Panel

7 Flat Panel

8 Custom Panel

9 Veneer Wrapped Raised Panel

10 French

11 Arch Top

12 Louvered


13 Lite Opening

14 Paint Grade

15 Exterior

16 Manufacturing

17 General Warranty Information



Make Every Opening Unforgettable

Welcome to Forte[™] Opening Solutions

At Forte[™] Opening Solutions, we believe great design can change the way people live and work and we're dedicated to making every door, every interaction, and every opening unforgettable.

With over 100 years in the industry, we are more than a supplier—we're a trusted partner and we're committed to making your experience seamless and intuitive. Our network of design and manufacturing locations around North America meticulously crafts unforgettable entrances that blend unmatched security with stunning aesthetics to create doors that open to a world of timeless elegance.





Aspiro[®] Series Authentic Stile & Rail Doors

Bring timeless elegance to your project with traditional stile and rail construction. From functional solutions to custom-made looks, explore a wide range of panel designs, sticking profiles, and glass options to make a statement.

WARRANTY	VENEERS	FACE GRADES	SOLUTIONS
Lifetime	Exotic & Domestic	AA & A	STC & Fire

Available with the following options:

Mitered Rim Panel

Flat Panel

Custom Panel

Veneer Wrapped Raised Panel

French

Arch Top

Louvered

Lite Opening

Exterior

Available with the following options:

Flat Panel

Custom Panel

French


Arch Top

Louvered

Lite Opening

AUTHENTIC STILE & RAIL STAIN OPTIONS

STANDARD COLORS



AUTHENTIC STILE & RAIL PAINT OPTIONS

Dark Truffle+


STANDARD PAINT COLORS

Wild Rice+



may vary depending on wood species

STANDARD+ PAINT COLORS



- Sherwin-Williams Color of the Year, 2024.
- Sherwin-Williams Color of the Year, 2022.

FORTE OPENING SOLUTIONS

Mitered Rim Panel

The traditional look of a stile and rail door with mitered rims creates that sought-after distinct and structured pattern.

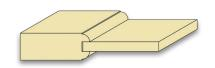
STANDARD COLORS



STANDARD+ COLORS



Interior mitered rim panel profile





Stiles & Rails

- Min 1/16" veneers on stiles and rails before sanding
- LSL core on all stiles and rails
- Matching edges
- Book matched veneers on stiles
- Pair matching available
- Lifetime Warranty
- Cross banded face veneer compatible with rim banding



Panel Detail

- Solid particle core
- Doweled construction
- Cope and stick joinery
- Five-ply rim banded
- Mitered corners
- Raised/applied moldings available

Flat Panel

A contemporary update to the stile and rail look, flat panel doors are a great alternative to barn and shaker doors and feature clean lines with a smooth feel.

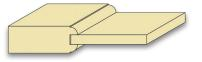


- Solid core construction
- Doweled construction
- Cope and stick joinery
- 5/8" thick panel, paint or stain surface
- Raised/applied moldings available
- Lifetime Warranty









Custom Panel

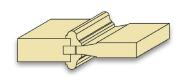
Bring classic style to life with a wide range of architectural interpretations and design choices.

STANDARD COLORS



STANDAR	D+ COLORS	8
Caramel+	Cane+	Cottage Stone+
Deep Woods+	Bourbon+	Espresso+
Medium Brown+	Dark Walnut+	Wild Rice+
Dark Truffle+		

Interior custom panel profile option



EYEBROW





- · Solid core construction
- Doweled construction
- · Cope and stick joinery
- · Custom raised or flat panels

· Glass substituted for panels

ARCH-TOP

- Raised/applied moldings available
- Lifetime Warranty

Veneer Wrapped Raised Panel

With a broad selection of veneers to choose from, these raised panel doors complement any interior design while delivering the functionality you need.







- Doweled construction

· Solid core construction

- · Cope and stick joinery
- · Value alternative to a traditional mitered rim panel door
- As a standard veneer wrapped panel, grain continues through the contour of the panel
- Raised/applied moldings available
- Lifetime Warranty

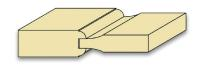
STANDARD COLORS



STANDARD+ COLORS



Interior veneer wrapped raised panel profile



FORTE OPENING SOLUTIONS 8 ASPIRO SERIES

Aspiro® Series | Authentic Stile & Rail Doors

French

A creative and seamless integration, French doors combine the warm look and unmatched feel of wood with a wide variety of glazing options.

STANDARD COLORS



STANDARD+ COLORS



Interior true divided lite glazing profile







- Doweled construction
- Cope and stick joinery
- Factory glazing available
- Diverse range of glass options
- All muntins and bars glued and doweled



- True divided lite / simulated divided lite
- One-sided integral stop
- Lifetime Warranty

Arch Top

Recreate the old-world charm of historic New England architecture with a diverse range of options featuring the graceful curves of an arched top rail.





- Solid core construction
- Doweled construction
- Cope and stick joinery
- Variety of styles available

- · Custom radius of arch is available
- Lifetime Warranty

STANDARD COLORS

OTATIVE TITLE COLOTTO						
Honey	Wheatfield	Sandstone				
	200					
Antique Barrel	Dusty Canyon	Nutmeg				
		Mill.				
Warm Spice	Driftwood	English Saddle				
Cocoa Bean	Stout	Kona Black				

STANDARD+ COLORS



Dark Truffle+

FORTE OPENING SOLUTIONS 11 -

Louvered

Practical elements and classic design make our louvered doors an ideal choice for beautifying any room where air circulation is of concern.

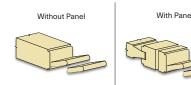
STANDARD COLORS



STANDARD+ COLORS



Louver profile





- Solid core construction
- Doweled construction
- Cope and stick joinery
- Matching bifolds
- · Heights modified for bathroom or change room stalls



- Chevron and false louvers available
- Combination louver/panel construction
- Lifetime Warranty

Lite Opening

Enhance the beauty and character of any finished door with full-lite or lite panel combinations available in a wide range of standard profiles.







- Doweled construction

• Solid core construction

- Cope and stick joinery
- · Factory glaze or open for glass by others available
- Fire-rated doors must be factory glazed

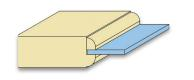
STANDARD COLORS



STANDARD+ COLORS



Interior lite opening profile



FORTE OPENING SOLUTIONS 12 ASPIRO SERIES

Paint Grade

Doors with paintable surfaces offer complete versatility to complement any interior design theme.

STANDARD PAINT COLORS



STANDARD+ PAINT COLORS

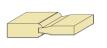




Sherwin-Williams Color of the Year, 2024.

Sherwin-Williams Color of the Year, 2022.

Interior raised and flat panel profiles







- Solid core construction
- Doweled construction
- Cope and stick joinery
- High-density fiberboard provides a smooth surface for primer or paint adhesion and durable construction
- Cost-effective solution

- Comes with solid edge banding
- Lifetime Warranty

Exterior

Durability and beauty come together in a variety of design choices that combine a touch of architectural history and state-of-the-art performance.



- Solid core construction
- Doweled construction
- Cope and stick joinery
- Insulated glazing available
- Raised and flat panel options available

- Veneer species available for warranty include: Cherry, White Oak, Walnut, Eastern White Pine, African Mahogany, Fir
- Sizes available up to 42" x 96"
- Available in custom thicknesses

STANDARD COLORS



STANDARD+ COLORS



Exterior raised panel and exterior divided lite profiles





14 ASPIRO SERIES FORTE OPENING SOLUTIONS 15

Custom Projects Deserve Custom Solutions Bring your project's unique vision to life with Forte's expertly

Bring your project's unique vision to life with Forte's expertly crafted doors. We're proud to offer the highest degree of customization to match any design aesthetic.

Factory Machining

We take pride in the accuracy of our London, Ontario machining department.
With precise measurements and tooling, we are able to prepare a door to your exact specifications.

Factory Finishing

Our factory finish is crafted to furniture-grade quality and includes stains specially formulated to enhance the natural characteristics of authentic wood grain. Choose from clear, standard, and standard+ color options or a custom color match for your project.

For interior doors, our advanced catalyzed conversion varnish enhances the natural beauty of the wood grain and can be used on its own as a clear finish. For exterior doors, our durable finish helps protect the wood from harmful ultraviolet rays while showcasing the natural wood grain pattern.

|-----

Custom Thickness Constructions

Custom Profiled

Constructions

Custom Veneer

species for your project.

Go beyond the norm with custom thickness options made possible with our tooling flexibility, manufacturing equipment, and creative team.

Get a custom look with personalized

requests available outside our five

A full range of domestic and exotic

veneer species allow you to explore

and discover less traditional wood

standard sticking options.



Capability to Tightly Adhere to Architectural Specs

Our specialized processes and construction techniques reflect our deep experience across a wide range of species, architectural specifications, and performance requirements.



Capacity to ensure extraordinary fulfillment

Our 60,000-sq. ft., state-of-the-art manufacturing facility was purpose-built to balance the craft of custom work and the efficiencies of high volume production runs.

Our client-friendly order, production, and service environments, combined with an end-to-end focus on quality, have earned us a reputation for doing things right, and doing the right thing.



General, project-specific, and application-specific warranties

We confidently back our products with industryleading warranties.



- Cylindrical locks
- Mortise locks with or without function holes
- Card locks
- Panic devices
- Exit devices
- Concealed vertical rods
- Electric strikes
- Standard or extension flush bolts
- Concealed overhead closers
- Door bottoms
- ✓ Wire raceways
- Pivots (radius edges)
- ✓ Viewers
- ✓ Roller latches
- Any other hardware requirements you may have











General Warranty Information

Interior Aspiro® Series doors come with a warranty for the life of the original installation. All doors are carefully inspected before leaving our plant and our delivery methods ensure that the product reaches the customer in top condition.

For our warranty to be in effect, the following conditions must be met:

- 1. Interior doors must be sealed and finished to industry standards on all six sides, including under hinges and hardware, either at the factory or in the field.
- **2.** Exterior doors must be factory sealed and finished to industry standards on all six sides, including under hinges and hardware at the factory.
- **3.** Doors must be used in the application they were ordered for i.e. interior doors to be used in dry interior applications.
- 4. Doors must be handled and installed according to AWI standards.
- **5.** Other limiting conditions may apply. Please contact the factory or your Forte Sales Representative for more information.

16 ASPIRO SERIES 1



Looking for samples?

Ask your Forte[™] sales representative or visit **forteopenings.com/samples**

Need a rep?

To find your Forte™ sales representative, visit forteopenings.com/contact-us/find-a-rep

Colors and finishes shown in print or digital materials may vary from actual product colors. For the most accurate color representation, please refer to a physical sample or color swatch.



IBP Solutions Canada Inc.
Dba Forte Opening Solutions
430 Route 108 Ouest
Saint-Éphrem-de-Beauce, Québec, Canada
GOM 1R0