

Luca Benches

Standard Features



The Luca bench collection offers a series of round and rectangular benches that can be used as freestanding or interchangeably with product from the Luca modular seating system. Select benches feature end tables that are available in oak or walnut and are offered with and without power. Legs are available in one of three finishes: polished aluminum, matte black powder coat and satin white powder coat.

Luca benches are part of the Luca modular seating system that is comprised of 41 unique modules. Options include freestanding benches, two-seat and threeseat modules, corner modules and seating and bench modules with end tables.

Luca is fully upholstered with 5/8" diameter non-marring adjustable nylon glides. When ordering configurations, please provide the total COM yardage from the same dye lot in a continuous roll(s). All COM/COL fabrics must be preapproved by Bernhardt Design prior to application. SCS Indoor Advantage™ Gold and LEVEL® 2 certified.

Configurations are connected by a ganging bracket. Ganging brackets are sold separately and will ship with product. See the Luca bench accessories page for ordering information.

Please visit Bernhardtdesign.com for a complete library of 2D, 3D and Revit models. You may also contact your local sales representative or the Bernhardt Design corporate office for specification assistance.

Leg Options

Polished Aluminum - 6



Matte Black Powder Coat- 3



Satin White Powder Coat- W




Luca Bench Options



Veneer Selections

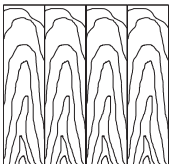
C Oak

Order Code - C
Rift Cut



9 Walnut

Order Code - 9
Flat Cut



A three-character sku identifies each wood veneer option as well as standard finishes. Base and top finishes are specified separately. When specifying light finishes the natural characteristics of the wood will be visible and color will vary. Therefore, exact color matches are not possible.

C Oak

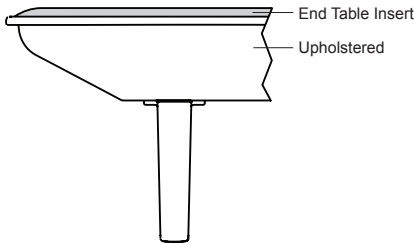
Standard Finish		
871	860	870
837	836	861
865	805	866
872	839	845

9 Walnut

Standard Finish	
872	861
860	823
839	866
870	

Standard Finish		
M73	M71	M75
M74	M76	M77

Edge Profile

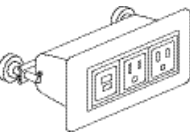


Surface Mount Power Modules

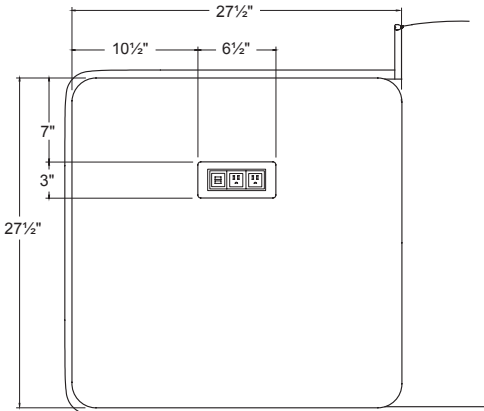
Luca offers a proprietary surface mount power solution which is installed flush to the worksurface and provides (2) 15 amp receptacles, (1) 2 amp USB-A port and (1) 2 amp USB-C port. The unit has a 10' infeed with a grounded plug. Power module finish is determined by leg finish selection.



Power Module
Black Finish



- (2) 120 v 60 Hz. 15 amp receptacles
- (1) 2 amp USB-A port, 10 watt
- (1) 2 amp USB-C port, 20 watt
- 6½" w x 3" d x 2¾" h



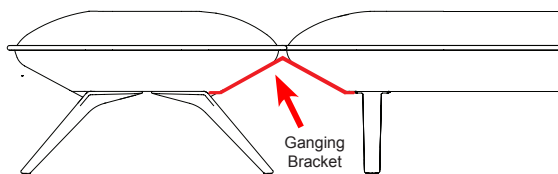
Connecting Modules



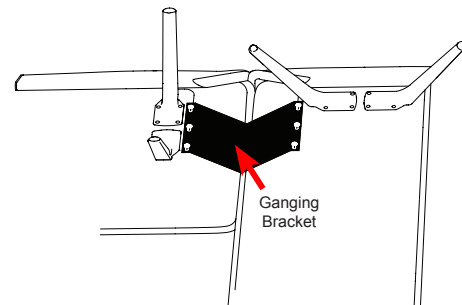
Luca modules connect by attaching a ganging bracket to the underside of the furniture. Order one ganging bracket per point of connection of modular units. Ganging brackets are sold separately and will ship with product.

To connect the modules together insert the three fasteners into the inserts at the location each module is desired to be connected. Push modules together in desired location.

Leave $\frac{1}{4}$ " between head of fastener and upholstery. Fit bracket over heads of fasteners and slide bracket to lock fasteners into keyhole slots cut into fastener. Tighten fasteners against bracket.



Ganging bracket is concealed behind flange and is not visible when looking at the sofa.



Under side view of the ganging bracket placement

luca 8D36D



36" Round bench
Freestanding
Polished aluminum or powder coat legs
Upholstered

SCS Indoor Advantage™ Gold and LEVEL® 2 certified. See terms and conditions for instructions for additional environmental information.

Seat Height	Arm Height	W	D	H	Fabric	Leather	Weight	Cubes/Qty
16½"	-	36"	36"	16½"	3.0 yds.	49.0'	68 lbs.	19.4'/1
419 mm	-	914 mm	914 mm	419 mm	2.7 m	4.6 sqm	30.8 kg	0.55 cu.

COM	COL	1	2	3	4	5	6	7	8	9	10	11
2064	2124	2358	2411	2438	2491	2544	2564	2611	2651	2698	2758	2991

luca 8D42D



42" Round bench
Freestanding
Polished aluminum or powder coat legs
Upholstered

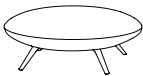
SCS Indoor Advantage™ Gold and LEVEL® 2 certified. See terms and conditions for instructions for additional environmental information.

Seat Height	Arm Height	W	D	H	Fabric	Leather	Weight	Cubes/Qty
16½"	-	42"	42"	16½"	3.5 yds.	57.0'	90 lbs.	25.72'/1
419 mm	-	1067 mm	1067 mm	419 mm	3.2 m	5.3 sqm	40.8 kg	.72 cu.

COM	COL	1	2	3	4	5	6	7	8	9	10	11
2359	2429	2702	2764	2795	2857	2919	2943	2997	3044	3098	3168	3441

sku	frame finish
<div></div>	<div>6polished aluminum standard, OR</div> <div>specify powder coat, upcharge \$150</div> <div>3matte black powder coat</div> <div>Wsatin white powder coat</div>

luca 8D48D



48" Round bench
Freestanding
Polished aluminum or powder coat legs
Upholstered

SCS Indoor Advantage™ Gold and LEVEL® 2 certified. See terms and conditions for additional environmental information.

Seat Height	Arm Height	W	D	H	Fabric	Leather	Weight	Cubes/Qty
16½"	-	48"	48"	16½"	5.75 yds.	95.0'	109 lbs.	32.86'/1
419 mm	-	1219 mm	1219mm	419 mm	5.3 m	8.2 sqm	49.4 kg	.93 cu.

COM	COL	1	2	3	4	5	6	7	8	9	10	11
2656	2771	3219	3321	3372	3474	3576	3615	3704	3781	3870	3985	4433

luca 8D60D



60" Round bench
Freestanding
Polished aluminum powder coat legs
Upholstered

SCS Indoor Advantage™ Gold and LEVEL® 2 certified. See terms and conditions for additional environmental information.

Seat Height	Arm Height	W	D	H	Fabric	Leather	Weight	Cubes/Qty
16 ½"	-	60"	60"	16½"	6.3 yds.	103.0'	148 lbs.	49.78'/1
419 mm	-	1524 mm	1524 mm	419 mm	5.8 m	9.6 sqm	67.1 kg	1.40 cu.

COM	COL	1	2	3	4	5	6	7	8	9	10	11
3245	3371	3861	3973	4029	4141	4253	4295	4393	4477	4575	4701	5191

sku

frame finish

6

polished aluminum standard, OR

specify powder coat, upcharge \$150

3

matte black powder coat

W

satin white powder coat

luca 8D01N



Module bench
Polished aluminum or powder coat legs
Upholstered

Ganging brackets are sold separately and will ship with the product. See Luca accessories page to order brackets.

SCS Indoor Advantage™ Gold and LEVEL® 2 certified. See terms and conditions for additional environmental information.

Seat Height	Arm Height	W	D	H	Fabric	Leather	Weight	Cubes/Qty
16½"	-	45¼"	28¾"	16½"	3.5 yds.	57.0'	78 lbs.	25.67'/1
419 mm	-	1149 mm	730 mm	419 mm	3.2 m	5.3 sqm	35.4 kg	.73 cu.

COM	COL	1	2	3	4	5	6	7	8	9	10	11
1918	1988	2261	2323	2354	2416	2478	2502	2556	2603	2657	2727	3000

luca 8D05N



Two-seat module bench
Polished aluminum or powder coat legs
Upholstered

Ganging brackets are sold separately and will ship with the product. See Luca accessories page to order brackets.

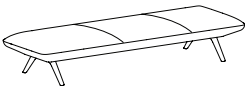
SCS Indoor Advantage™ Gold and LEVEL® 2 certified. See terms and conditions for additional environmental information.

Seat Height	Arm Height	W	D	H	Fabric	Leather	Weight	Cubes/Qty
16½"	-	58½"	28¾"	16½"	5 yds.	81.0'	91 lbs.	25.67'/1
419 mm	-	1486 mm	730 mm	419 mm	4.6 m	7.5 sqm	41.3 kg	.73 cu.

COM	COL	1	2	3	4	5	6	7	8	9	10	11
2359	2459	2848	2937	2982	3071	3159	3193	3271	3337	3415	3515	3904

sku	frame finish
	6 polished aluminum standard, OR specify powder coat, upcharge \$150 3 matte black powder coat W satin white powder coat

luca 8D07N



Three-seat module bench
Polished aluminum or powder coat legs
Upholstered

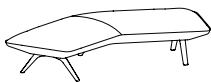
Ganging brackets are sold separately and will ship with the product. See Luca accessories page to order brackets.

SCS Indoor Advantage™ Gold and LEVEL® 2 certified. See terms and conditions for additional environmental information.

Seat Height	Arm Height	W	D	H	Fabric	Leather	Weight	Cubes/Qty
16½"	-	87¼"	28¾"	16½"	7.25 yds.	118.0'	121 lbs	37.6'/1
419 mm	-	2216 mm	730 mm	419 mm	6.6 m	11.0 sqm	54.9 kg	1.10 cu.

COM	COL	1	2	3	4	5	6	7	8	9	10	11
2801	2946	3510	3639	3704	3833	3961	4010	4123	4219	4332	4477	5041

luca 8D02N



45° Modular bench
Polished aluminum or powder coat legs
Upholstered

Ganging brackets are sold separately and will ship with the product. See Luca accessories page to order brackets.

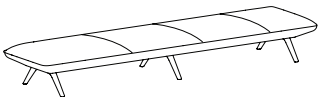
SCS Indoor Advantage™ Gold and LEVEL® 2 certified. See terms and conditions for additional environmental information.

Seat Height	Arm Height	W	D	H	Fabric	Leather	Weight	Cubes/Qty
16½"	-	80½"	40¼"	16½"	4.75 yds.	78.0'	119 lbs.	45.45'/1
419 mm	-	2045 mm	1022 mm	419 mm	4.3 m	7.2 sqm	54.0 kg	1.30 cu.

COM	COL	1	2	3	4	5	6	7	8	9	10	11
2801	2896	3266	3350	3393	3477	3561	3593	3667	3730	3804	3899	4269

sku	frame finish
	6 polished aluminum standard, OR specify powder coat, upcharge \$150 3 matte black powder coat W satin white powder coat

luca 8D09N



Four-seat module bench
Polished aluminum or powder coat legs
Upholstered

Ganging brackets are sold separately and will ship with product. See Luca accessories page to order brackets

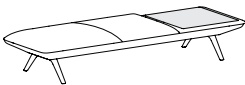
SCS Indoor Advantage™ Gold and LEVEL® 2 certified. See terms and conditions for additional environmental information.

Seat Height	Arm Height	W	D	H	Fabric	Leather	Weight	Cubes/Qty
16½"	-	117"	28¾"	16½"	9.5 yds.	154.0'	159 lbs.	50.0'/1
419 mm	-	2972 mm	730 mm	419 mm	8.7 m	14.3 sqm	72.1 kg	1.40 cu.

COM	COL	1	2	3	4	5	6	7	8	9	10	11
3539	3729	4468	4637	4722	4891	5059	5123	5271	5397	5545	5735	6474

sku	frame finish
<div></div>	<div><div>6</div>polished aluminum standard, OR</div> <div>specify powder coat, upcharge \$200</div> <div><div>3</div>matte black powder coat</div> <div><div>W</div>satin white powder coat</div>

luca 8D06N



Two-seat bench with end table
Polished aluminum or powder coat legs
Upholstered

End table available in all oak and walnut finishes. When specifying light finish the natural characteristics of the wood will be visible and color will vary.

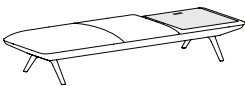
Ganging brackets are sold separately and will ship with the product. See Luca accessories page to order brackets.

SCS Indoor Advantage™ Gold and LEVEL® 2 certified. See terms and conditions for additional finish and environmental information.

Seat Height	Arm Height	W	D	H	Fabric	Leather	Weight	Cubes/Qty
16½"	-	86¼"	28¾"	16½"	6.75 yds.	110.0'	140 lbs.	37.6'/1
419 mm	-	2191 mm	730 mm	419 mm	6.2 m	10.2 sqm	63.5 kg	1.10 cu.

COM	COL	1	2	3	4	5	6	7	8	9	10	11
3390	3525	4050	4170	4230	4350	4470	4515	4620	4710	4815	4950	5475

luca 8P06N



Power
Two-seat bench with end table
Polished aluminum or powder coat legs
Upholstered

End table available in all oak and walnut finishes. When specifying light finish the natural characteristics of the wood will be visible and color will vary.

Ganging brackets are sold separately and will ship with the product. See Luca accessories page to order brackets.

Power: Surface mount power provides (2) 15 amp receptacles, (1) 2 amp USB-A port, 10 watt and (1) 2 amp USB-C port, 20 watt.

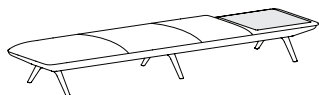
SCS Indoor Advantage™ Gold and LEVEL® 2 certified. See terms and conditions for additional finish and environmental information.

Seat Height	Arm Height	W	D	H	Fabric	Leather	Weight	Cubes/Qty
16½"	-	86¼"	28¾"	16½"	6.75 yds.	110.0'	143 lbs.	37.6'/1
419 mm	-	2191 mm	730 mm	419 mm	6.2 m	10.2 sqm	64.9 kg	1.10 cu.

COM	COL	1	2	3	4	5	6	7	8	9	10	11
4201	4336	4861	4981	5041	5161	5281	5326	5431	5521	5626	5761	6286

sku	frame finish	run-off top species	wood top finish
<div></div>	<div>6 polished aluminum standard, OR specify powder coat, upcharge \$150 3 matte black powder coat W satin white powder coat</div>	<div>C oak 9 walnut</div>	<div>see seating finishes</div>

luca 8D08N



Three-seat bench with end table
Polished aluminum or powder coat legs
Upholstered

End table available in all oak and walnut finishes. When specifying light finish the natural characteristics of the wood will be visible and color will vary.

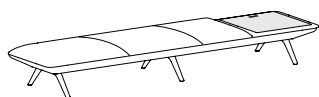
Ganging brackets are sold separately and will ship with the product. See Luca accessories page to order brackets.

SCS Indoor Advantage™ Gold and LEVEL® 2 certified. See terms and conditions for additional finish and environmental information.

Seat Height	Arm Height	W	D	H	Fabric	Leather	Weight	Cubes/Qty
16½"	-	115¼"	28¾"	16½"	8.5 yds.	140.0'	178 lbs.	50.0'/1
419 mm	-	2921 mm	730 mm	419 mm	7.8 m	13.0 sqm	80.7 kg	1.40 cu.

COM	COL	1	2	3	4	5	6	7	8	9	10	11
3981	4151	4813	4964	5039	5190	5341	5398	5530	5644	5776	5946	6607

luca 8P08N



Power
Three-seat bench with end table
Polished aluminum or powder coat legs
Upholstered

End table available in all oak and walnut finishes. When specifying light finish the natural characteristics of the wood will be visible and color will vary.

Ganging brackets are sold separately and will ship with the product. See Luca accessories page to order brackets. .

Power: Surface mount power provides (2) 15 amp receptables, (1) 2 amp USB-A port, 10 watt and (1) 2 amp USB-C port, 20 watt.

SCS Indoor Advantage™ Gold and LEVEL® 2 certified. See terms and conditions for additional finish and environmental information.

Seat Height	Arm Height	W	D	H	Fabric	Leather	Weight	Cubes/Qty
16½"	-	115¼"	28¾"	16½"	8.5 yds.	140.0'	181 lbs.	50.0'/1
419 mm	-	2921 mm	730 mm	419 mm	7.8 m	13.0 sqm	82.1 kg	1.40 cu.

COM	COL	1	2	3	4	5	6	7	8	9	10	11
4791	4961	5623	5774	5849	6000	6151	6208	6340	6454	6586	6756	7417

sku	frame finish	run-off top species	wood top finish
	6 polished aluminum standard, OR 3 specify powder coat, upcharge \$200 W matte black powder coat W satin white powder coat	C oak 9 walnut	see seating finishes

Luca Seating System Specification Guide

Standard Features

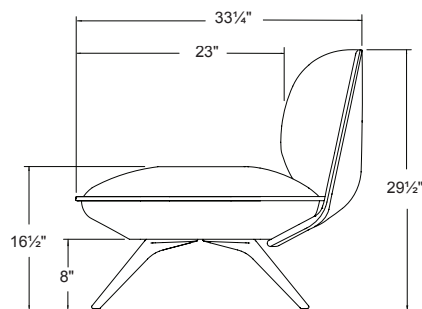


Luca is a modular seating system comprised of 41 unique modules which can be used as freestanding or interchangeably to create an unlimited number of configurations. Options include freestanding benches, two-seat and three-seat modules, corner modules and seating and bench modules with end tables. End table tops are available in oak or walnut and are offered with and without power. Legs are available in one of three finishes: polished aluminum, matte black powder coat and satin white powder coat.

Luca is fully upholstered with $\frac{5}{8}$ " diameter non-marring adjustable nylon glides. When ordering configurations, please provide the total COM yardage from the same dye lot in a continuous roll(s). All COM/COL fabrics must be preapproved by Bernhardt Design prior to application. SCS Indoor Advantage™ Gold and LEVEL® 2 certified. See terms and conditions for additional finish and environmental information. corporate office for specification assistance.

Configurations are connected by a ganging bracket. Ganging brackets are sold separately and will ship with product. See the Luca lounge-modular accessories page for ordering information.

Please visit Bernhardtdesign.com for a complete library of 2D, 3D and Revit models. You may also contact your local sales representative or the Bernhardt Design corporate office for specification assistance.



Side View of Armless Sofa


$\frac{5}{8}$ " Non-marring Adjustable Nylon Glides

Leg Options

Polished Aluminum - 6



Matte Black Powder Coat- 3



Satin White Powder Coat- W




Table Options



Veneer Selection

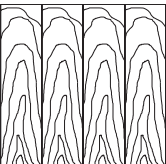
C Oak

Order Code - C
Rift Cut



9 Walnut

Order Code - 9
Flat Cut



A three-character sku identifies each wood veneer option as well as standard finishes. Base and top finishes are specified separately. When selecting light finishes such as 836, 837, 840, or 870, the color and characteristic variances of the wood veneer are apparent, and exact color matches are not possible.

C Oak

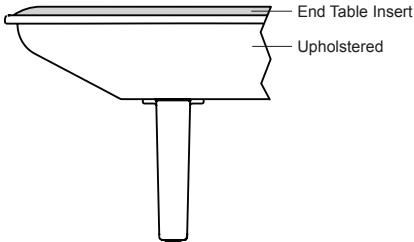
Standard Finish		
871	860	870
837	836	861
865	805	866
872	839	845

9 Walnut

Standard Finish		
872	861	
860	823	
839	866	
870		

Standard Finish		
M73	M71	M75
M74	M76	M77

Edge Profile

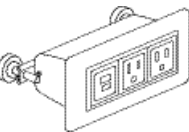


Surface Mount Power Modules

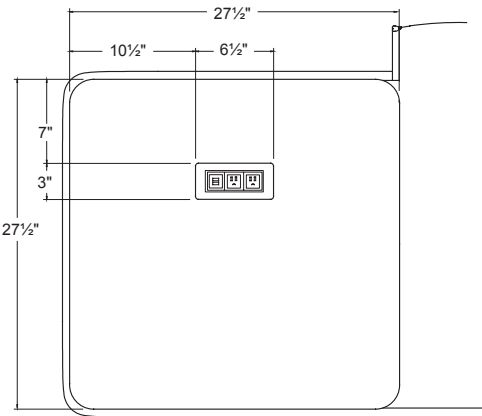
Luca offers a proprietary surface mount power solution which is installed flush to the worksurface and provides (2) 15 amp receptacles and (1) 2 amp USB-A port and (1) 2 amp USB-C port. The unit has a 10' infed with a grounded plug. Power module finish is determined by leg finish selection.



Power Module
Black Finish



- (2) 120 v 60 Hz. 15 amp receptacles
- (1) 2 amp USB-A port, 10 watt
- (1) 2 amp USB-C port, 20 watt
- 6½" w x 3" d x 2¾" h

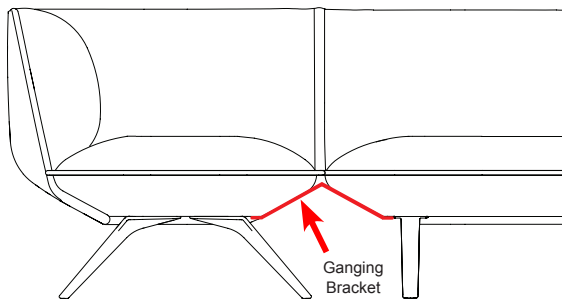


Connecting Modules



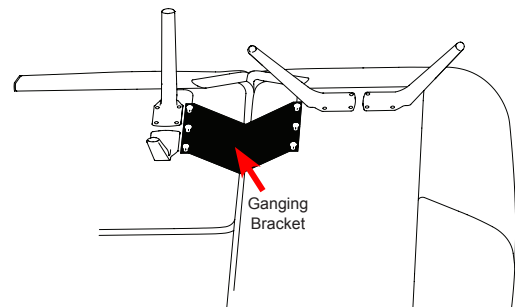
Luca modules connect by attaching a ganging bracket to the underside of the furniture. Order one ganging bracket per point of connection of modular units. Ganging brackets are sold separately and will ship with product.

To connect the modules together insert the three fasteners into the inserts at the location each module is desired to be connected. Push modules together in desired location.



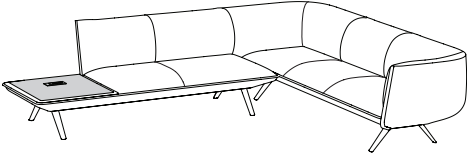
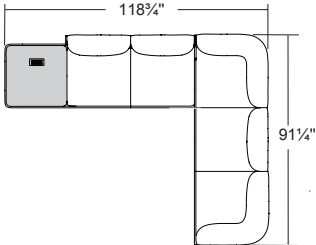
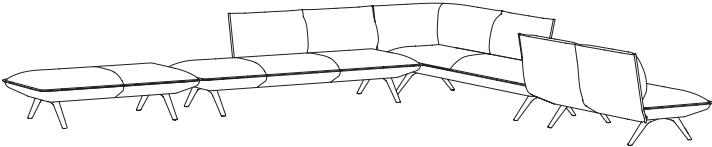
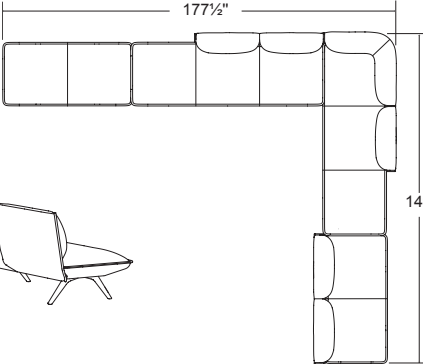
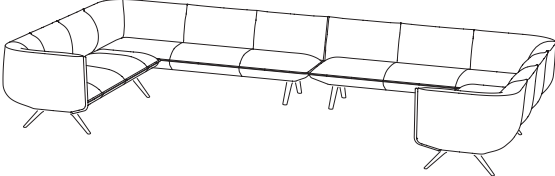
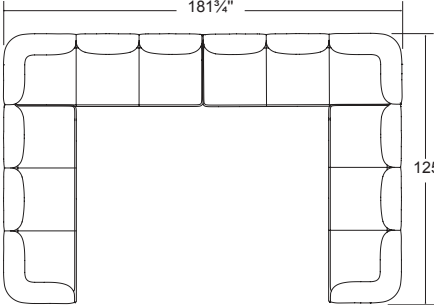
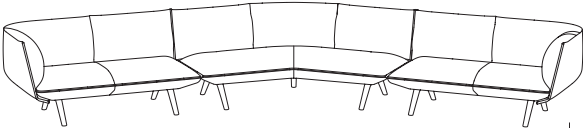
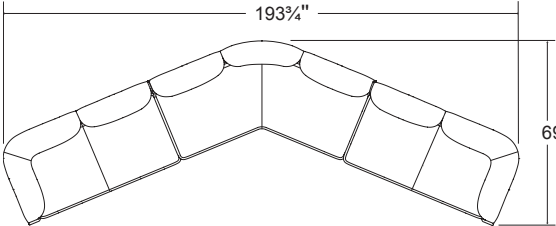
Ganging bracket is concealed behind flange and is not visible when looking at the sofa.

Leave 1/4" between head of fastener and upholstery. Fit bracket over heads of fasteners and slide bracket to lock fasteners into keyhole slots cut into fastener. Tighten fasteners against bracket.

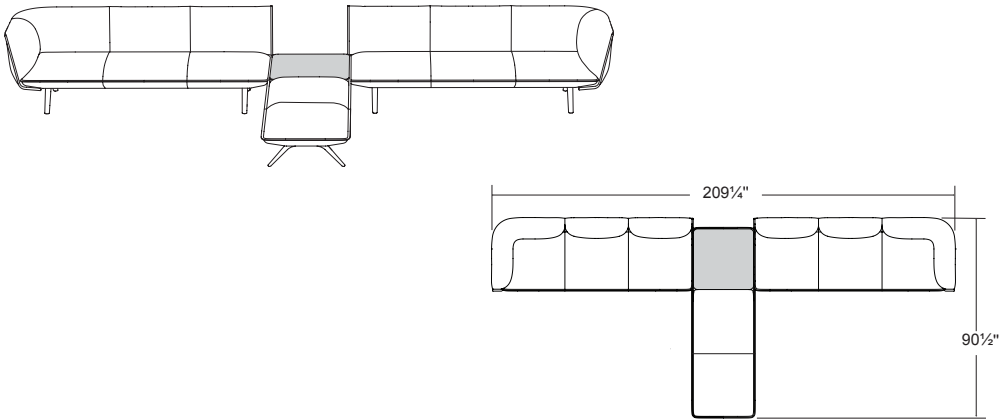
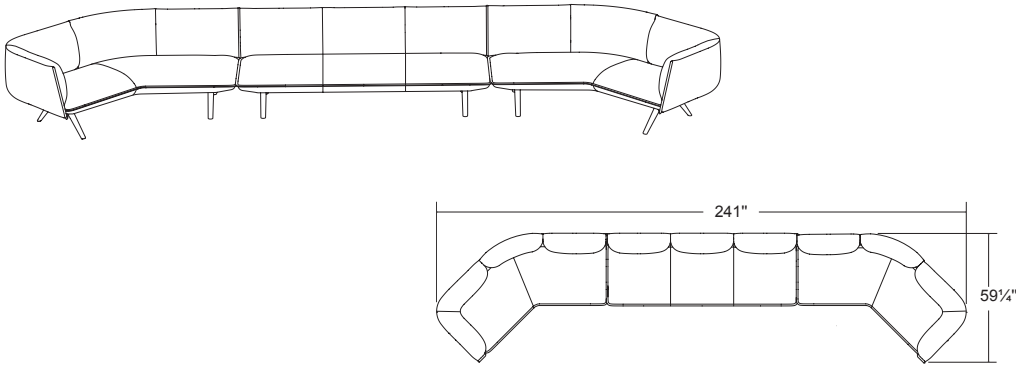
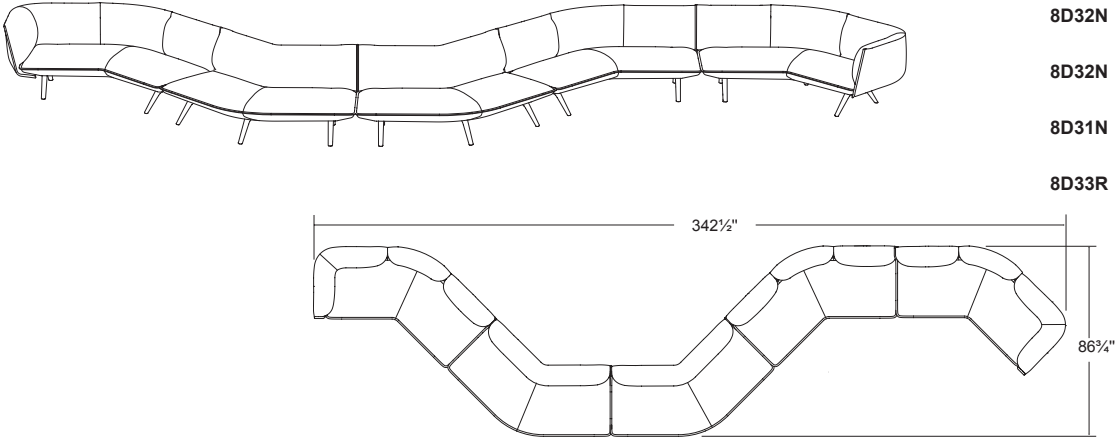


Under side view of the ganging bracket placement

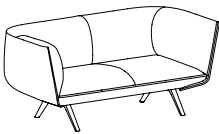
Luca Seating System Sample Configurations

Sku		Description
1	 	<p>8P16R Two-seat. Right Arm Facing Armless Module with End Table. Power</p> <p>8D27N Three-Seat Module</p>
2	 	<p>8D05N Two-seat Bench (Refer to Seating - Benches)</p> <p>8D47R Three-seat. Right Arm Facing Armless Open Module</p> <p>8D57L Three-seat. Left Arm Facing Open Module</p> <p>8D15N Two-seat. Armless Module</p>
3	 	<p>8D37L Three-seat. Left Arm Facing Module</p> <p>8D37L Three-seat. Left Arm Facing Module</p> <p>8D37R Three-seat. Right Arm Facing Module</p> <p>8D37R Three-seat. Right Arm Facing Module</p>
4	 	<p>8D35L Two-seat. Left Arm Facing Module</p> <p>8D31N Inside 45° Corner Module. Armless</p> <p>8D35R Two-seat. Right Arm Facing Module</p>

Luca Seating System Sample Configurations

	Sku	Description
5	8D37L	Three-seat. Left Arm Facing Module
	8D06N	Two-seat Bench with End Table (Refer to Seating - Benches)
	8D37R	Three-seat. Right Arm Facing Module
		
6	8D33L	Inside 45° Corner Module. Left Arm Facing
	8D17N	Three-seat Armless Module
	8D33R	Inside 45° Corner Module. Right Arm Facing
		
7	8D33L	Inside 45° Corner Module Left Arm Facing
	8D32N	Outside 45° Corner Module. Armless
	8D32N	Outside 45° Corner Module. Armless
	8D31N	Inside 45° Corner Module. Armless
	8D33R	Inside 45° Corner Module. Right Arm Facing
		

luca 8D25N



Loveseat
Polished aluminum or powder coat legs
Upholstered

When using a combination of fabrics or leathers, specify the application by designating the appropriate letter, shown below, on the purchase order. Yardage shown must be used.

See terms and conditions for contrasting upholstery upcharges.

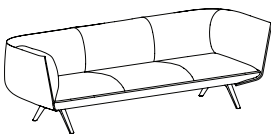
- A) One fabric or leather for seat
yardage: 4.5 yds. leather: 73.0 sq. ft.
- B) One fabric or leather for inside back, outside back, outer shell and inside arms
yardage: 7.5 yds. leather: 122.0 sq. ft.

SCS Indoor Advantage™ Gold and LEVEL® 2 certified. See terms and conditions for instructions for additional environmental information.

Seat Height	Arm Height	W	D	H	Fabric	Leather	Weight	Cubes/Qty
16½"	29 ½"	66½"	33 ¼"	29½"	12.0 yds.	195.0'	165 lbs.	52.25'/1
419 mm	749 mm	1689 mm	845 mm	749 mm	11 m	18.1 sqm	74.9 kg	1.50 cu.

COM	COL	1	2	3	4	5	6	7	8	9	10	11
5158	5398	6332	6545	6652	6865	7078	7158	7345	7505	7692	7932	8865

luca 8D27N



Sofa
Polished aluminum or powder coat legs
Upholstered

When using a combination of fabrics or leathers, specify the application by designating the appropriate letter, shown below, on the purchase order. Yardage shown must be used.

See terms and conditions for contrasting upholstery upcharges.

- A) One fabric or leather for seat
yardage: 6.75 yds. leather: 110.0 sq. ft.
- B) One fabric or leather for inside back, outside back, outer shell and inside arms.
yardage: 10.0 yds. leather: 165.0 sq. ft.

SCS Indoor Advantage™ Gold and LEVEL® 2 certified. See terms and conditions for additional environmental information.

Seat Height	Arm Height	W	D	H	Fabric	Leather	Weight	Cubes/Qty
16½"	29½"	95½"	33¼"	29½"	16.75 yds.	275.0'	216 lbs.	71.85'/1
419 mm	749 mm	2432 mm	845 mm	749 mm	15.32 m	25.5 sqm	98.2 kg	2.03 cu.

COM	COL	1	2	3	4	5	6	7	8	9	10	11
6338	6673	7976	8274	8423	8721	9018	9130	9391	9614	9875	10210	11512

sku

frame finish

6

polished aluminum standard, OR

specify powder coat, upcharge \$150

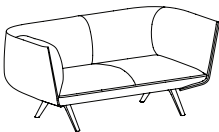
3

matte black powder coat

W

satin white powder coat

luca 8D25N



Two-seat module
Use for making 90° corner configurations
Polished aluminum or powder coat legs
Upholstered

Ganging brackets are sold separately and will ship with the product. See Luca accessories page to order brackets.

When using a combination of fabrics or leathers, specify the application by designating the appropriate letter, shown below, on the purchase order. Yardage shown must be used.

See terms and conditions for contrasting upholstery upcharges.

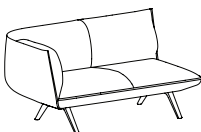
- A) One fabric or leather for seat
yardage: 4.5 yds. leather: 73.0 sq. ft.
- B) One fabric or leather for inside back, outside back, outer shell and inside arms
yardage: 9.0 yds. leather: 146.0 sq. ft.

SCS Indoor Advantage™ Gold and LEVEL® 2 certified. See terms and conditions for additional environmental information.

Seat Height	Arm Height	W	D	H	Fabric	Leather	Weight	Cubes/Qty
16½"	29 ½"	66½"	33 ¼"	29½"	12.0 yds.	195.0'	165 lbs.	52.25/1
419 mm	749 mm	1689 mm	845 mm	749 mm	11 m	18.1 sqm	74.9 kg	1.50 cu.

COM	COL	1	2	3	4	5	6	7	8	9	10	11
5158	5398	6332	6545	6652	6865	7078	7158	7345	7505	7692	7932	8865

luca 8D35L



Two-seat module
Left arm facing
Polished aluminum or powder coat legs
Upholstered

Ganging brackets are sold separately and will ship with the product. See Luca accessories page to order brackets.

When using a combination of fabrics or leathers, specify the application by designating the appropriate letter, shown below, on the purchase order. Yardage shown must be used.

See terms and conditions for contrasting upholstery upcharges.

- A) One fabric or leather for seat
yardage: 5.0 yds. leather: 81.0 sq. ft.
- B) One fabric or leather for inside back, outside back, outer shell and inside arm
yardage: 7.0 yds. leather: 114.0 sq. ft.

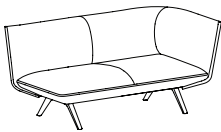
SCS Indoor Advantage™ Gold and LEVEL® 2 certified. See terms and conditions for additional environmental information.

Seat Height	Arm Height	W	D	H	Fabric	Leather	Weight	Cubes/Qty
16½"	29½"	62¾"	33¼"	29½"	11.0 yds.	180.0'	151 lbs.	52.25/1
419 mm	749 mm	1594 mm	845 mm	749 mm	10.1 m	16.7 sqm	68.5 kg	1.50 cu.

COM	COL	1	2	3	4	5	6	7	8	9	10	11
4570	4790	5646	5842	5939	6135	6330	6404	6575	6722	6893	7113	7968

sku	frame finish
	6 polished aluminum standard, OR specify powder coat, upcharge \$200 3 matte black powder coat W satin white powder coat

luca 8D35R



Two-seat module
Right arm facing
Polished aluminum or powder coat legs
Upholstered

Ganging brackets are sold separately and will ship with the product. See Luca accessories page to order brackets.

When using a combination of fabrics or leathers, specify the application by designating the appropriate letter, shown below, on the purchase order. Yardage shown must be used.

See terms and conditions for contrasting upholstery upcharges.

A) One fabric or leather for seat
yardage: 5.0 yds. leather: 81.0 sq. ft.

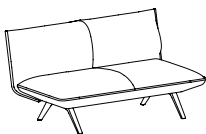
B) One fabric or leather for inside back, outside back, outer shell and inside arm
yardage: 7.0 yds. leather: 114.0 sq. ft.

SCS Indoor Advantage™ Gold and LEVEL® 2 certified. See terms and conditions for additional environmental information.

Seat Height	Arm Height	W	D	H	Fabric	Leather	Weight	Cubes/Qty
16½"	29½"	62¾"	33¼"	29½"	11.0 yds.	180.0'	151 lbs.	52.25/1
419 mm	749 mm	1594 mm	845 mm	749 mm	10.1 m	16.7 sqm	68.5 kg	1.50 cu.

COM	COL	1	2	3	4	5	6	7	8	9	10	11
4570	4790	5646	5842	5939	6135	6330	6404	6575	6722	6893	7113	7968

luca 8D15N



Two-seat armless module
Polished aluminum or powder coat legs
Upholstered

Ganging brackets are sold separately and will ship with the product. See Luca accessories page to order brackets.

When using a combination of fabrics or leathers, specify the application by designating the appropriate letter, shown below, on the purchase order. Yardage shown must be used.

See terms and conditions for contrasting upholstery upcharges.

A) One fabric or leather for seat
yardage: 4.5 yds. leather: 73.0 sq. ft.

B) One fabric or leather for inside back and outside back
yardage: 4.5 yds. leather: 73.0 sq. ft.

SCS Indoor Advantage™ Gold and LEVEL® 2 certified. See terms and conditions for additional environmental information.

Seat Height	Arm Height	W	D	H	Fabric	Leather	Weight	Cubes/Qty
16½"	-	58½"	33¼"	29½"	9.5 yds.	160.0'	128 lbs.	52.25/1
419 mm	-	1486 mm	845 mm	749 mm	8.7 m	14.7 sqm	58.1 kg	1.50 cu.

COM	COL	1	2	3	4	5	6	7	8	9	10	11
3833	4023	4762	4931	5016	5185	5353	5417	5565	5691	5839	6029	6768

sku

frame finish

6

polished aluminum standard, OR

specify powder coat, upcharge \$200

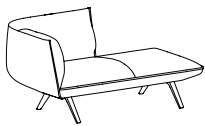
3

matte black powder coat

W

satin white powder coat

luca 8D55L



Two-seat open module
Left arm facing
Polished aluminum or powder coat legs
Upholstered

Ganging brackets are sold separately and will ship with the product. See Luca accessories page to order brackets.

When using a combination of fabrics or leathers, specify the application by designating the appropriate letter, shown below, on the purchase order. Yardage shown must be used.

See terms and conditions for contrasting upholstery upcharges.

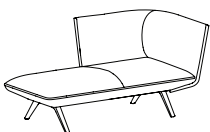
- A) One fabric or leather for seat
yardage: 5.0 yds. leather: 81.0 sq. ft.
- B) One fabric or leather for insided back, outside back, outer shell and inside arm
yardage: 5.25 yds. leather: 85.0 sq. ft.

SCS Indoor Advantage™ Gold and LEVEL® 2 certified. See terms and conditions for additional environmental information.

Seat Height	Arm Height	W	D	H	Fabric	Leather	Weight	Cubes/Qty
16½"	29½"	62¾"	33¼"	29½"	9.0 yds.	150.0'	135 lbs.	52.25'/1
419 mm	749 mm	1594 mm	845 mm	749 mm	8.2 m	13.9 sqm	61.2 kg	1.50 cu.

COM	COL	1	2	3	4	5	6	7	8	9	10	11
4127	4307	5007	5167	5247	5407	5567	5627	5767	5887	6027	6207	6907

luca 8D55R



Two-seat open module
Right arm facing
Polished aluminum or powder coat legs
Upholstered

Ganging brackets are sold separately and will ship with the product. See Luca accessories page to order brackets.

When using a combination of fabrics or leathers, specify the application by designating the appropriate letter, shown below, on the purchase order. Yardage shown must be used.

See terms and conditions for contrasting upholstery upcharges.

- A) One fabric or leather for seat
yardage: 5.0 yds. leather: 81.0 sq. ft.
- B) One fabric or leather for inside back, outside back, outer shell and inside arm
yardage: 5.25 yds. leather: 85.0 sq. ft.

SCS Indoor Advantage™ Gold and LEVEL® 2 certified. See terms and conditions for additional environmental information.

Seat Height	Arm Height	W	D	H	Fabric	Leather	Weight	Cubes/Qty
16½"	29½"	62¾"	33¼"	29½"	9.0 yds.	150.0'	135 lbs.	52.25'/1
419 mm	749 mm	1594 mm	845 mm	749 mm	8.2 m	13.9 sqm	61.2 kg	1.50 cu.

COM	COL	1	2	3	4	5	6	7	8	9	10	11
4127	4307	5007	5167	5247	5407	5567	5627	5767	5887	6027	6207	6907

sku	frame finish
	6 polished aluminum standard, OR specify powder coat, upcharge \$200 3 matte black powder coat W satin white powder coat

luca 8D45L



Two-seat armless open module
Left side facing
Polished aluminum or powder coat legs
Upholstered

Ganging brackets are sold separately and will ship with the product. See Luca accessories page to order brackets.

When using a combination of fabrics or leathers, specify the application by designating the appropriate letter, shown below, on the purchase order. Yardage shown must be used.

See terms and conditions for contrasting upholstery upcharges.


- A) One fabric or leather for seat
yardage: 5.25 yds. leather: 85.0 sq. ft.
- B) One fabric or leather for inside back and outside back
yardage: 3.0 yds. leather: 50.0 sq. ft.

SCS Indoor Advantage™ Gold and LEVEL® 2 certified. See terms and conditions for additional environmental information.

Seat Height	Arm Height	W	D	H	Fabric	Leather	Weight	Cubes/Qty
16½"	-	58½"	33¼"	29½"	7.5 yds.	125.0'	112 lbs.	52.25'/1
419 mm	-	1486 mm	845 mm	749 mm	6.9 m	11.6 sqm	50.9 kg	1.50 cu.

COM	COL	1	2	3	4	5	6	7	8	9	10	11
3390	3540	4124	4257	4324	4457	4590	4640	4757	4857	4974	5124	5707

luca 8D45R



Two-seat armless open module
Right side facing
Polished aluminum or powder coat legs
Upholstered

Ganging brackets are sold separately and will ship with the product. See Luca accessories page to order brackets.

When using a combination of fabrics or leathers, specify the application by designating the appropriate letter, shown below, on the purchase order. Yardage shown must be used.

See terms and conditions for contrasting upholstery upcharges.

- A) One fabric or leather for seat
yardage: 5.25 yds. leather: 85.0 sq. ft.
- B) One fabric or leather for inside back and outside back
yardage: 3.0 yds. leather: 50.0 sq. ft.

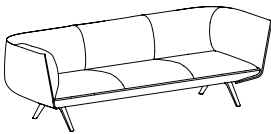
SCS Indoor Advantage™ Gold and LEVEL® 2 certified. See terms and conditions for additional environmental information.

Seat Height	Arm Height	W	D	H	Fabric	Leather	Weight	Cubes/Qty
16½"	-	58½"	33¼"	29½"	7.5 yds.	125.0'	112 lbs.	52.25'/1
419 mm	-	1486 mm	845 mm	749 mm	6.9 m	11.6 sqm	50.9 kg	1.50 cu.

COM	COL	1	2	3	4	5	6	7	8	9	10	11
3390	3540	4124	4257	4324	4457	4590	4640	4757	4857	4974	5124	5707

sku	frame finish
	6 polished aluminum standard, OR specify powder coat, upcharge \$200 3 matte black powder coat W satin white powder coat

luca 8D27N



Three-seat module
Use for making 90° corner configurations
Polished aluminum or powder coat legs
Upholstered

Ganging brackets are sold separately and will ship with the product. See Luca accessories page to order brackets.

When using a combination of fabrics or leathers, specify the application by designating the appropriate letter, shown below, on the purchase order. Yardage shown must be used.

See terms and conditions for contrasting upholstery upcharges.

A) One fabric or leather for seat
yardage: 6.75 yds. leather: 110.0 sq. ft.

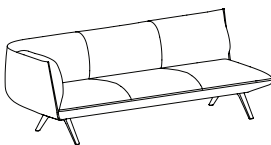
B) One fabric or leather for inside back, outside back, outer shell and inside arms
yardage: 11.25 yds. leather: 183.0 sq. ft.

SCS Indoor Advantage™ Gold and LEVEL® 2 certified. See terms and conditions for additional environmental information.

Seat Height	Arm Height	W	D	H	Fabric	Leather	Weight	Cubes/Qty
16½"	29½"	95¾"	33¼"	29½"	16.75 yds.	275.0'	216 lbs.	71.85'/1
419 mm	749 mm	2432 mm	845 mm	749 mm	15.32 m	25.5 sqm	98.2 kg	2.03 cu.

COM	COL	1	2	3	4	5	6	7	8	9	10	11
6338	6673	7976	8274	8423	8721	9018	9130	9391	9614	9875	10210	11512

luca 8D37L



Three-seat module
Left arm facing
Polished aluminum or powder coat legs
Upholstered

Ganging brackets are sold separately and will ship with the product. See Luca accessories page to order brackets. ts.

When using a combination of fabrics or leathers, specify the application by designating the appropriate letter, shown below, on the purchase order. Yardage shown must be used.

See terms and conditions for contrasting upholstery upcharges.

A) One fabric or leather for seat
yardage: 7.0 yds. leather: 114.0 sq. ft.

B) One fabric or leather for inside back, outside back, outer shell and inside arm
yardage: 9.5 yds. leather: 154.0 sq. ft.

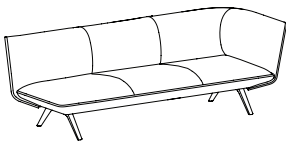
SCS Indoor Advantage™ Gold and LEVEL® 2 certified. See terms and conditions for additional environmental information.

Seat Height	Arm Height	W	D	H	Fabric	Leather	Weight	Cubes/Qty
16½"	29½"	91¼"	33¼"	29½"	13.25 yds.	215.0'	202 lbs.	71.85'/1
419 mm	749 mm	2318 mm	845 mm	749 mm	12.1 m	20.0 sqm	91.6 kg	2.03 cu.

COM	COL	1	2	3	4	5	6	7	8	9	10	11
5748	6013	7044	7280	7397	7633	7868	7957	8163	8340	8546	8811	9841

sku	frame finish
	6 polished aluminum standard, OR specify powder coat, upcharge \$200 3 matte black powder coat W satin white powder coat

luca 8D37R



Three-seat module
Right arm facing
Polished aluminum or powder coat legs
Upholstered

Ganging brackets are sold separately and will ship with the product. See Luca accessories page to order brackets.

When using a combination of fabrics or leathers, specify the application by designating the appropriate letter, shown below, on the purchase order. Yardage shown must be used.

See terms and conditions for contrasting upholstery upcharges.

A) One fabric or leather for seat
yardage: 7.0 yds. leather: 114.0 sq. ft.

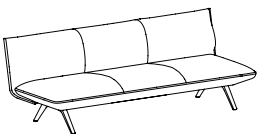
B) One fabric or leather for inside back, outside back, outer shell and inside arms
yardage: 9.5 yds. leather: 154.0 sq. ft.

SCS Indoor Advantage™ Gold and LEVEL® 1 certified. See terms and conditions for additional environmental information.

Seat Height	Arm Height	W	D	H	Fabric	Leather	Weight	Cubes/Qty
16½"	29½"	91¼"	33¼"	29½"	13.25 yds.	215.0'	202 lbs.	71.85/1
419 mm	749 mm	2318 mm	845 mm	749 mm	12.1 m	20.0 sqm	91.6 kg	2.03 cu.

COM	COL	1	2	3	4	5	6	7	8	9	10	11
5748	6013	7044	7280	7397	7633	7868	7957	8163	8340	8546	8811	9841

luca 8D17N



Three-seat module
Armless
Polished aluminum or powder coat legs
Upholstered

When using a combination of fabrics or leathers, specify the application by designating the appropriate letter, shown below, on the purchase order. Yardage shown must be used.

See terms and conditions for contrasting upholstery upcharges.

A) One fabric or leather for seat
yardage: 7.5 yds. leather: 122.0 sq. ft.

B) One fabric or leather for inside back and outside back
yardage: 7.5 yds. leather: 122.0 sq. ft.

SCS Indoor Advantage™ Gold and LEVEL® 1 certified. See terms and conditions for additional environmental information.

Seat Height	Arm Height	W	D	H	Fabric	Leather	Weight	Cubes/Qty
16½"	-	87¼"	33 ¼"	29 ½"	12.5 yds.	203.0'	181 lbs.	71.85/1
419 mm	-	2216 mm	845 mm	749 mm	11.3 m	18.9 sqm	82.1 kg	2.03 cu.

COM	COL	1	2	3	4	5	6	7	8	9	10	11
5012	5262	6235	6457	6568	6790	7012	7096	7290	7457	7651	7901	8874

sku

frame finish

6

polished aluminum standard, OR

specify powder coat, upcharge \$200

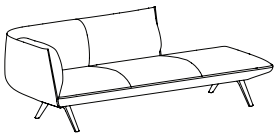
3

matte black powder coat

W

satin white powder coat

luca 8D57L



Three-seat open module
Left arm facing
Polished aluminum or powder coat legs
Upholstered

Ganging brackets are sold separately and will ship with the product. See Luca accessories page to order brackets.

When using a combination of fabrics or leathers, specify the application by designating the appropriate letter, shown below, on the purchase order. Yardage shown must be used.

See terms and conditions for contrasting upholstery upcharges.

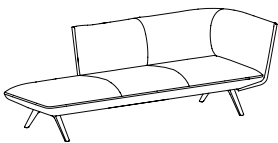
A) One fabric or leather for seat
yardage: 7.0 yds. leather: 114.0 sq. ft.
B) One fabric or leather for inside back, outside back, outer shell and inside arms
yardage: 7.5 yds. leather: 122.0 sq. ft.

SCS Indoor Advantage™ Gold and LEVEL® 2 certified. See terms and conditions for additional environmental information.

Seat Height	Arm Height	W	D	H	Fabric	Leather	Weight	Cubes/Qty
16½"	29½"	91¼"	33¼"	29½"	11.75 yds.	190.0'	190 lbs.	71.85'/1
419 mm	749 mm	2318 mm	845 mm	749 mm	10.7 m	17.7 sqm	86.2 kg	2.03 cu.

COM	COL	1	2	3	4	5	6	7	8	9	10	11
5307	5542	6456	6665	6770	6979	7187	7266	7449	7605	7788	8023	8937

luca 8D57R



Three-seat open module
Right arm facing
Polished aluminum or powder coat legs
Upholstered

Ganging brackets are sold separately and will ship with the product. See Luca accessories page to order brackets.

When using a combination of fabrics or leathers, specify the application by designating the appropriate letter, shown below, on the purchase order. Yardage shown must be used.

See terms and conditions for contrasting upholstery upcharges.

A) One fabric or leather for seat
yardage: 7.0 yds. leather: 114.0 sq. ft.
B) One fabric or leather for inside back, outside back, outer shell and inside arms
yardage: 7.5 yds. leather: 122.0 sq. ft.

SCS Indoor Advantage™ Gold and LEVEL® 2 certified. See terms and conditions for additional environmental information.

Seat Height	Arm Height	W	D	H	Fabric	Leather	Weight	Cubes/Qty
16½"	29½"	91¼"	33¼"	29½"	11.75 yds.	190.0'	190 lbs.	71.85'/1
419 mm	749 mm	2318 mm	845 mm	749 mm	10.7 m	17.7 sqm	86.2 kg	2.03 cu.

COM	COL	1	2	3	4	5	6	7	8	9	10	11
5307	5542	6456	6665	6770	6979	7187	7266	7449	7605	7788	8023	8937

sku

frame finish

6

polished aluminum standard, OR

specify powder coat, upcharge \$200

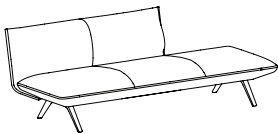
3

matte black powder coat

W

satin white powder coat

luca 8D47L



Three-seat armless open module
Left side facing
Polished aluminum or powder coat legs
Upholstered

Ganging brackets are sold separately and will ship with the product. See Luca accessories page to order brackets.

When using a combination of fabrics or leathers, specify the application by designating the appropriate letter, shown below, on the purchase order. Yardage shown must be used.

See terms and conditions for contrasting upholstery upcharges.

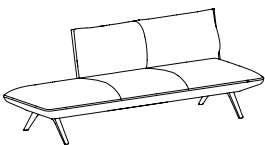
- A) One fabric or leather for seat
yardage: 7.5 yds. leather: 122.0 sq. ft.
- B) One fabric or leather for inside back and outside back
yardage: 5.25 yds. leather: 85.0 sq. ft.

SCS Indoor Advantage™ Gold and LEVEL® 1 certified. See terms and conditions for additional environmental information.

Seat Height	Arm Height	W	D	H	Fabric	Leather	Weight	Cubes/Qty
16½"	-	87¼"	33¼"	29½"	10.75 yds.	175.0'	165 lbs.	71.85/1
419 mm	-	2216 mm	845 mm	749 mm	9.8 m	16.3 sqm	74.8 kg	2.03 cu.

COM	COL	1	2	3	4	5	6	7	8	9	10	11
4570	4785	5622	5813	5908	6099	6290	6362	6529	6673	6840	7055	7891

luca 8D47R



Three-seat armless open module
Right side facing
Polished aluminum or powder coat legs
Upholstered

Ganging brackets are sold separately and will ship with the product. See Luca accessories page to order brackets.

When using a combination of fabrics or leathers, specify the application by designating the appropriate letter, shown below, on the purchase order. Yardage shown must be used.

See terms and conditions for contrasting upholstery upcharges.

- A) One fabric or leather for seat
yardage: 7.5 yds. leather: 122.0 sq. ft.
- B) One fabric or leather for inside back and outside back
yardage: 5.25 yds. leather: 85.0 sq. ft.

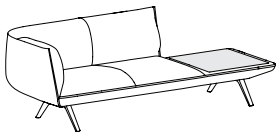
SCS Indoor Advantage™ Gold and LEVEL® 1 certified. See terms and conditions for additional environmental information.

Seat Height	Arm Height	W	D	H	Fabric	Leather	Weight	Cubes/Qty
16½"	-	87¼"	33¼"	29½"	10.75 yds.	175.0'	165 lbs.	71.85/1
419 mm	-	2216 mm	845 mm	749 mm	9.8 m	16.3 sqm	74.8 kg	2.03 cu.

COM	COL	1	2	3	4	5	6	7	8	9	10	11
4570	4785	5622	5813	5908	6099	6290	6362	6529	6673	6840	7055	7891

sku	frame finish
<div><div></div><div></div><div></div><div></div><div></div></div>	<div>6 polished aluminum standard, OR</div> <div>specify powder coat, upcharge \$200</div> <div>3 matte black powder coat</div> <div>W satin white powder coat</div>

luca 8D26L



Two-seat module with end table
Left arm facing
Polished aluminum or powder coat legs
Upholstered

End table available in all oak and walnut finishes. When specifying light finish the natural characteristics of the wood will be visible and color will vary.

Ganging brackets are sold separately and will ship with the product. See Luca accessories page to order brackets.

When using a combination of fabrics or leathers, specify the application by designating the appropriate letter, shown below, on the purchase order. Yardage shown must be used.

See terms and conditions for contrasting upholstery upcharges.

- A) One fabric or leather for seat
yardage: 6.5 yds. leather: 105.0 sq. ft.
- B) One fabric or leather for inside back, outside back, outer shell and inside arm
yardage: 5.0 yds. leather: 82.0 sq. ft.

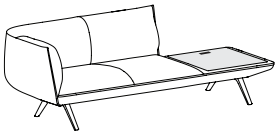
SCS Indoor Advantage™ Gold and LEVEL® 2 certified. See terms and conditions for additional finish and environmental information.

Seat Height	Arm Height	W	D	H	Fabric	Leather	Weight	Cubes/Qty
16½"	29½"	90¼"	33¼"	29½"	11.5 yds.	190.0'	209 lbs.	71.85'/1
419 mm	749 mm	2286 mm	845 mm	749 mm	10.5 m	17.7 sqm	94.8 kg	2.03 cu.

COM	COL	1	2	3	4	5	6	7	8	9	10	11
5895	6125	7020	7224	7327	7531	7735	7812	7991	8144	8323	8553	9448

sku	frame finish	wood top material	wood top finish
<div></div>	<div>6 polished aluminum standard, OR</div> <div>specify powder coat, upcharge \$200</div> <div>3 matte black powder coat</div> <div>W satin white powder coat</div>	<div>C oak</div> <div>9 walnut</div>	<div>see seating finishes</div>

luca 8P26L



Power
Two-seat module with end table
Left side facing
Polished aluminum or powder coat legs
Upholstered

End table available in all oak and walnut finishes. When specifying light finish the natural characteristics of the wood will be visible and color will vary.

Ganging brackets are sold separately and will ship with the product. See Luca accessories page to order brackets.

Power: Surface mount power provides (2) 15 amp receptables, (1) 2 amp USB-A port, 10 watt and (1) 2 amp USB-C port, 20 watt.

When using a combination of fabrics or leathers, specify the application by designating the appropriate letter, shown below, on the purchase order. Yardage shown must be used.

See terms and conditions for contrasting upholstery upcharges.

- A) One fabric or leather for seat
yardage: 6.5 yds. leather: 105.0 sq. ft.
B) One fabric or leather for inside back, outside back, outer shell and inside arms
yardage: 5.0 yds. leather: 82.0 sq. ft.

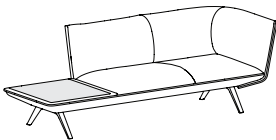
SCS Indoor Advantage™ Gold and LEVEL® 2 certified. See terms and conditions for additional finish and environmental information.

Seat Height	Arm Height	W	D	H	Fabric	Leather	Weight	Cubes/Qty
16½"	29½"	90¼"	33¼"	29½"	11.5 yds.	190.0'	212 lbs.	71.85'/1
419 mm	749 mm	2286 mm	845 mm	749 mm	10.5 m	17.7 sqm	96.2 kg	2.03 cu.

COM	COL	1	2	3	4	5	6	7	8	9	10	11
6706	6936	7831	8035	8138	8342	8546	8623	8802	8955	9134	9364	10259

sku	frame finish	wood top material	wood top finish
<div></div>	<div>6polished aluminum standard, OR specify powder coat, upcharge \$200 3matte black powder coat Wsatin white powder coat</div>	<div>Coak 9walnut</div>	<div>see seating finishes</div>

luca 8D26R



Two-seater module with end table
Right arm facing
Polished aluminum or powder coat legs
Upholstered

End table available in all oak and walnut finishes. When specifying light finish the natural characteristics of the wood will be visible and color will vary.

Ganging brackets are sold separately and will ship with the product. See Luca accessories page to order brackets.

When using a combination of fabrics or leathers, specify the application by designating the appropriate letter, shown below, on the purchase order. Yardage shown must be used.

See terms and conditions for contrasting upholstery upcharges.

- A) One fabric or leather for seat
yardage: 6.5 yds. leather: 105.0 sq. ft.
- B) One fabric or leather for inside back, outside back, outer shell and inside arm
yardage: 5.0 yds. leather: 82.0 sq. ft.

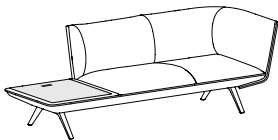
SCS Indoor Advantage™ Gold and LEVEL® 2 certified. See terms and conditions for additional finish and environmental information.

Seat Height	Arm Height	W	D	H	Fabric	Leather	Weight	Cubes/Qty
16½"	29½"	90¼"	33¼"	29½"	11.5 yds.	190.0'	209 lbs.	71.85'/1
419 mm	749 mm	2286 mm	845 mm	749 mm	10.5 m	17.7 sqm	94.8 kg	2.03 cu.

COM	COL	1	2	3	4	5	6	7	8	9	10	11
5895	6125	7020	7224	7327	7531	7735	7812	7991	8144	8323	8553	9448

sku	frame finish	wood top material	wood top finish
<div></div>	<div>6 polished aluminum standard, OR</div> <div>specify powder coat, upcharge \$200</div> <div>3 matte black powder coat</div> <div>W satin white powder coat</div>	<div>C oak</div> <div>9 walnut</div>	<div>see seating finishes</div>

luca 8P26R



Power
Two-seat module with end table
Right side facing
Polished aluminum or powder coat legs
Upholstered

End table available in all oak and walnut finishes. When specifying light finish the natural characteristics of the wood will be visible and color will vary.

Ganging brackets are sold separately and will ship with the product. See Luca accessories page to order brackets.

Power: Surface mount power provides (2) 15 amp receptacles, (1) 2 amp USB-A port, 10 watt and(1) 2 amp USB-C port, 20 watt.

When using a combination of fabrics or leathers, specify the application by designating the appropriate letter, shown below, on the purchase order. Yardage shown must be used.

See terms and conditions for contrasting upholstery upcharges.

- A) One fabric or leather for seat
yardage: 6.5 yds. leather: 105.0 sq. ft.
B) One fabric or leather for inside back, outside back, outer shell and inside arms
yardage: 5.0 yds. leather: 82.0 sq. ft.

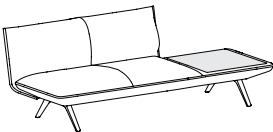
SCS Indoor Advantage™ Gold and LEVEL® 2 certified. See terms and conditions for additional finish and environmental information.

Seat Height	Arm Height	W	D	H	Fabric	Leather	Weight	Cubes/Qty
16½"	29½"	90¼"	33¼"	29½"	11.5 yds.	190.0'	212 lbs.	71.85'/1
419 mm	749 mm	2286 mm	845 mm	749 mm	10.5 m	17.7 sqm	96.2 kg	2.03 cu.

COM	COL	1	2	3	4	5	6	7	8	9	10	11
6706	6936	7831	8035	8138	8342	8546	8623	8802	8955	9134	9364	10259

sku	frame finish	wood top material	wood top finish
<div></div>	<div>6polished aluminum standard, OR specify powder coat, upcharge \$200 3matte black powder coat Wsatin white powder coat</div>	<div>C oak 9walnut</div>	<div>see seating finishes</div>

luca 8D16L



Two-seat armless module with end table
Left side facing
Polished aluminum or powder coat legs
Upholstered

End table available in all oak and walnut finishes. When specifying light finish the natural characteristics of the wood will be visible and color will vary.

Ganging brackets are sold separately and will ship with the product. See Luca accessories page to order brackets.

When using a combination of fabrics or leathers, specify the application by designating the appropriate letter, shown below, on the purchase order. Yardage shown must be used.

See terms and conditions for contrasting upholstery upcharges.

- A) One fabric or leather for seat
yardage: 6.5 yds. leather: 105.0 sq. ft.
- B) One fabric or leather for inside back and outside back
yardage: 3.0 yds. leather: 50.0 sq. ft.

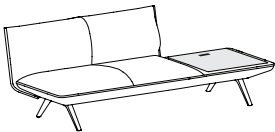
SCS Indoor Advantage™ Gold and LEVEL® 2 certified. See terms and conditions for additional finish and environmental information.

Seat Height	Arm Height	W	D	H	Fabric	Leather	Weight	Cubes/Qty
16½"	-	86¼"	33¼"	29 ½"	9.5 yds.	160.0'	195 lbs.	71.85'/1
419 mm	-	2191 mm	845 mm	749 mm	8.7 m	14.9 sqm	88.5 kg	2.03 cu.

COM	COL	1	2	3	4	5	6	7	8	9	10	11
5158	5348	6087	6256	6341	6510	6678	6742	6890	7016	7164	7354	8093

sku	frame finish	wood top material	wood top finish
<div></div>	<div>6 polished aluminum standard, OR</div> <div>specify powder coat, upcharge \$200</div> <div>3 matte black powder coat</div> <div>W satin white powder coat</div>	<div>C oak</div> <div>9 walnut</div>	<div>see seating finishes</div>

luca 8P16L



Power
Two-seat armless module with end table
Left side facing
Polished aluminum or powder coat legs
Upholstered

End table available in all oak and walnut finishes. When specifying light finish the natural characteristics of the wood will be visible and color will vary.

Ganging brackets are sold separately and will ship with the product. See Luca accessories page to order brackets.

Power: Surface mount power provides (2) 15 amp receptacles, (1) 2 amp USB-A port, 10 watt and (1) 2 amp USB-C port, 20 watt.

When using a combination of fabrics or leathers, specify the application by designating the appropriate letter, shown below, on the purchase order. Yardage shown must be used.

See terms and conditions for contrasting upholstery upcharges.

- A) One fabric or leather for seat
yardage: 6.5 yds. leather: 105.0 sq. ft.
B) One fabric or leather for inside back and outside back
yardage: 3.0 yds. leather: 50.0 sq. ft.

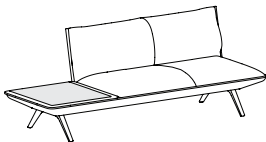
SCS Indoor Advantage™ Gold and LEVEL® 2 certified. See terms and conditions for additional finish and environmental information.

Seat Height	Arm Height	W	D	H	Fabric	Leather	Weight	Cubes/Qty
16½"	-	86¼"	33¼"	29½"	9.5 yds.	160.0'	198 lbs.	71.85'/1
419 mm	-	2191 mm	845 mm	749 mm	8.7 m	14.9 sqm	89.8 kg	2.03 cu.

COM	COL	1	2	3	4	5	6	7	8	9	10	11
5970	6160	6899	7068	7153	7322	7490	7554	7702	7828	7976	8166	8905

sku	frame finish	wood top material	wood top finish
<div></div>	<div>6polished aluminum standard, OR</div> <div>specify powder coat, upcharge \$200</div> <div>3matte black powder coat</div> <div>Wsatin white powder coat</div>	<div>C</div> <div>oak</div> <div>9</div> <div>walnut</div>	<div>see seating finishes</div>

luca 8D16R



Two-seat armless module with end table
Right side facing
Polished aluminum or powder coat legs
Upholstered

End table available in all oak and walnut finishes. When specifying light finish the natural characteristics of the wood will be visible and color will vary.

Ganging brackets are sold separately and will ship with the product. See Luca accessories page to order brackets.

When using a combination of fabrics or leathers, specify the application by designating the appropriate letter, shown below, on the purchase order. Yardage shown must be used.

See terms and conditions for contrasting upholstery upcharges.

- A) One fabric or leather for seat
yardage: 6.5 yds. leather: 105.0 sq. ft.
- B) One fabric or leather for inside back and outside back
yardage: 3.0 yds. leather: 50.0 sq. ft.

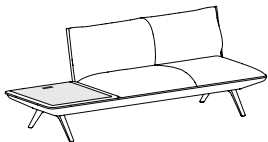
SCS Indoor Advantage™ Gold and LEVEL® 2 certified. See terms and conditions for additional finish and environmental information.

Seat Height	Arm Height	W	D	H	Fabric	Leather	Weight	Cubes/Qty
16½"	-	86¼"	33¼"	29½"	9.5 yds.	160.0'	195 lbs.	71.85'/1
419 mm	-	2191 mm	845 mm	749 mm	8.7 m	14.9 sqm	88.5 kg	2.03 cu.

COM	COL	1	2	3	4	5	6	7	8	9	10	11
5158	5348	6087	6256	6341	6510	6678	6742	6890	7016	7164	7354	8093

sku	frame finish	wood top material	wood top finish
<div><div></div><div></div><div></div><div></div><div></div></div>	<div>6 polished aluminum standard, OR</div> <div>specify powder coat, upcharge \$200</div> <div>3 matte black powder coat</div> <div>W satin white powder coat</div>	<div>C oak</div> <div>9 walnut</div>	<div>see seating finishes</div>

luca 8P16R



Power
Two-seat armless module with end table
Right side facing
Polished aluminum or powder coat legs
Upholstered

End table available in all oak and walnut finishes. When specifying light finish the natural characteristics of the wood will be visible and color will vary.

Ganging brackets are sold separately and will ship with the product. See Luca accessories page to order brackets.

Power: Surface mount power provides (2) 15 amp receptacles, (1) 2 amp USB-A port, 10 watt and (1) 2 amp USB-C port, 20 watt.

When using a combination of fabrics or leathers, specify the application by designating the appropriate letter, shown below, on the purchase order. Yardage shown must be used.

See terms and conditions for contrasting upholstery upcharges.

- A) One fabric or leather for seat
yardage: 6.5 yds. leather: 105.0 sq. ft.
B) One fabric or leather for inside back and outside back
yardage: 3.0 yds. leather: 50.0 sq. ft.

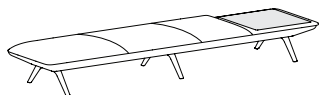
SCS Indoor Advantage™ Gold and LEVEL® 2 certified. See terms and conditions for additional finish and environmental information.

Seat Height	Arm Height	W	D	H	Fabric	Leather	Weight	Cubes/Qty
16½"	-	86¼"	33¼"	29½"	9.5 yds.	160.0'	198 lbs.	71.85'/1
419 mm	-	2191 mm	845 mm	749 mm	8.7 m	14.9 sqm	89.8 kg	2.03 cu.

COM	COL	1	2	3	4	5	6	7	8	9	10	11
5970	6160	6899	7068	7153	7322	7490	7554	7702	7828	7976	8166	8905

sku	frame finish	wood top material	wood top finish
<div></div>	<div>6 polished aluminum standard, OR specify powder coat, upcharge \$200 3 matte black powder coat W satin white powder coat</div>	<div>C oak 9 walnut</div>	<div>see seating finishes</div>

luca 8D08N



Three-seat bench with end table
Polished aluminum or powder coat legs
Upholstered

End table available in all oak and walnut finishes. When specifying light finish the natural characteristics of the wood will be visible and color will vary.

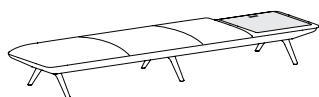
Ganging brackets are sold separately and will ship with the product. See Luca accessories page to order brackets.

SCS Indoor Advantage™ Gold and LEVEL® 2 certified. See terms and conditions for additional finish and environmental information.

Seat Height	Arm Height	W	D	H	Fabric	Leather	Weight	Cubes/Qty
16½"	-	115¼"	28¾"	16½"	8.5 yds.	140.0'	178 lbs.	50.0'/1
419 mm	-	2921 mm	730 mm	419 mm	7.8 m	13.0 sqm	80.7 kg	1.40 cu.

COM	COL	1	2	3	4	5	6	7	8	9	10	11
3981	4151	4813	4964	5039	5190	5341	5398	5530	5644	5776	5946	6607

luca 8P08N



Power
Three-seat bench with end table
Polished aluminum or powder coat legs
Upholstered

End table available in all oak and walnut finishes. When specifying light finish the natural characteristics of the wood will be visible and color will vary.

Ganging brackets are sold separately and will ship with the product. See Luca accessories page to order brackets. .

Power: Surface mount power provides (2) 15 amp receptables, (1) 2 amp USB-A port, 10 watt and (1) 2 amp USB-C port, 20 watt.

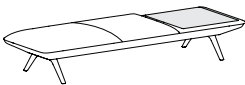
SCS Indoor Advantage™ Gold and LEVEL® 2 certified. See terms and conditions for additional finish and environmental information.

Seat Height	Arm Height	W	D	H	Fabric	Leather	Weight	Cubes/Qty
16½"	-	115¼"	28¾"	16½"	8.5 yds.	140.0'	181 lbs.	50.0'/1
419 mm	-	2921 mm	730 mm	419 mm	7.8 m	13.0 sqm	82.1 kg	1.40 cu.

COM	COL	1	2	3	4	5	6	7	8	9	10	11
4791	4961	5623	5774	5849	6000	6151	6208	6340	6454	6586	6756	7417

sku	frame finish	wood top material	wood top finish
	6 polished aluminum standard, OR specify powder coat, upcharge \$200 3 matte black powder coat W satin white powder coat	C oak 9 walnut	see seating finishes

luca 8D06N



Two-seat bench with end table
Polished aluminum or powder coat legs
Upholstered

End table available in all oak and walnut finishes. When specifying light finish the natural characteristics of the wood will be visible and color will vary.

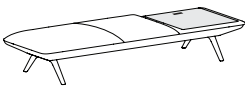
Ganging brackets are sold separately and will ship with the product. See Luca accessories page to order brackets.

SCS Indoor Advantage™ Gold and LEVEL® 2 certified. See terms and conditions for additional finish and environmental information.

Seat Height	Arm Height	W	D	H	Fabric	Leather	Weight	Cubes/Qty
16½"	-	86¼"	28¾"	16½"	6.75 yds.	110.0'	140 lbs.	37.6'/1
419 mm	-	2191 mm	730 mm	419 mm	6.2 m	10.2 sqm	63.5 kg	1.10 cu.

COM	COL	1	2	3	4	5	6	7	8	9	10	11
3390	3525	4050	4170	4230	4350	4470	4515	4620	4710	4815	4950	5475

luca 8P06N



Power
Two-seat bench with end table
Polished aluminum or powder coat legs
Upholstered

End table available in all oak and walnut finishes. When specifying light finish the natural characteristics of the wood will be visible and color will vary.

Ganging brackets are sold separately and will ship with the product. See Luca accessories page to order brackets.

Power: Surface mount power provides (2) 15 amp receptacles, (1) 2 amp USB-A port, 10 watt and (1) 2 amp USB-C port, 20 watt.

SCS Indoor Advantage™ Gold and LEVEL® 2 certified. See terms and conditions for additional finish and environmental information.

Seat Height	Arm Height	W	D	H	Fabric	Leather	Weight	Cubes/Qty
16½"	-	86¼"	28¾"	16½"	6.75 yds.	110.0'	143 lbs.	37.6'/1
419 mm	-	2191 mm	730 mm	419 mm	6.2 m	10.2 sqm	64.9 kg	1.10 cu.

COM	COL	1	2	3	4	5	6	7	8	9	10	11
4201	4336	4861	4981	5041	5161	5281	5326	5431	5521	5626	5761	6286

sku	frame finish	wood top material	wood top finish
<div></div>	<div>6polished aluminum standard, OR specify powder coat, upcharge \$150 3matte black powder coat Wsatin white powder coat</div>	<div>Coak 9walnut</div>	<div>see seating finishes</div>

luca 8D01N



Module bench
Polished aluminum or powder coat legs
Upholstered

Ganging brackets are sold separately and will ship with the product. See Luca accessories page to order brackets.

SCS Indoor Advantage™ Gold and LEVEL® 2 certified. See terms and conditions for additional environmental information.

Seat Height	Arm Height	W	D	H	Fabric	Leather	Weight	Cubes/Qty
16½"	-	45¼"	28¾"	16½"	3.5 yds.	57.0'	78 lbs.	25.67'/1
419 mm	-	1149 mm	730 mm	419 mm	3.2 m	5.3 sqm	35.4 kg	.73 cu.

COM	COL	1	2	3	4	5	6	7	8	9	10	11
1918	1988	2261	2323	2354	2416	2478	2502	2556	2603	2657	2727	3000

luca 8D05N



Two-seat module bench
Polished aluminum or powder coat legs
Upholstered

Ganging brackets are sold separately and will ship with the product. See Luca accessories page to order brackets.

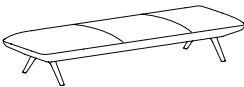
SCS Indoor Advantage™ Gold and LEVEL® 2 certified. See terms and conditions for additional environmental information.

Seat Height	Arm Height	W	D	H	Fabric	Leather	Weight	Cubes/Qty
16½"	-	58½"	28¾"	16½"	5 yds.	81.0'	91 lbs.	25.67'/1
419 mm	-	1486 mm	730 mm	419 mm	4.6 m	7.5 sqm	41.3 kg	.73 cu.

COM	COL	1	2	3	4	5	6	7	8	9	10	11
2359	2459	2848	2937	2982	3071	3159	3193	3271	3337	3415	3515	3904

sku	frame finish
	6 polished aluminum standard, OR specify powder coat, upcharge \$150 3 matte black powder coat W satin white powder coat

luca 8D07N



Three-seat module bench
Polished aluminum or powder coat legs
Upholstered

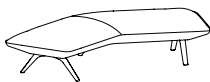
Ganging brackets are sold separately and will ship with the product. See Luca accessories page to order brackets.

SCS Indoor Advantage™ Gold and LEVEL® 2 certified. See terms and conditions for additional environmental information.

Seat Height	Arm Height	W	D	H	Fabric	Leather	Weight	Cubes/Qty
16½"	-	87¼"	28¾"	16½"	7.25 yds.	118.0'	121 lbs	37.6'/1
419 mm	-	2216 mm	730 mm	419 mm	6.6 m	11.0 sqm	54.9 kg	1.10 cu.

COM	COL	1	2	3	4	5	6	7	8	9	10	11
2801	2946	3510	3639	3704	3833	3961	4010	4123	4219	4332	4477	5041

luca 8D02N



45° Modular bench
Polished aluminum or powder coat legs
Upholstered

Ganging brackets are sold separately and will ship with the product. See Luca accessories page to order brackets.

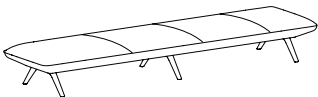
SCS Indoor Advantage™ Gold and LEVEL® 2 certified. See terms and conditions for additional environmental information.

Seat Height	Arm Height	W	D	H	Fabric	Leather	Weight	Cubes/Qty
16½"	-	80½"	40¼"	16½"	4.75 yds.	78.0'	119 lbs.	45.45'/1
419 mm	-	2045 mm	1022 mm	419 mm	4.3 m	7.2 sqm	54.0 kg	1.30 cu.

COM	COL	1	2	3	4	5	6	7	8	9	10	11
2801	2896	3266	3350	3393	3477	3561	3593	3667	3730	3804	3899	4269

sku	frame finish
	6 polished aluminum standard, OR specify powder coat, upcharge \$150 3 matte black powder coat W satin white powder coat

luca 8D09N



Four-seat module bench
Polished aluminum or powder coat legs
Upholstered

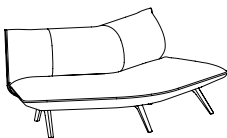
Ganging brackets are sold separately and will ship with product. See Luca accessories page to order brackets

SCS Indoor Advantage™ Gold and LEVEL® 2 certified. See terms and conditions for additional environmental information.

Seat Height	Arm Height	W	D	H	Fabric	Leather	Weight	Cubes/Qty
16½"	-	117"	28¾"	16½"	9.5 yds.	154.0'	159 lbs.	50.0'/1
419 mm	-	2972 mm	730 mm	419 mm	8.7 m	14.3 sqm	72.1 kg	1.40 cu.

COM	COL	1	2	3	4	5	6	7	8	9	10	11
3539	3729	4468	4637	4722	4891	5059	5123	5271	5397	5545	5735	6474

luca 8D32N



Outside 45° corner module
Armless
Polished aluminum or powder coat legs
Upholstered

Ganging brackets are sold separately and will ship with the product. See Luca accessories page to order brackets.

When using a combination of fabrics or leathers, specify the application by designating the appropriate letter, shown below, on the purchase order. Yardage shown must be used.

See terms and conditions for contrasting upholstery upcharges.

- A) One fabric or leather for seat
yardage: 5.5 yds. leather: 90.0 sq. ft.
- B) One fabric or leather for inside back and outside back
yardage: 5.25 yds. leather: 85.0 sq. ft.

SCS Indoor Advantage™ Gold and LEVEL® 2 certified. See terms and conditions for additional environmental information.

Seat Height	Arm Height	W	D	H	Fabric	Leather	Weight	Cubes/Qty
16½"	-	81¼"	44½"	29½"	9.25 yds.	150.0'	160 lbs.	84.29'/1
419 mm	-	2064 mm	1130 mm	749 mm	8.5 m	13.0 sqm	72.6 kg	2.40 cu.

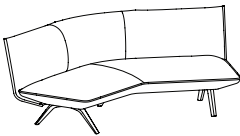
COM	COL	1	2	3	4	5	6	7	8	9	10	11
5158	5343	6063	6227	6310	6474	6638	6700	6844	6967	7111	7296	8016

sku

frame finish

6 polished aluminum standard, OR
specify powder coat, upcharge \$200
3 matte black powder coat
W satin white powder coat

luca 8D31N



Inside 45° corner module
Armless
Polished aluminum or powder coat legs
Upholstered

Ganging brackets are sold separately and will ship with the product. See Luca accessories page to order brackets.

When using a combination of fabrics or leathers, specify the application by designating the appropriate letter, shown below, on the purchase order. Yardage shown must be used.

See terms and conditions for contrasting upholstery upcharges.

A) One fabric or leather for seat
yardage: 5.5 yds. leather: 90.0 sq. ft.

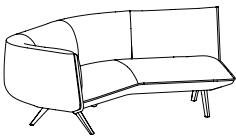
B) One fabric or leather for inside back and outside back
yardage: 7.25 yds. leather: 118.0 sq. ft.

SCS Indoor Advantage™ Gold and LEVEL® 2 certified. See terms and conditions for additional environmental information.

Seat Height	Arm Height	W	D	H	Fabric	Leather	Weight	Cubes/Qty
16½"	-	85"	44½"	29½"	11.75 yds.	190.0'	197 lbs.	84.29/1
419 mm	-	2159 mm	1130 mm	749 mm	10.7 m	17.6 sqm	89.4 kg	2.40 cu.

COM	COL	1	2	3	4	5	6	7	8	9	10	11
5895	6130	7044	7253	7358	7567	7775	7854	8037	8193	8376	8611	9525

luca 8D33L



Inside 45° corner module
Left arm facing
Polished aluminum or powder coat legs
Upholstered

Ganging brackets are sold separately and will ship with the product. See Luca accessories page to order brackets.

When using a combination of fabrics or leathers, specify the application by designating the appropriate letter, shown below, on the purchase order. Yardage shown must be used.

See terms and conditions for contrasting upholstery upcharges.

A) One fabric or leather for seat
yardage: 5.0 yds. leather: 82.0 sq. ft.

B) One fabric or leather for inside back and outside back, outer shell and inside arms
yardage: 8.5 yds. leather: 140.0 sq. ft.

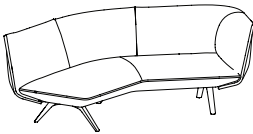
SCS Indoor Advantage™ Gold and LEVEL® 2 certified. See terms and conditions for additional environmental information.

Seat Height	Arm Height	W	D	H	Fabric	Leather	Weight	Cubes/Qty
16½"	29½"	86¼"	44½"	29½"	13.25 yds.	215.0'	199 lbs.	84.29/1
419 mm	749 mm	2191 mm	1130 mm	749 mm	12.1 m	20.0 sqm	90.3 kg	2.40 cu.

COM	COL	1	2	3	4	5	6	7	8	9	10	11
6485	6750	7781	8017	8134	8370	8605	8694	8900	9077	9283	9548	10578

sku	frame finish
	6 polished aluminum standard, OR specify powder coat, upcharge \$200 3 matte black powder coat W satin white powder coat

luca 8D33R



Inside 45° corner module
Right arm facing
Polished aluminum or powder coat legs
Upholstered

Ganging brackets are sold separately and will ship with the product. See Luca accessories page to order brackets.

When using a combination of fabrics or leathers, specify the application by designating the appropriate letter, shown below, on the purchase order. Yardage shown must be used.

See terms and conditions for contrasting upholstery upcharges.

A) One fabric or leather for seat
yardage: 5.0 yds. leather: 82.0 sq. ft.

B) One fabric or leather for inside back and outside back, outer shell and inside arm
yardage: 8.5 yds. leather: 140.0 sq. ft.

SCS Indoor Advantage™ Gold and LEVEL® 2 certified. See terms and conditions for additional environmental information.

Seat Height	Arm Height	W	D	H	Fabric	Leather	Weight	Cubes/Qty
16½"	29½"	86¼"	44½"	29½"	13.25 yds.	215.0'	199 lbs.	84.29/1
419 mm	749 mm	2191 mm	1130 mm	749 mm	12.1 m	20.0 sqm	90.3 kg	2.40 cu.

COM	COL	1	2	3	4	5	6	7	8	9	10	11
6485	6750	7781	8017	8134	8370	8605	8694	8900	9077	9283	9548	10578

sku

frame finish

6

polished aluminum standard, OR


specify powder coat, upcharge \$200

3

matte black powder coat

W

satin white powder coat

description		sku	w	d	h	price
	ganging bracket	111	14½	9½	3½	\$ 115
	Order one ganging bracket per point of connection of modular units. Ganging brackets are sold separately and will ship with product.					

series	sku
8 D	1 1 1