



RESIDENTIAL ELECTRIC WATER HEATERS STANDARD, CASCADE, SUPER CASCADE & ECOPEAK® TECHNOLOGY

| 30 | 40 | 60 | IMP. GALLONS.

BENEFITS

1 - FACTORY INSTALLED TEMPERATURE & PRESSURE-RELIEF VALVE

Protects the tank from the damaging effects of excessive temperature and pressure.

2 - FACTORY INSTALLED 3/4" NPT DI-ELECTRIC NIPPLES

Extend the life of the water heater by providing excellent corrosion protection.

3 - FACTORY INSTALLED HEAT TRAPS

Helps reduce the migration of hot water, thus limiting heat loss escaping through inlet and outlet fittings.

4 - AUTOMATIC TEMPERATURE CONTROL

Adjustable thermostats will provide years of reliable trouble-free service at the desired water temperature and a safety cut-off is provided for abnormal conditions.

5 - INSULATION

A thick uniform blanket of eco-friendly insulation keeps the water hotter for longer periods, reduces stand-by losses and energy costs. Insulation contains no HCFC'S (hydrochlorofluorocarbons), CFC'S (chlorofluorocarbons), HFC'S (hydrofluorocarbons) nor VOC's (volatile organic compounds).

6 - ELECTRIC ELEMENTS

All models are equipped with CSA approved bolt-on immersion elements made by Giant. These elements can be easily replaced with no special tools, resulting in low maintenance costs.

7 - GLASS-LINED INNER TANK

A uniquely formulated blue cobalt glass enriched with zircon is fused to specially treated steel at 1,600°F (871°C) to provide the best coating available against corrosion for many years. The tank is certified at a test pressure of 300 PSI (2,068 kPa) and a working pressure of 150 PSI (1,035 kPa).

8 - HIGH QUALITY MAGNESIUM ANODE

Provides excellent protection against the corrosive effects of water and extends tank life.

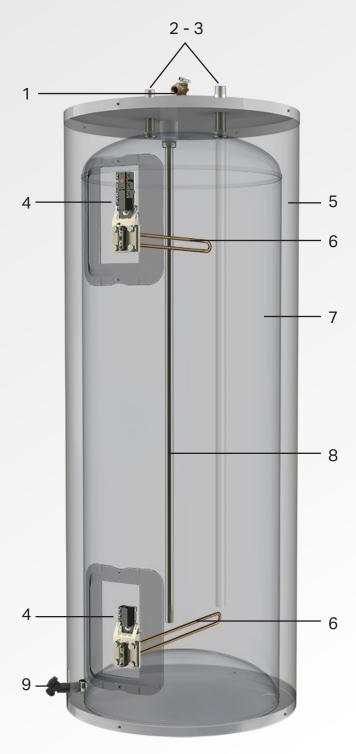
9 - DRAIN VALVE

Tamper-resistant, one-piece drain valve is installed for easy drainage.

10 - OVERFLOW SYSTEM

A 90° elbow overflow tube is supplied with each residential electric water heater.

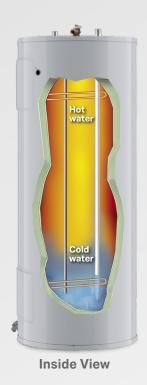






STANDARD MODELS







	Standard	Cascade	Super Cascade
Eco-friendly insulation	1	1	1
Di-electric nipples	1	1	1
Magnesium anode	Normal	Normal	Oversized
Low watt density elements	_	1	1
Rustproof glass-lined inner coating – blue cobalt glass enriched with zircon	Single coating	Single coating	Double coating
Tamper-resistant drain valve	Plastic	Plastic	Brass
Automatic temperature control	1	1	1
Safety valve – Factory installed	1	1	1
90° horizontal overflow elbow tube	1	1	1
Vertical evacuation tube	_	_	1
Bottom cold water entry	_	1	1
10 % more hot water	_	1	1
Warranty against inner tank leakage	6 years	8 years	10 years
Warranty on component parts	1 year	5 years	5 years

CASCADE & SUPER CASCADE MODELS

COLD WATER INTAKE

TOP ENTRY

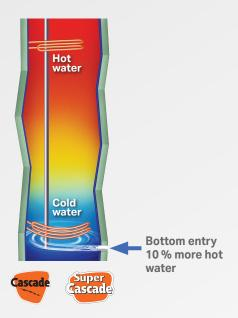
Cold water eddies down and cools the hot water at the bottom of the tank.



Standard

BOTTOM ENTRY

Cold water stays at the bottom of the tank until it heats up.





BENEFITS

Cascade models offer most features of the Standard models plus:

- Low watt density elements For longer element life.
- Bottom water entry
 Allowing to have 10% more hot water.
- Warranty against inner tank leakage

Limited warranty of EIGHT (8) years against inner tank leakage from the date of installation.

Warranty on component parts

Limited warranty of FIVE (5) years on heating elements. Limited warranty of ONE (1) year on thermostats.





BENEFITS

Super Cascade models offer most features of the Standard and Cascade models plus:

- Oversized magnesium anode High quality.
- Double coating of blue cobalt glass
 Protects the inner tank against corrosion and perforation.
- Brass safety drain valve
 For easy drainage.
- Vertical evacuation tube
 Provided to facilitate the redirection of water to the retention tank.



- Warranty against inner tank leakage
 Limited warranty of TEN (10) years against
 inner tank leakage from the date of
 installation.
- Warranty on component parts
 Limited warranty of FIVE (5) years on heating elements. Limited warranty of ONE (1) year on thermostats.

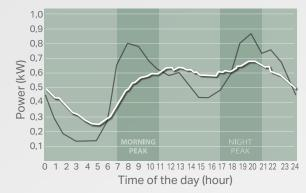


MODELS WITH ECOPEAK® TECHNOLOGY

TRIED AND TESTED TECHNOLOGY

A two-year pilot project was conducted with 75 households to evaluate the three-element water heater's performance. The study showed that customers do not see any difference in quality between the two-element model and the new environmentally responsible water heater. In fact, the three-element model is more reliable, since there is less stress on its electric components.

Unlike traditional two-element water heaters, whose power demand is concentrated during peak periods, three-element heaters draw less power and spread energy consumption throughout the day.





BENEFITS

The top element (3,800 Watts)

Operates alternately with the two other elements to heat water in the upper part of the tank.

The middle element (3,000 Watts)

Operates when needed with the bottom element to heat water over a short period of time.

The bottom element (800 Watts)

Operates almost continuously at a very low wattage.

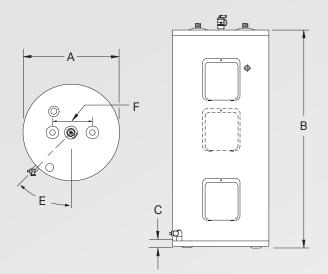
ADVANTAGES

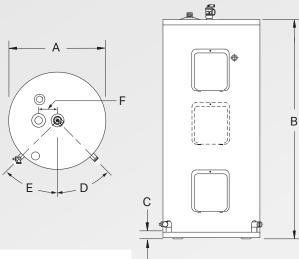
✓ A sustainable choice that lowers the collective electricity demand during peak periods.

172EPS / 60 gallons

- ✓ Price comparable to that of traditional two-element water heaters.
- ✓ No difference in your electricity costs.
- ✓ No impact on hot water availability.
- Less stress on electrical components, extends service life and increases reliability.

Standard



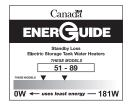


Super









SPECIFICATIONS & DIMENSIONS																						
Models	Storage Capacity			Factory installed wattages					Standby	Diameter (A)		Height (B)		С		D	Е	F			mated	
Models				120) V	208	3 V	240) V	loss											ship. weight	
	US gal.	Liters	IMP gal.	Watts	Amp.	Watts	Amp.	Watts	Amp.	1000	inches	(cm)	inches	(cm)	inches	(cm)			inches	(cm)	lb	(kg)
STANDARD																						
142STE	36	135	30	1,500	12.5	3,000	14.4	3,000	12.5	51	22	(56)	36 1/4	(92)	2 1/2	(6)	_	45°	8	(20)	115	(52)
152STE	49	184	41	1,500	12.5	3,000	14.4	3,000	12.5	62	22	(56)	49 1/4	(125)	2 1/2	(6)	_	45°	8	(20)	140	(64)
172STE	74	279	61	1,500	12.5	4,500	21.6	4,500	18.8	78	24	(61)	59 %	(152)	2 1/2	(6)	_	45°	8	(20)	185	(84)
CASCADE	& SUPE	R CAS	CADE																			
152B,E*	49	184	41	1,500	12.5	3,000	14.4	3,000	12.5	66	22	(56)	49 1/4	(125)	2 1/2	(6)	45°	45°	4	(10)	140	(64)

STANDARD, CASCADE & SUPER CASCADE equipped with ECOPEAK® technology																				
Models	Storage Capacity			Element input (240 Volts)**				Standby	Diameter (A)		Height (B)		С		D E		F		Estimated ship. weight	
	U.S. (gal.)	Litre	Imp. (gal.)	Top Watts	Middle Watts	Bottom Watts	Max. Amp.	loss	inches	(cm)	inches	(cm)	inches	(cm)			inches	(cm)	lb	(kg)
172STPS	74	279	61	3,800	3,000	800	15.8	78	24	(61)	59 %	(152)	21/2	(6)	_	45°	8	(20)	185	(84)
172BPS, EPS	74	279	61	3,800	3,000	800	15.8	89	24	(61)	59 %	(152)	21/2	(6)	45°	45°	4	(10)	185	(84)

^{**}Also available in 208 Volts.



Giant offers a SIX (6) year limited warranty on residential electric STANDARD water heaters against inner tank leakage from the date of installation. ONE (1) year limited warranty on component parts.

Giant offers an EIGHT (8) year limited warranty on residential electric CASCADE water heaters against inner tank leakage from the date of installation. FIVE (5) year limited warranty on component parts.

Giant offers a TEN (10) year limited warranty on residential electric SUPER CASCADE water heaters against inner tank leakage from the date of installation. FIVE (5) year limited warranty on component parts.

For more specific warranty details including exceptions, consult the owner's manual that comes with each water heater.

Giant

11021, Notre-Dame Street East, Montreal-East, Quebec, Canada, H1B 5H3 Telephone: 514-645-8893 • Toll free: 1-800-363-9354

General fax: 514-640-0969

Customer Service fax: 514-645-8413

giantinc.com

Toxic chemicals, such as those used for boiler treatment, must NEVER be introduced into this system.

These units must NEVER be connected to any existing heating system or component(s) previously used with a non-potable water heating appliance.

^{*}British-Colombia requirements may differ, please contact your local provider.