

Residential Connected Electric Water Heaters

Our residential Connected Electric Water Heaters are designed with iCOMM™ Wi-Fi technology and leak detection to provide homeowners with greater control and added peace of mind.

ENERGY SAVINGS

- TankSaver® design
- Meets the NRCan standby loss requirements

DESIGNED FOR PERFORMANCE

- Element dry-fire protection
- Leak detection sensor sounds alarm when water is detected
- Dual stainless steel elements for fast recovery and reliable operation
- Self-cleaning diptube helps to reduce lime and sediment buildup and maximizes hot water output
- Anode rod with stainless steel core, allows for superior tank protection far longer than standard anode rods
- Glass coating provides superior corrosion resistance compared to industry-standard glass lining
- CSA certified and ASME rated T&P relief valve

EASY TO INSTALL AND MAINTAIN

- Conveniently located T&P and drain valve
- Electronic control display with diagnostic feedback and two operating modes
- Drain valve uses a standard female hose fitting that allows for fast and easy draining during maintenance.
- Optional shut-off valve automatically shuts off incoming cold water when leak is detected

EXCLUSIVE DESIGN

- The exclusive TankSaver® design aids the glass lining process to ensure optimum coverage, and guards tank openings for watertight connections
- Design-listed by Underwriters Labratories, certified at 300 psi test pressure and 150 psi working pressure and listed according to UL 174 standards governing storage tank-type electric water heaters





WARRANTY

- 9-year limited tank warranty
- 6-year limited parts warranty









GSW | Keside.... Water Heaters Residential Connected Electric

SPECIFICATIONS													
	Model	Series	Capacity			Standby Loss	First Hour Rating	Input		Dimensions			
Tank Warranty										Height to Top of Tank (A)	Diameter (B)	Shipping Weight	BC/ON Compliant
Years*			IG	USG	L	WATTS	USG (L)	240V	208V	IN (CM)	IN (CM)	LB (KG)	
TOP ENTRY													
9	G950SDEE-30	100	40	50	182	60	50 (188)	3,000W	2,253W	49 ¼ (125)	23 (59)	117 (53)	٧
9	G980TDEE-45	100	60	80	287	87	81 (305)	4,500W	3,500W	60 ½ (154)	24 (61)	174 (79)	٧

^{*}In residential applications. Reduced warranty in commercial applications.

Dimensions and specifications subject to change without notice in accordance with our policy of continuous product improvement.

CONTROL PANEL

ICOMM™ SMART CONNECTIVITY

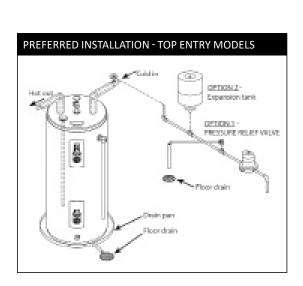
Download the free A. O. Smith app to get started.

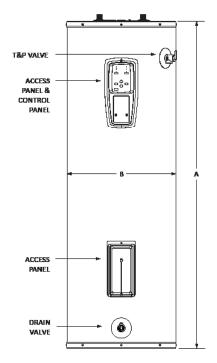


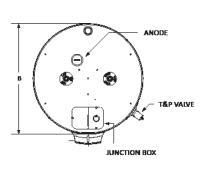




Apple logo and Apple App Store Logo are trademarks of Apple Inc. Google Play and the Google Play logo are trademarks of Google LLC.







^{3/4&}quot; water connections on 8" center.

Equipped as dual element only, no single element configurations available.