SANSUNG

6900 Series Laundry

Available in White

Samsung proprietary and confidential

Product Guide







Table of Contents

WW25B6900AW - Front Load Washer

Product Overview	
Product Overview	4
Carousel Image Order	5
Product Messaging	
Features and Benefits	7
Product Specs	
Related Products and Accessories	12
Spec Sheet	13
Energy Guide	14
User Manual and Warranty	15
Feature Icons	17

DV25B6900EW - Electric Dryer DV25B6900HW - Heat Pump Dryer

Product Overview	
Product Overview	19
Carousel Image Order	20
Product Messaging	
Features and Benefits	23
Product Specs	
Related Products and Accessories	33
Spec Sheets	34
User Manuals	36
Warranty	37
Feature Icons	39



WW25B6900AW

2.5 cu. ft. Compact Front Load Washer with Al Smart Dial and Super Speed Wash



Product Overview

Product Title

2.5 cu. ft. Compact Front Load Washer with AI Smart Dial and Super Speed Wash

Product Description (369 Characters)

Samsung's 2.5 cu. ft. capacity compact Front Load Washer gives you the perfect mix of size and function. It is equipped with our AI Smart Dial, which learns and recommends your favorite cycles^{*} and simplifies the control panel, to make controlling your washer a breeze. It also has our Super Speed Wash, which powerfully cleans a full load of laundry in just 30 minutes.**

*AI Smart Dial makes recommendations within 30 days of use based on cycle selections, time selected, and other factors. **Based on using Super Speed cycle with a 6lb load.

Easy Ads Link

White Washer: https://dam.gettyimages.com/p/z0c3461/digital-appliances?o=AND&q=WW25B6900AW

Available Color

White Model Number: WW25B6900AW UPC: 887276650319





Carousel Image Order WW25B6900AW







NESSOCIAC


WW25B6900AW

2.5 cu. ft. Compact Front Load Washer with Al Smart Dial and Super Speed Wash



Features and Benefits: WW25B6900AW

Headline	Feature Name	Long Body Copy	Short Body Copy	Associated Image
Wash a full load in just 30 minutes*	Super Speed Wash	Wash a full load in just 30 minutes [*] without sacrificing cleaning performance. *Based on using Super Speed cycle with a 6lb load.	Powerful cleaning in just 30 minutes.* *Based on using Super Speed cycle with a 6lb load.	
Make your laundry routine more simple	AI Smart Dial	Samsung's easy to use, AI Smart Dial simplifies your washer's control panel, learns and recommends your favorite cycles,* and allows you to customize your cycle list, making laundry day a breeze. *AI Smart Dial makes recommendations within 30 days of use based on cycle selections, time selected, and other factors.	Samsung's easy to use, AI Smart Dial simplifies your washer's control panel and makes laundry day a breeze.	Image: Constrained of the second of the s
Control in the palm of your hand	Wi-Fi Connectivity	Wi-Fi connected so you can get end-of-cycle alerts, remotely start and stop your wash, schedule cycles on your time and more, right from your smartphone with the SmartThings App.* *Requires wireless network, Samsung account and SmartThings App. Available on Android and iOS devices.	Get end of cycle alerts, remotely start, schedule, and more from your smartphone with the SmartThings App.* *Requires wireless network, Samsung account and SmartThings App. Available on Android and iOS devices.	<complex-block></complex-block>




Features and Benefits: WW25B6900AW (Continued)

Headline	Feature Name	Long Body Copy	Short Body Copy	Associated Image
The perfect mix of size and function	2.5 cu. ft. Capacity	Conveniently designed to fit your space without sacrificing capacity.	N/A	
Space-saving design	Closet-Depth Fit* *Designed to fit a 30" installation depth.	With its compact profile, this washer is designed for easy closet installation, without sacrificing capacity.* *Designed to fit a 30" installation depth.	A compact profile allows for easy closet installation without sacrificing capacity.* *Designed to fit a 30" installation depth.	Shallow Depth
Gently remove stains	Steam	The power of steam lets you gently remove stains without any time-consuming pretreatments. Steam is released from the drum so every item in the load is thoroughly saturated, ensuring a deep clean.	The power of steam lets you gently remove stains without any time-consuming pretreatments.	



Features and Benefits: WW25B6900AW (Continued)

Headline	Feature Name	Long Body Copy	Short Body Copy	Associated Image
Keep your washer fresh	Self Clean+	Self Clean+ cleans the inside of your washer to keep it smelling fresh and will also remind you every 40 wash cycles when it is time for a cleaning.	Self Clean+ cleans the inside of your washer and will remind you every 40 cycles when it is time for a cleaning.	
Quiet washing anytime, any place	Vibration Reduction Technology+	Do your laundry in peace. Our innovative Vibration Reduction Technology+ reduces noise and vibration and creates a quiet washing experience.	Reduces noise and vibration for quiet washing.	
N/A	Swirl+ Drum Interior	The improved drum pattern draws out more water during the rinse cycle and helps prevent clothes from snagging during the wash.	Improved drum pattern draws out water more quickly and helps prevent snags.	



Features and Benefits: WW25B6900AW (Continued)

Headline	Feature Name	Long Body Copy	Short Body Copy	Associated Image
Fits any space	Flexible Installation	Install your washer and dryer stacked or side by side to fit any space.	Your choice, stacked or side by side.	
N/A	ENERGY STAR® Most Efficient	Our washers are recognized by the EPA in delivering cutting edge energy efficiency along with the latest in technological innovation.* *Visit www.energystar.gov for more information on ENERGY STAR® guidelines.	Recognized for delivering cutting edge energy efficiency and innovation.* *Visit www.energystar.gov for more information on ENERGY STAR® guidelines.	<image/>
Perfect pair	Matching Dryer	Samsung washers and dryers team up to make light work of laundry day.	N/A	





WW25B6900AW


2.5 cu. ft. Compact Front Load Washer with Al Smart Dial and Super Speed Wash

Related Products and Accessories

Dryer Series	Stacking Kit
DV25B6900EW DV25B6900HW	SK-DH

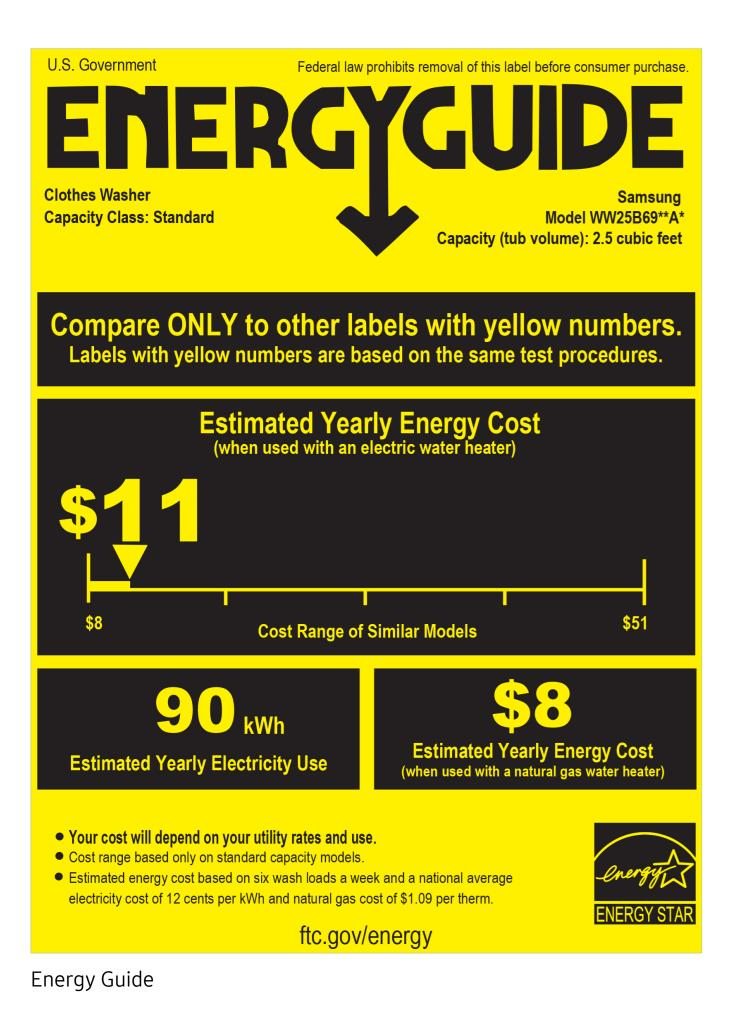


Spec Sheet






Energy Guide



Washer: Overview | Messaging | Specs | Icons



User Manual and Warranty



User Manual

Warranty (U.S.A) – Samsung Washer

Model: WW25B6900AW

LIMITED WARRANTY TO ORIGINAL PURCHASER WITH PROOF OF PURCHASE

This SAMSUNG brand product, as supplied and distributed by SAMSUNG ELECTRONICS AMERICA, INC. (SAMSUNG) and delivered new, in the original carton to the original consumer purchaser, is warranted by SAMSUNG against manufacturing defects in materials or workmanship for the limited warranty period, starting from the date of original purchase, of:

One (1) year parts and labor, Three (3) years stainless tub part (Part Only), Ten (10) years washing DD motor part (Part Only)

This limited warranty is valid only on products purchased and used in the United States that have been installed, operated, and maintained according to the instructions attached to or furnished with the product. To receive warranty service, the purchaser must contact SAMSUNG at the address or phone number provided below for problem determination and service procedures. Warranty service can only be performed by a SAMSUNG authorized service center. The original dated bill of sale must be presented upon request as proof of purchase to SAMSUNG or SAMSUNG's authorized service center to receive warranty service.

SAMSUNG will provide in-home service within the contiguous United States during the warranty period at no charge, subject to availability of SAMSUNG authorized servicers within the customer's geographic area. If in-home service is not available, SAMSUNG may elect, at its option, to provide transportation of the product to and from an authorized service center. If the product is located in an area where service by a SAMSUNG authorized servicer is not available, you may be responsible for a trip charge or required to bring the product to a SAMSUNG authorized service center for service.

To receive in-home service, product must be unobstructed and accessible to the service agent.

During the applicable warranty period, a product will be repaired, replaced, or the purchase price refunded, at the sole option of SAMSUNG. SAMSUNG may use

Warranty

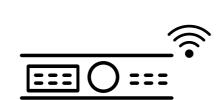


WW25B6900AW

2.5 cu. ft. Compact Front Load Washer with Al Smart Dial and Super Speed Wash

Feature Icons



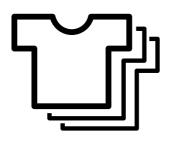




Super Speed Wash

AI Smart Dial

Washer: Overview | Messaging | Specs | Icons



2.5 cu. ft. Capacity







DV25B6900EW / DV25B6900HW

4.0 cu. ft. Electric Dryer with Al Smart Dial and Wi-Fi Connectivity 4.0 cu. ft. Heat Pump Dryer with AI Smart Dial and Wi-Fi Connectivity



Product Overview

Product Titles

4.0 cu. ft. Electric Dryer with AI Smart Dial and Wi-Fi Connectivity 4.0 cu. ft. Heat Pump Dryer with AI Smart Dial and Wi-Fi Connectivity

Electric Dryer Description (355 Characters)

Samsung's 4.0 cu. ft. Large Capacity Electric Dryer is equipped with our AI Smart Dial, which learns and recommends your favorite cycles* and simplifies the control panel to make controlling your dryer a breeze. It is also Wi-Fi Connected, so you can get end of cycle alerts, remotely start, schedule and more from your smartphone with the SmartThings App.**

Heat Pump Dryer Description (455 Characters)

Samsung's 4.0 cu. ft. Large Capacity Heat Pump Dryer gives you a ventless, more energy-efficient, cost-effective and gentle way to dry your clothes. It is equipped with our AI Smart Dial, which learns and recommends your favorite cycles* and simplifies the control panel to make controlling your dryer a breeze. It is also Wi-Fi Connected, so you can get end of cycle alerts, remotely start, schedule and more from your smartphone with the SmartThings App.**

*AI Smart Dial makes recommendations within 30 days of use based on cycle selections, time selected, and other factors.

**Requires wireless network, Samsung account and SmartThings App. The Samsung SmartThings App supports Android OS 4.0 (ICS) or later which is optimized for Samsung smartphones (Galaxy S and Galaxy Note series). This app also supports iOS 7 or later for iPhone models. SmartThings App available in App Store and Play Store. Only monitoring enabled on Gas Dryers for safety reasons.

Easy Ads Link

White Electric and Heat Pump Dryer: https://dam.gettyimages.com/p/z0c3461/digital-appliances?o=AND&q=DV25B6900*W

Avai	labl	le C	Color

White

Electric Dryer Model Number: DV25B6900EW Electric Dryer UPC: 887276665184 Heat Pump Dryer Model Number: DV25B6900HW Heat Pump Dryer UPC: 887276665207




Carousel Image Order **Electric Dryer - DV25B6900EW**


















Carousel Image Order Heat Pump Dryer - DV25B6900HW









NESSOCIA

DV25B6900EW / DV25B6900HW

4.0 cu. ft. Electric Dryer with Al Smart Dial and Wi-Fi Connectivity 4.0 cu. ft. Heat Pump Dryer with AI Smart Dial and Wi-Fi Connectivity



Electric Dryer Features and Benefits: DV25B6900EW

Headline	Feature Name	Long Body Copy	Short Body Copy	Associated Image
Make your laundry routine more simple	AI Smart Dial	Samsung's easy to use, AI Smart Dial simplifies your dryer's control panel, learns and recommends your favorite cycles, [*] and allows you to customize your cycle list, making laundry day a breeze. *AI Smart Dial makes recommendations within 30 days of use based on cycle selections, time selected, and other factors.	Samsung's easy to use, AI Smart Dial simplifies your dryer's control panel and makes laundry day a breeze.	Image: Steam Sanitize+ Sanitize clothes for summer
Control in the palm of your hand	Wi-Fi Connectivity	 Wi-Fi connected so you can receive end of cycle alerts, remotely start or stop your drying, schedule cycles on your time, and more, right from your smartphone with the SmartThings App.* *Requires wireless network, Samsung account and SmartThings App. The Samsung SmartThings App supports Android OS 4.0 (ICS) or later which is optimized for Samsung smartphones (Galaxy S and Galaxy Note series). This app also supports iOS 7 or later for iPhone models. SmartThings App available in App Store and Play Store. Only monitoring enabled on Gas Dryers for safety reasons. 	Receive end of cycle alerts, remotely start, schedule, and more, from your smartphone with the SmartThings App.* *Requires wireless network, Samsung account and SmartThings App. The Samsung SmartThings App supports Android OS 4.0 (ICS) or later which is optimized for Samsung smartphones (Galaxy S and Galaxy Note series). This app also supports iOS 7 or later for iPhone models. SmartThings App available in App Store and Play Store. Only monitoring enabled on Gas Dryers for safety reasons.	<complex-block></complex-block>
Worry-free drying	Sensor Dry	Automatically optimizes the time and temperature of your drying cycle to protect your clothes from heat damage, while avoiding excess energy use.	Helps prevent overdrying for optimal fabric care.	Monitors Monitors





Electric Dryer Features and Benefits: DV25B6900EW (Continued)

Headline Feature N		Feature Name	Long Body Copy	Short Body Copy	Associated Image
	The perfect mix of size and function	Large 4.0 cu. ft. Capacity	Conveniently designed to fit your space without sacrificing capacity.	N/A	
	Space-saving design	Closet-Depth Fit* *Designed to fit a 30" installation depth.	With its compact profile, this dryer is designed for easy closet installation, without sacrificing capacity.* *Designed to fit a 30" installation depth.	A compact profile allows for easy closet installation without sacrificing capacity.* *Designed to fit a 30" installation depth.	Shallow Depth
	Stop the fluff	Lint Filter Indicator	Worry less about lint or fluff blocking the dryer's air intake. The control panel provides a helpful reminder to clean the filter to keep your dryer running smoothly.	The control panel lets you know when it's time to clean the filter.	Hello! Clean filter before use





Electric Dryer Features and Benefits: DV25B6900EW (Continued)

Headline	Feature Name	Long Body Copy	Short Body Copy	Associated Image
Materials that last	Stainless Steel Drum	Keep your dryer looking like new with a durable stainless steel drum that helps prevent nicks and scratches.	A durable stainless steel drum helps prevent nicks and scratches.	
Put an end to stray socks	Internal Drum Light	An internal drum light lets you see the contents of your dryer more clearly, meaning fewer missed socks or small items.	An internal drum light lets you see the contents of your dryer more clearly.	
Fits any space	Flexible Installation	Install your washer and dryer stacked or side by side to fit any space.	Your choice, stacked or side by side.	





Electric Dryer Features and Benefits: DV25B6900EW (Continued)

Headline	Feature Name	Long Body Copy	Short Body Copy	Associated Image
Flexible opening	Reversible Dryer Door	Choose which way your dryer door opens to better suit your laundry room layout.	Choose which way your dryer door opens.	
Perfect pair	Matching Washer	Samsung washers and dryers team up to make light work of laundry day.	N/A	





Heat Pump Dryer Features and Benefits: DV25B6900HW

Headline	Feature Name	Long Body Copy	Short Body Copy	Associated Image
Ventless dryer option	Heat Pump Technology	Heat Pump Technology offers a more energy-efficient, cost-effective and gentle way to dry your clothes. Plus, its ventless design allows for simple installation in a variety of places.	A ventless, more energy-efficient, cost-effective and gentle way to dry your clothes.	ViewViewViewViewViewViewViewViewViewViewViewViewViewViewViewViewViewViewViewViewViewViewViewViewViewViewViewViewViewViewViewViewViewViewViewViewViewViewViewViewViewViewViewViewViewViewViewViewViewViewViewViewViewViewViewViewViewViewViewViewViewViewViewViewViewViewViewViewViewViewViewViewViewViewViewViewViewViewViewViewViewViewViewViewViewViewViewViewViewViewViewViewView<
N/A	ENERGY STAR [®] Certified	ENERGY STAR [®] Certified, [*] so you use less energy without sacrificing performance or functionality. *Visit www.energystar.gov for more information on ENERGY STAR [®] guidelines.	Eco-friendly and energy-efficient.	
Make your laundry routine more simple	AI Smart Dial	Samsung's easy to use, AI Smart Dial simplifies your dryer's control panel, learns and recommends your favorite cycles,* and allows you to customize your cycle list, making laundry day a breeze. *AI Smart Dial makes recommendations within 30 days of use based on cycle selections, time selected, and other factors.	Samsung's easy to use, AI Smart Dial simplifies your dryer's control panel and makes laundry day a breeze.	Image: Strain Sanitize - S S Sanitize clothes for summer S OK Dryness





Headline	Feature Name	Long Body Copy	Short Body Copy	Associated Image
Control in the palm of your hand	Wi-Fi Connectivity	 Wi-Fi connected so you can receive end of cycle alerts, remotely start or stop your drying, schedule cycles on your time, and more, right from your smartphone with the SmartThings App.* *Requires wireless network, Samsung account and SmartThings App. The Samsung SmartThings App supports Android OS 4.0 (ICS) or later which is optimized for Samsung smartphones (Galaxy S and Galaxy Note series). This app also supports iOS 7 or later for iPhone models. SmartThings App available in App Store and Play Store. Only monitoring enabled on Gas Dryers for safety reasons. 	Receive end of cycle alerts, remotely start, schedule, and more, from your smartphone with the SmartThings App. * *Requires wireless network, Samsung account and SmartThings App. The Samsung SmartThings App supports Android OS 4.0 (ICS) or later which is optimized for Samsung smartphones (Galaxy S and Galaxy Note series). This app also supports iOS 7 or later for iPhone models. SmartThings App available in App Store and Play Store. Only monitoring enabled on Gas Dryers for safety reasons.	<complex-block></complex-block>
Worry-free drying	Sensor Dry	Automatically optimizes the time and temperature of your drying cycle to protect your clothes from heat damage, while avoiding excess energy use.	Helps prevent overdrying for optimal fabric care.	Rontros Montros Montros
The perfect mix of size and function	Large 4.0 cu. ft. Capacity	Conveniently designed to fit your space without sacrificing capacity.	N/A	





Headline	Feature Name	Long Body Copy	Short Body Copy	Associated Image
Space-saving design	Closet-Depth Fit* *Designed to fit a 30" installation depth.	With its compact profile, this dryer is designed for easy closet installation, without sacrificing capacity.* *Designed to fit a 30" installation depth.	A compact profile allows for easy closet installation without sacrificing capacity.* *Designed to fit a 30" installation depth.	Shallow Depth
Stop the fluff	Lint Filter Indicator	Worry less about lint or fluff blocking the dryer's air intake. The control panel provides a helpful reminder to clean the filter to keep your dryer running smoothly.	The control panel lets you know when it's time to clean the filter.	Hello! Clean filter before use
Materials that last	Stainless Steel Drum	Keep your dryer looking like new with a durable stainless steel drum that helps prevent nicks and scratches.	A durable stainless steel drum helps prevent nicks and scratches.	






Headline	Feature Name	Long Body Copy	Short Body Copy	Associated Image
Put an end to stray socks	Internal Drum Light	An internal drum light lets you see the contents of your dryer more clearly, meaning fewer missed socks or small items.	An internal drum light lets you see the contents of your dryer more clearly.	
Fits any space	Flexible Installation	Install your washer and dryer stacked or side by side to fit any space.	Your choice, stacked or side by side.	
Flexible opening	Reversible Dryer Door	Choose which way your dryer door opens to better suit your laundry room layout.	Choose which way your dryer door opens.	





Headline	Feature Name	Long Body Copy	Short Body Copy	Associated Image
Perfect pair	Matching Washer	Samsung washers and dryers team up to make light work of laundry day.	N/A	







DV25B6900EW / DV25B6900HW

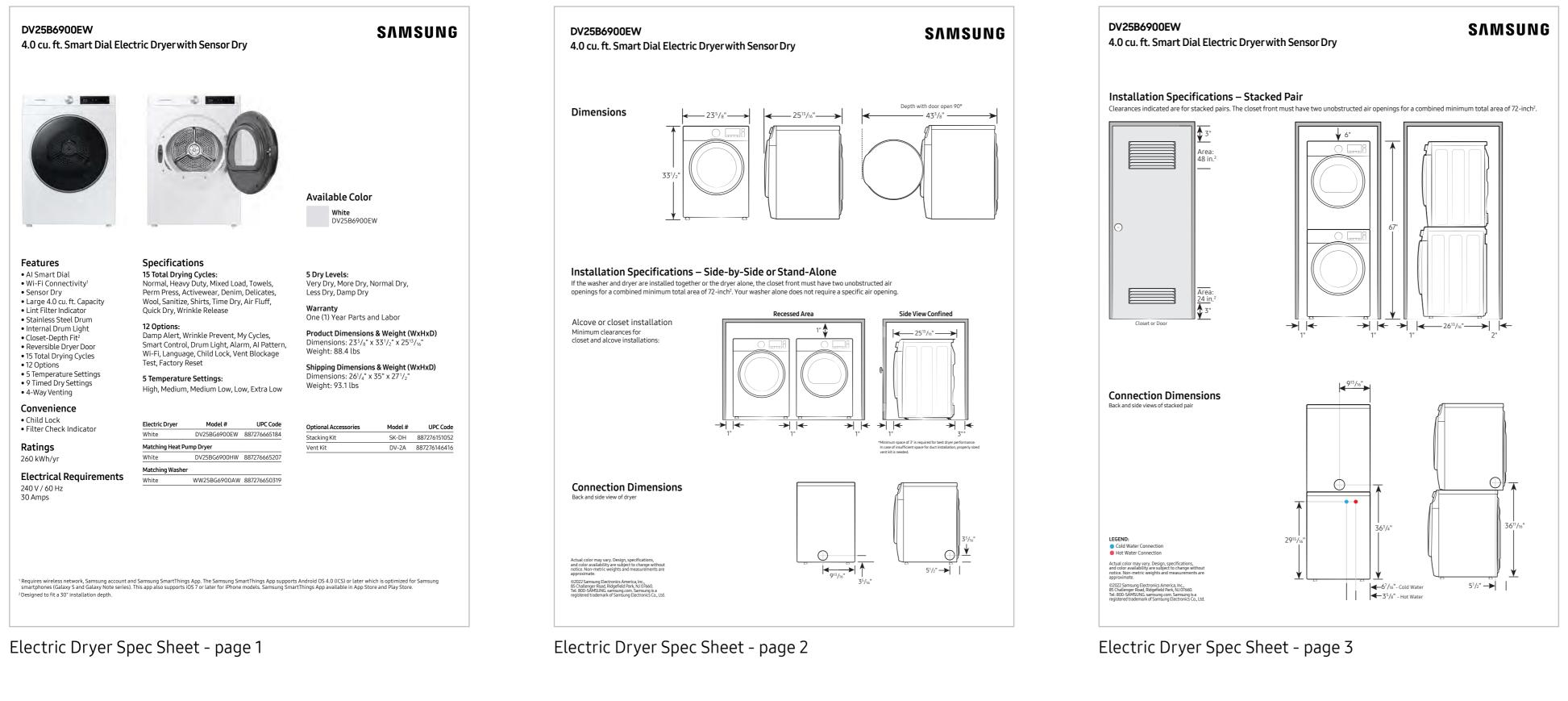
4.0 cu. ft. Electric Dryer with Al Smart Dial and Wi-Fi Connectivity 4.0 cu. ft. Heat Pump Dryer with AI Smart Dial and Wi-Fi Connectivity

Related Products and Accessories

Washer Series	Stacking Kit	Side Vent Kit
WW25B6900AW	SK-DH	DV-2A

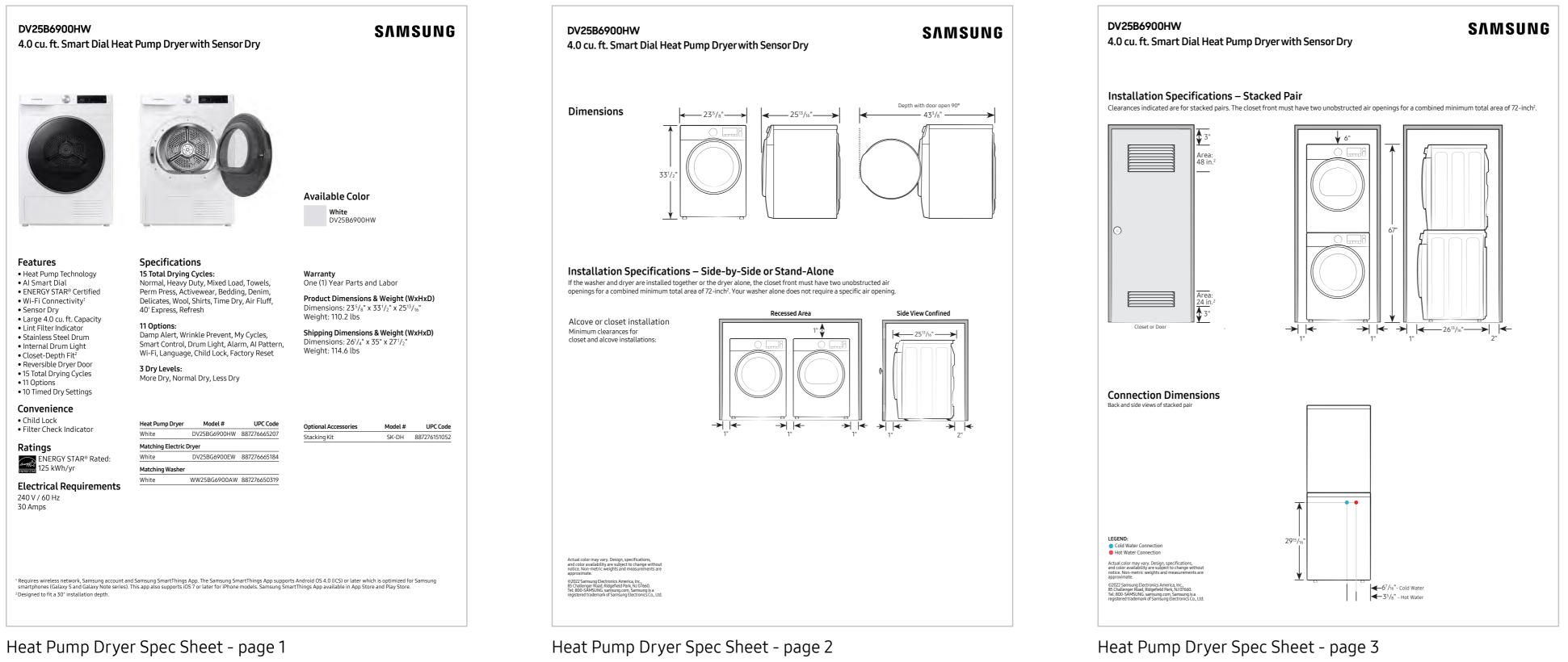


Spec Sheet



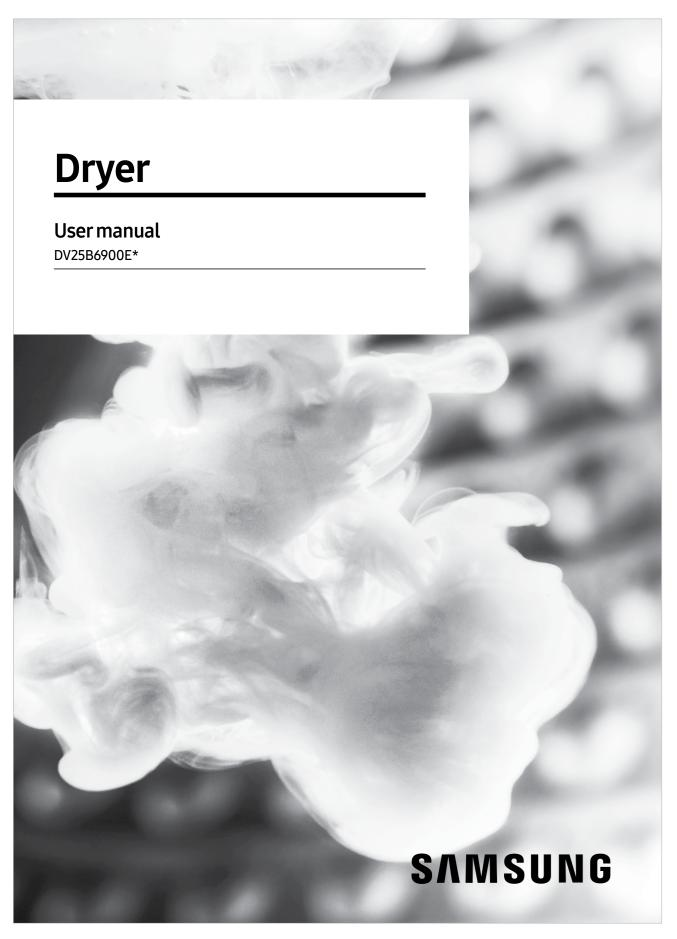


Spec Sheet

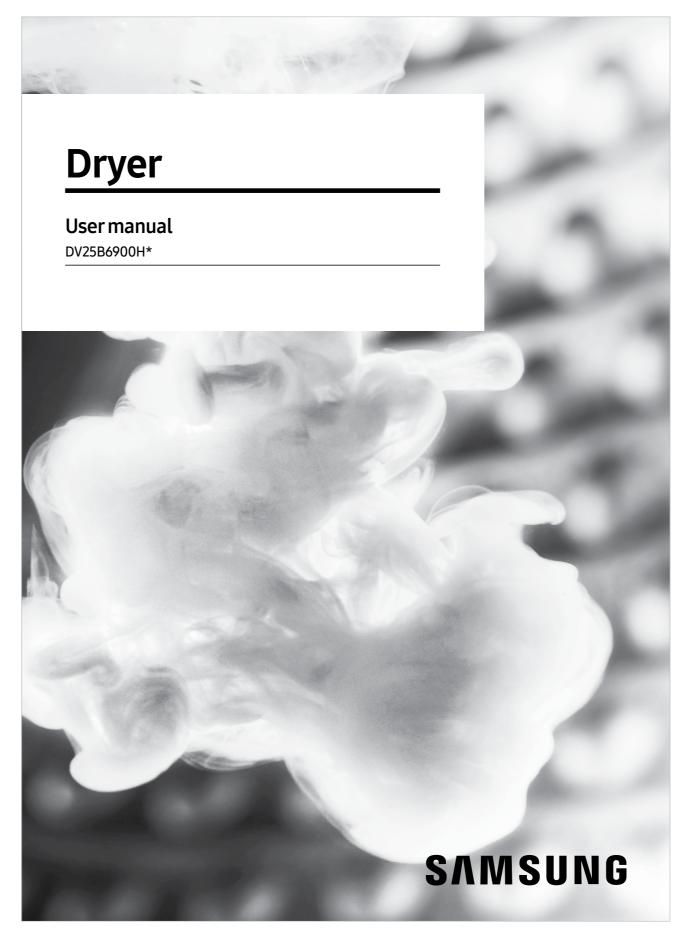




User Manuals



User Manual - Electric Dryer



User Manual - Heat Pump Dryer



Warranty

Warranty (U.S.A) – Samsung Dryer

Models: DV25B6900EW DV25B6900HW

LIMITED WARRANTY TO ORIGINAL PURCHASER WITH PROOF OF PURCHASE

This SAMSUNG brand product, as supplied and distributed by SAMSUNG ELECTRONICS AMERICA, INC. (SAMSUNG) and delivered new, in the original carton to the original consumer purchaser, is warranted by SAMSUNG against manufacturing defects in materials or workmanship for the limited warranty period, starting from the date of original purchase, of:

One (1) year All Parts and Labor

This limited warranty is valid only on products purchased and used in the United States that have been installed, operated, and maintained according to the instructions attached to or furnished with the product. To receive warranty service, the purchaser must contact SAMSUNG at the address or phone number provided below for problem determination and service procedures. Warranty service can only be performed by a SAMSUNG authorized service center. The original dated bill of sale must be presented upon request as proof of purchase to SAMSUNG or SAMSUNG's authorized service center to receive warranty service.

SAMSUNG will provide in-home service within the contiguous United States during the warranty period at no charge, subject to availability of SAMSUNG authorized servicers within the customer's geographic area. If in-home service is not available, SAMSUNG may elect, at its option, to provide transportation of the product to and from an authorized service center. If the product is located in an area where service by a SAMSUNG authorized servicer is not available, you may be responsible for a trip charge or required to bring the product to a SAMSUNG authorized service center for service.

To receive in-home service, product must be unobstructed and accessible to the service agent.

During the applicable warranty period, a product will be repaired, replaced, or the purchase price refunded, at the sole option of SAMSUNG. SAMSUNG may use new or reconditioned parts in repairing a product, or replace the product with a new or reconditioned product. Replacement parts and products are warranted for the remaining portion of the original product's warranty or ninety (90) days, whichever is longer. All replaced parts and products are the property of SAMSUNG and you must return them to SAMSUNG.

This limited warranty covers manufacturing defects in materials or workmanship encountered

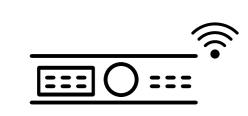
Warranty - Electric and Heat Pump Dryers



DV25B6900EW / DV25B6900HW

4.0 cu. ft. Electric Dryer with Al Smart Dial and Wi-Fi Connectivity 4.0 cu. ft. Heat Pump Dryer with AI Smart Dial and Wi-Fi Connectivity

Feature Icons



AI Smart Dial

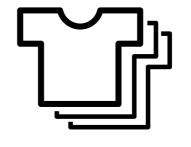


ENERGY STAR® Certified

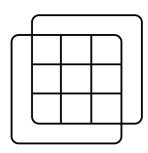


Wi-Fi Connectivity





Large 4.0 cu. ft. Capacity



Lint Filter Indicator



SAMSUNG