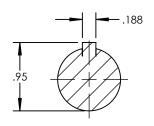
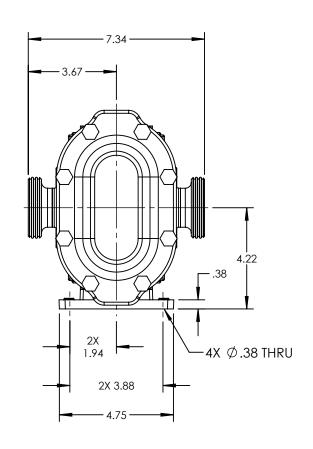
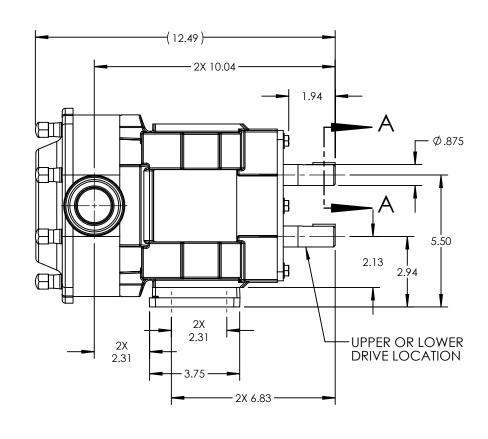
PUMP MODEL	TRA20-0180	
ORIENTATION	HORIZONTAL	
COVER TYPE	STANDARD	
SUCTION	1.5" DIN 11851	
DISCHARGE	1.5" DIN 11851	
SPECIALS	NONE	



SECTION A-A SCALE 3:4





## **NOTES:**

1. THIS IS NOT A CERTIFIED DRAWING. USE FOR GENERAL INSTALLATION ONLY.

STATE	Released	06/22/2022	DIMENSIONS ARE IN INCHES
DRAWN	cneff	4/22/2014	PROJECT:
CHECKED	CJM	06/22/2022	WAS:



THIS DRAWING IS THE PROPERTY OF VIKING PUMP, INC. AND IS PROPRIETARY IN GENERAL AND DETAIL. IT SHALL NOT BE COPIED OR ITS CONTENTS REVEALED TO OUTSIDE PARTIES WITHOUT THE WRITTEN CONSENT OF VIKING PUMP, INC.

3D

DWG. NO.

SHEET 1 OF 1

REV. A.1

TRA20-0180-019