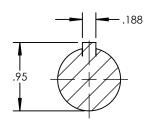
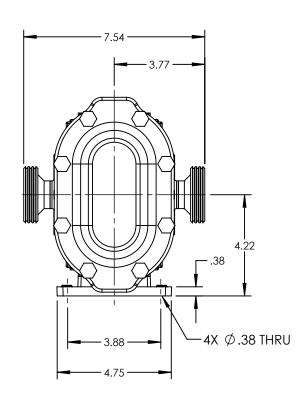
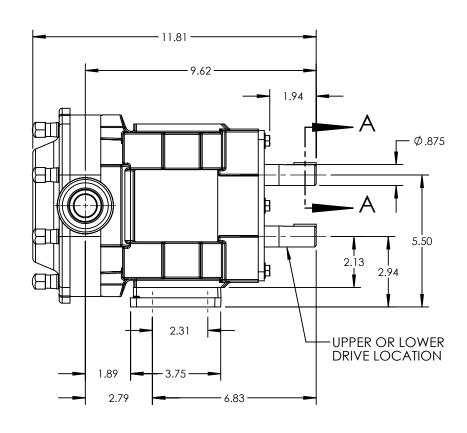
PUMP MODEL	TRA20-0150
ORIENTATION	HORIZONTAL
COVER TYPE	Standard
INLET	1.5" SMS
DISCHARGE	1.5" SMS
SPECIALS	NONE



SECTION A-A SCALE 3:4





## **NOTES:**

1. THIS IS NOT A CERTIFIED DRAWING. USE FOR GENERAL INSTALLATION ONLY.

STATE	Released	02/16/2024	DIMENSIONS ARE IN INCHES
DRAWN	jgerbig	12/5/2017	PROJECT:
CHECKED	MEW	02/16/2024	WAS:



THIS DRAWING IS THE PROPERTY OF VIKING PUMP, INC. AND IS PROPRIETARY IN GENERAL AND DETAIL. IT SHALL NOT BE COPIED OR ITS CONTENTS REVEALED TO OUTSIDE PARTIES WITHOUT THE WRITTEN CONSENT OF VIKING PUMP, INC.

3D

DWG. NO.

SHEET 1 OF 1

REV. B.O

02/16/2024

TRA20-0150-010