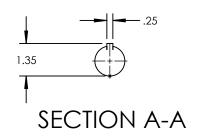
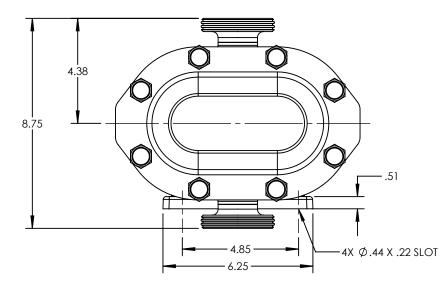
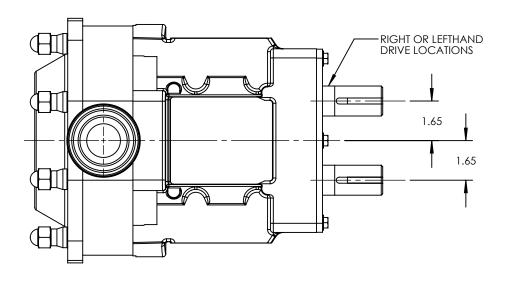
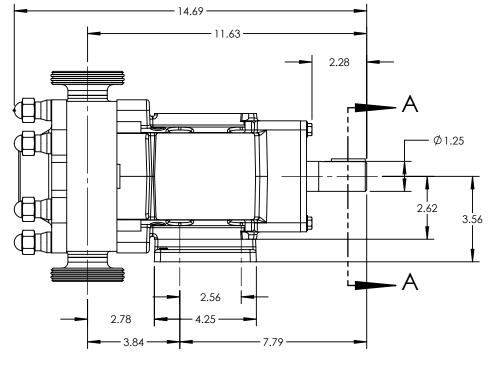
PUMP MODEL	TRA20-0300
ORIENTATION	VERTICAL
COVER TYPE	STANDARD
INLET	2.0" DIN11851
DISCHARGE	2.0" DIN 11851
SPECIALS	NONE









NOTES:

THIS IS NOT A CERTIFIED DRAWING. USE FOR GENERAL INSTALLATION ONLY.

STATE	Released	02/16/2024	DIMENSIONS ARE IN INCHES	VIKING		THIS DRAWING IS THE PROPERTY OF VIKING PUMP, INC. AND IS PROPRIETARY IN GENERAL AND DETAIL. IT SHALL NOT BE	
DRAWN	MWerning	9/4/2020	PROJECT:		Cedar Falls, IA 50613 U.S.A.	COPIED OR ITS CONTENTS REVEALED TO OUTSIDE PARTIES WITHOUT THE WRITTEN	∣3I
CHECKED	MEW	02/15/2024	WAS:	PUMP	VIKINGPUMP.COM	CONSENT OF VIKING PUMP, INC.	

DWG. NO. TRA20-0300-034

SHEET 1 OF 1 REV. B.O

02/16/2024