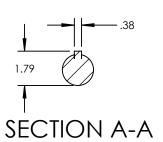
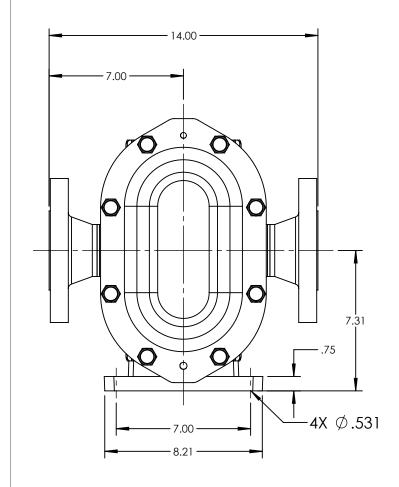
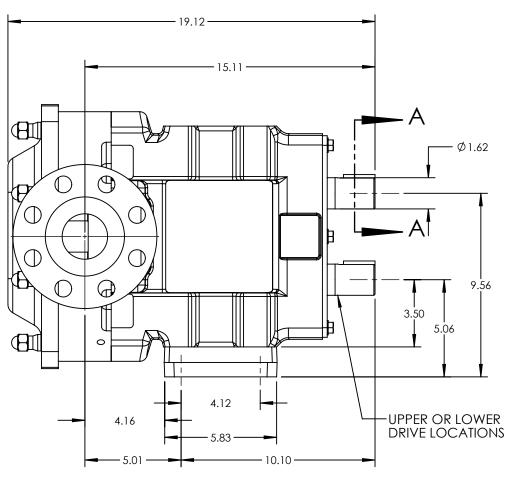
PUMP MODEL	TRA20-0600
ORIENTATION	HORIZONTAL
COVER TYPE	STANDARD
INLET	2.5" ANSI CLASS 300
DISCHARGE	2.5" ANSI CLASS 300
SPECIALS	NONE







## **NOTES:**

1. THIS IS NOT A CERTIFIED DRAWING. USE FOR GENERAL INSTALLATION ONLY.

STATE		Released	02/16/2024	DIMENSIONS ARE IN INCHES
DRAV	/N	cneff	8/5/2013	PROJECT:
CHEC	KED	MEW	02/15/2024	WAS:



THIS DRAWING IS THE PROPERTY OF VIKING PUMP, INC. AND IS PROPRIETARY IN GENERAL AND DETAIL. IT SHALL NOT BE COPIED OR ITS CONTENTS REVEALED TO OUTSIDE PARTIES WITHOUT THE WRITTEN CONSENT OF VIKING PUMP, INC. VIKING PUMP, INC. A Unit of IDEX Corporation Cedar Falls, IA 50613 U.S.A.

DWG. NO.

SHEET 1 OF 1

TRA20-0600-019

02/16/2024

REV. B.O