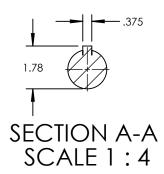
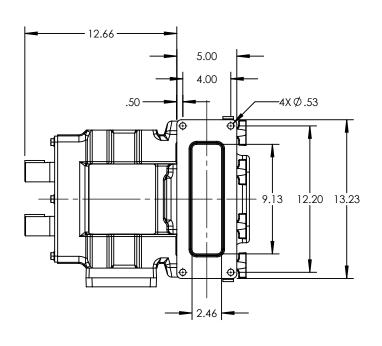
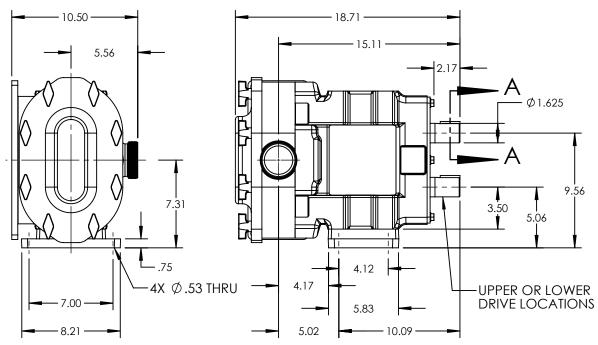
PUMP MODEL	TRA10-0640	
ORIENTATION	HORIZONTAL	
COVER	STANDARD	
INLET	RECTANGULAR FLANGE	
DISCHARGE	2.5" IMDA/BEVEL SEAT	
SPECIALS	NONE	







NOTES:

1. THIS IS NOT A CERTIFIED DRAWING. USE FOR GENERAL INSTALLATION ONLY.

STATE	Released	04/05/2024	DIMENSIONS ARE IN INCHES
DRAWN	jgerbig	10/21/2016	PROJECT:
CHECKED	MEW	04/03/2024	WAS:



THIS DRAWING IS THE PROPERTY OF VIKING PUMP, INC. AND IS PROPRIETARY IN GENERAL AND DETAIL. IT SHALL NOT BE COPIED OR ITS CONTENTS REVEALED TO OUTSIDE PARTIES WITHOUT THE WRITTEN CONSENT OF VIKING PUMP, INC.

3D

TRA10-0640-015

SHEET 1 OF 1

REV. B.O

04/05/2024