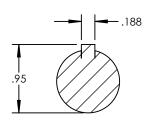
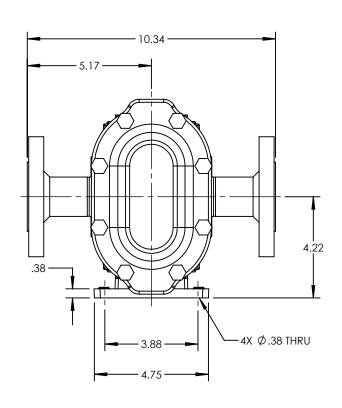
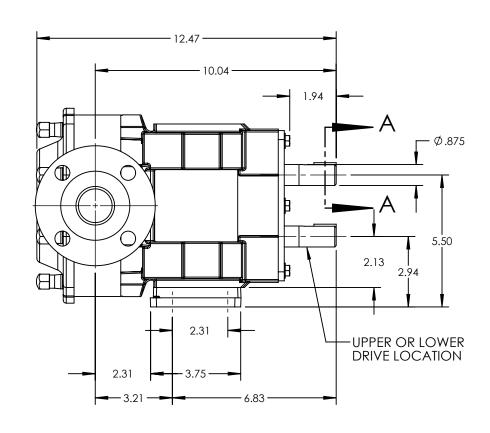
PUMP MODEL	TRA20-0180
ORIENTATION	HORIZONTAL
COVER TYPE	STANDARD
SUCTION	1.5" ANSI CLASS 150 RAISED FACE FLANGE
DISCHARGE	1.5" ANSI CLASS 150 RAISED FACE FLANGE
SPECIALS	NONE



SECTION A-A SCALE 3:4





NOTES:

1. THIS IS NOT A CERTIFIED DRAWING. USE FOR GENERAL INSTALLATION ONLY.

STATE	Released	02/16/2024	DIMENSIONS ARE IN INCHES
DRAWN	cneff	12/11/2013	PROJECT:
CHECKED	MEW	02/16/2024	WAS:



THIS DRAWING IS THE PROPERTY OF VIKING PUMP, INC. AND IS PROPRIETARY IN GENERAL AND DETAIL. IT SHALL HOT BE COPIED OR ITS CONTENTS REVEALED TO OUTSIDE PARTIES WITHOUT THE WRITTEN CONSENT OF VIKING PUMP, INC.

3D

DWG. NO.

SHEET 1 OF 1

OF 1 REV. B.O

TRA20-0180-016

02/16/2024