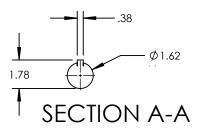
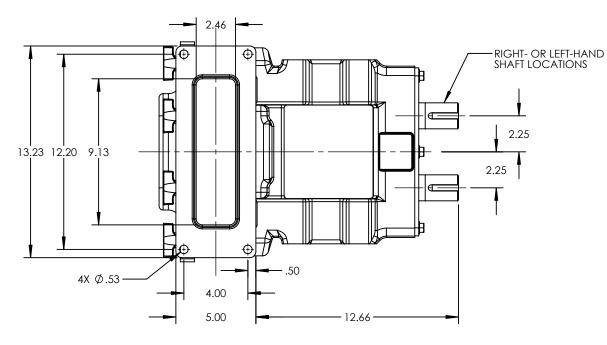
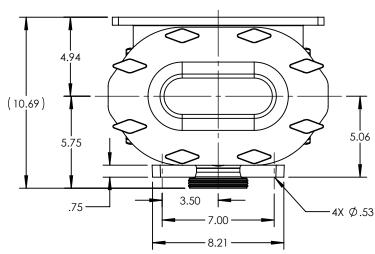
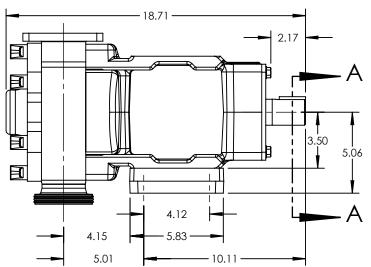
PUMP MODEL	TRA10-0640	
ORIENTATION	VERTICAL	
COVER	Standard	
INLET	RECTANGULAR FLANGE	
DISCHARGE	2.50 INCH DIN 11851	
SPECIALS	NONE	









NOTES: THIS IS NOT A CERTIFIED DRAWING. USE FOR GENERAL INSTALLATION ONLY.

STATE	Released	06/22/2022	DIMENSIONS ARE IN INCHES
DRAWN	jgerbig	9/30/2016	PROJECT:
CHECKED	CJM	06/22/2022	WAS:



THIS DRAWING IS THE PROPERTY OF VIKING PUMP, INC. AND IS PROPRIETARY IN GENERAL AND DETAIL, IT SHALL NOT BE COPIED OR ITS CONTENTS REVEALED TO OUTSIDE PARTIES WITHOUT THE WRITTEN CONSENT OF VIKING PUMP, INC.

3D

DWG. NO.

SHEET 1 OF 1

REV. B.1

TRA10-0640-004

06/22/2022