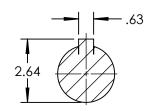
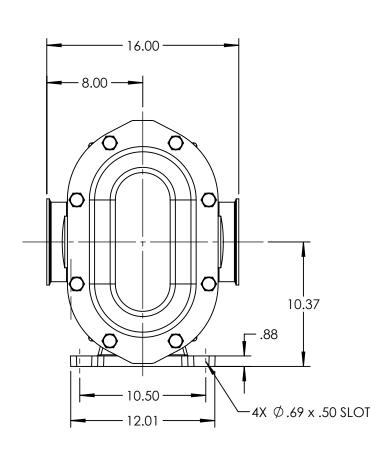
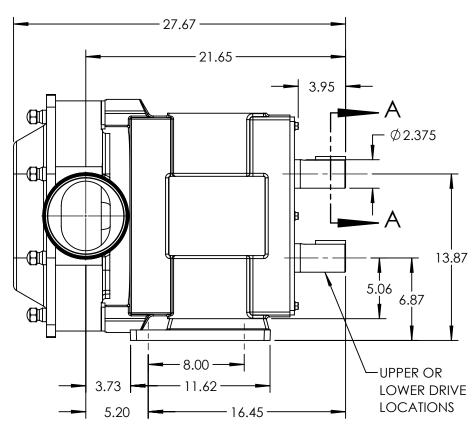
PUMP MODEL	TRA20-3200	
ORIENTATION	HORIZONTAL	
COVER	STANDARD	
INLET	6.0" TRI-CLAMP, SCHEDULE 5	
DISCHARGE	6.0" TRI-CLAMP, SCHEDULE 5	
SPECIALS	NONE	



SECTION A-A SCALE 1:4





## NOTES:

1. THIS IS NOT A CERTIFIED DRAWING. USE FOR GENERAL INSTALLATION ONLY.

STATE	Released	05/19/2022	DIMENSIONS ARE IN INCHES
DRAWN	tpasalic	4/19/2022	PROJECT:
CHECKED	CJM	05/19/2022	WAS:



THIS DRAWING IS THE PROPERTY OF VIKING PUMP, INC. AND IS PROPRIETARY IN GENERAL AND DETAIL. IT SHALL NOT BE COPIED OR ITS CONTENTS REVEALED TO OUTSIDE PARTIES WITHOUT THE WRITTEN CONSENT OF VIKING PUMP, INC.

3D

DWG. NO. SHER

SHEET 1 OF 1 REV. B.0

05/19/2022