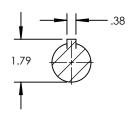
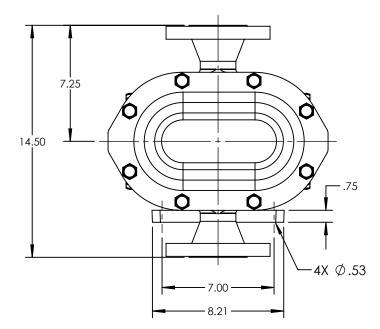
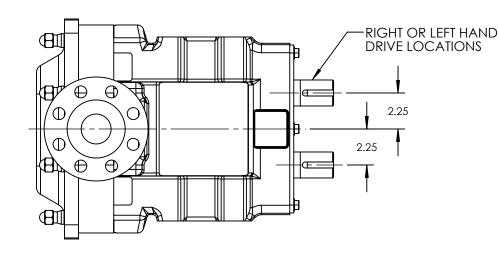
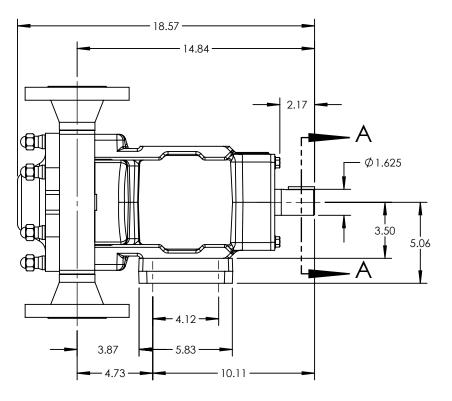
PUMP MODEL	TRA20-0450		
ORIENTATION	VERTICAL		
COVER	STANDARD		
INLET	2.0" ANSI CLASS 300 FLANGES		
DISCHARGE	2.0" ANSI CLASS 300 FLANGES		
SPECIALS	NONE		



SECTION A-A SCALE 1:4







## **NOTES:**

1. THIS IS NOT A CERTIFIED DRAWING. USE FOR GENERAL INSTALLATION ONLY.

STATE	Released	02/16/2024	DIMENSIONS ARE IN INCHES
DRAWN	jgerbig	10/26/2018	PROJECT:
CHECKED	MEW	02/15/2024	WAS:



VIKING PUMP, INC.
A Unit of IDEX Corporation
Ceder Folis, A 50613 U.S.A.
VIKINGPUMP.COM

THIS DRAWNING IS THE!
VIKING PUMP, INC. AND
IN ISENERAL AND DETAIL.
OPIED OR ITS CONTENTS
OUTSIDE PARTIES WITHOU
CONSENT OF VIKING F

THIS DRAWING IS THE PROPERTY OF VIKING PUMP, INC. AND IS PROPRIETARY IN GENERAL AND DETAIL. IT SHALL NOT BE COPIED OR ITS CONTENTS REVEALED TO OUTSIDE PARTIES WITHOUT THE WRITTEN CONSENT OF VIKING PUMP, INC.

3D

DWG. NO. SH

SHEET 1 OF 1 REV. C.0

TRA20-0450-007

02/16/2024