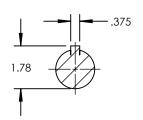
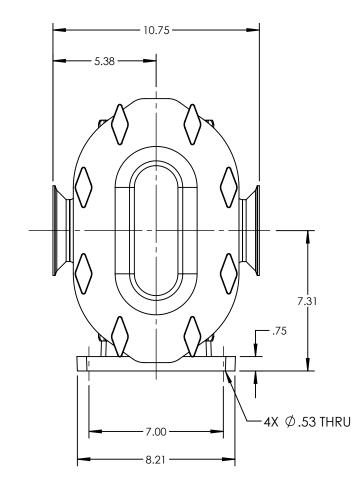
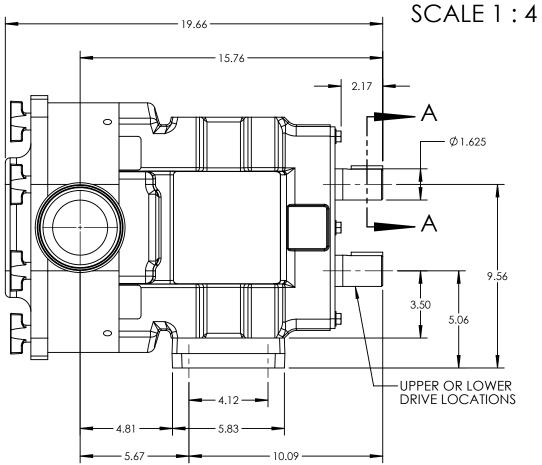
PUMP MODEL	TRA10-1300	
ORIENTATION	n horizontal	
COVER	STANDARD	
INLET	4.0" TRI-CLAMP	
DISCHARGE	4.0" TRI-CLAMP	
SPECIALS	NONE	



SECTION A-A





NOTES:

1. THIS IS NOT A CERTIFIED DRAWING. USE FOR GENERAL INSTALLATION ONLY.

STATE	Released	04/20/2022	DIMENSIONS ARE IN INCHES
DRAWN	jgerbig	6/11/2015	PROJECT:
CHECKED	CJM	04/20/2022	WAS:



THIS DRAWING IS THE PROPERTY OF VIKING PUMP, INC. AND IS PROPRIETARY IN GENERAL AND DETAIL, IT SHALL NOT BE COPIED OR ITS CONTENTS REVEALED TO OUTSIDE PARTIES WITHOUT THE WRITTEN CONSENT OF VIKING PUMP, INC.

3D

DWG. NO.

SHEET 1 OF 1

TRA10-1300-029

REV. A.1

04/20/2022