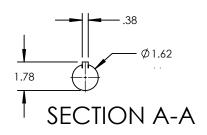
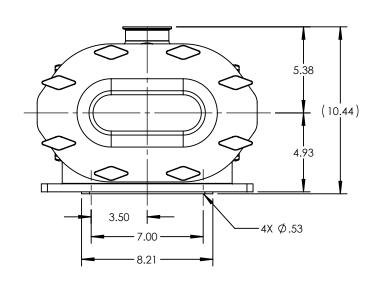
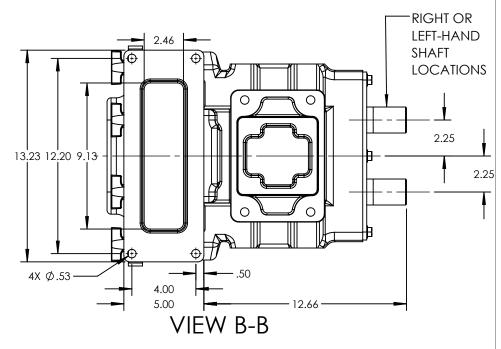
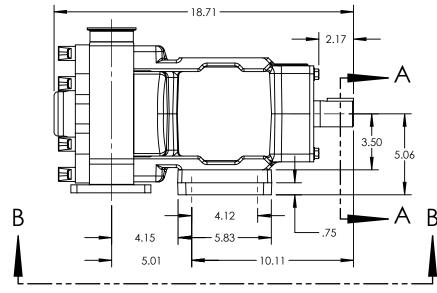
PUMP MODEL	TRA10-0640				
ORIENTATION	VERTICAL STANDARD RECTANGULAR FLANGE (BOTTOM)				
COVER					
INLET					
DISCHARGE	2.5" TRI-CLAMP				
SPECIALS	NONE				









NOTES: THIS IS NOT A CERTIFIED DRAWING, USE FOR GENERAL INSTALLATION ONLY.

STATE	Released	04/20/2022	DIMENSIONS ARE IN INCHES	VIKING		THIS DRAWING IS THE PROPERTY OF VIKING PUMP, INC. AND IS PROPRIETARY IN GENERAL AND DETAIL. IT SHALL NOT BE		DWG. NO.	SHEET 1 OF 1	REV. A.1
DRAWN	jgerbig	4/15/2016			Cedar Falls, IA 50613 U.S.A.	COPIED OR ITS CONTENTS REVEALED TO OUTSIDE PARTIES WITHOUT THE WRITTEN	3D	TRA10-0640	)-013	0.4.00.10000
CHECKED	CJM	04/20/2022	WAS:	<b>PUMP</b> °	VIKINGPUMP.COM	CONSENT OF VIKING PUMP, INC.		TRATU-0640	7-013	04/20/2022