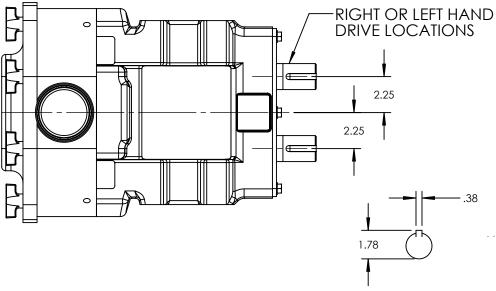
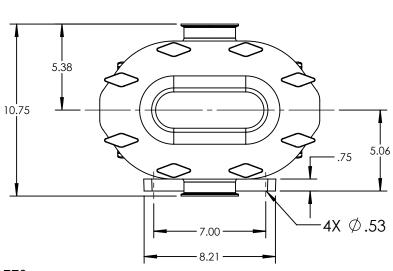
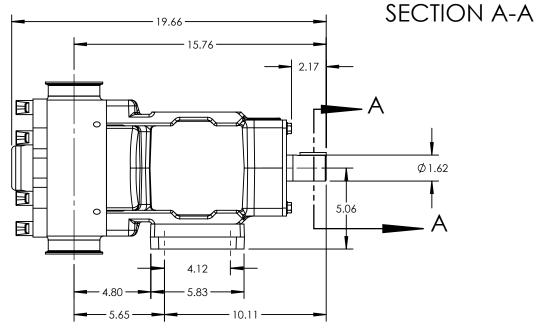
PUMP MODEL	TRA10-1300	
ORIENTATION	VERTICAL	
COVER	STANDARD	
INLET	3.0" TRI-CLAMP	
DISCHARGE	3.0" TRI-CLAMP	
SPECIALS	NONE	
	,	







NOTES:

1. THIS IS NOT A CERTIFIED DRAWING. USE FOR GENERAL INSTALLATION ONLY.

STATE	Released	04/20/2022	DIMENSIONS ARE IN INCHES
DRAWN	cneff	10/23/2013	PROJECT:
CHECKED	CJM	04/20/2022	WAS:



VIKING PUMP, INC.
A Unit of IDEX Corporation
Cedar Falis, Ia 50613 U.S.A.
VIKINGPUMP.COM

THIS DRAWING IS TH
VIKING PUMP, INC. A
IN GENERAL AND DETA
COPIED OR ITS CONTI
OUTSIDE PARTIES WITH
CONSENT OF VIKIN

THIS DRAWING IS THE PROPERTY OF VIKING PUMP, INC. AND IS PROPRIETARY IN GENERAL AND DETIAL. IT SHALL NOT BE COPIED OR ITS CONTENTS REVEALED TO OUTSIDE PARTIES WITHOUT THE WRITTEN CONSENT OF VIKING PUMP, INC.

3D

DWG. NO.

SHEET 1 OF 1

REV. B.1

TRA10-1300-002

04/20/2022