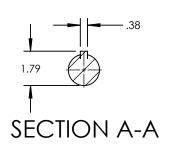
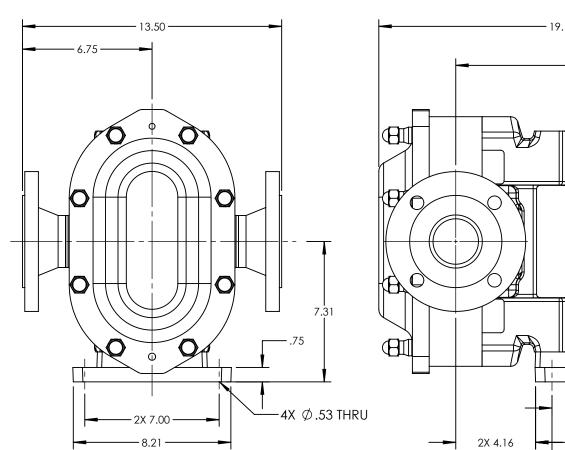
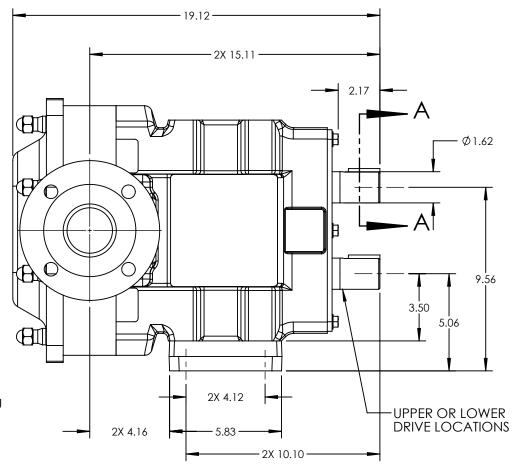
PUMP MODEL	TRA20-0600	
ORIENTATION	HORIZONTAL	
COVER TYPE	STANDARD	
INLET 2.5" DIN 2633		
DISCHARGE	2.5" DIN 2633	
SPECIALS	NONE	







NOTES:

1. THIS IS NOT A CERTIFIED DRAWING. USE FOR GENERAL INSTALLATION ONLY.

STATE	Released	02/16/2024	DIMENSIONS ARE IN INCHES
DRAWN	jgerbig	3/31/2016	PROJECT:
CHECKED	MEW	02/15/2024	WAS:



THIS DRAWING IS THE PROPERTY OF VIKING PUMP, INC. AND IS PROPRIETARY IN GENERAL AND DETAIL. IT SHALL NOT BE COPIED OR ITS CONTENTS REVEALED TO OUTSIDE PARTIES WITHOUT THE WRITTEN CONSENT OF VIKING PUMP, INC.

3D

DWG. NO.

SHEET 1 OF 1

TRA20-0600-025

REV. B.O

02/16/2024