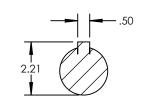
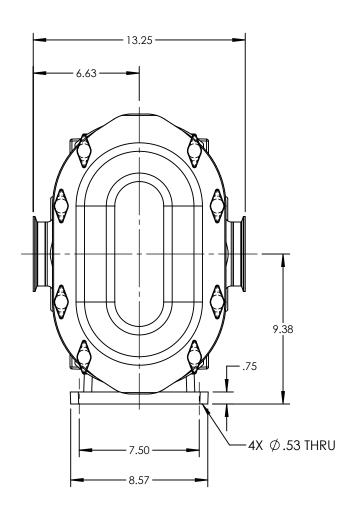
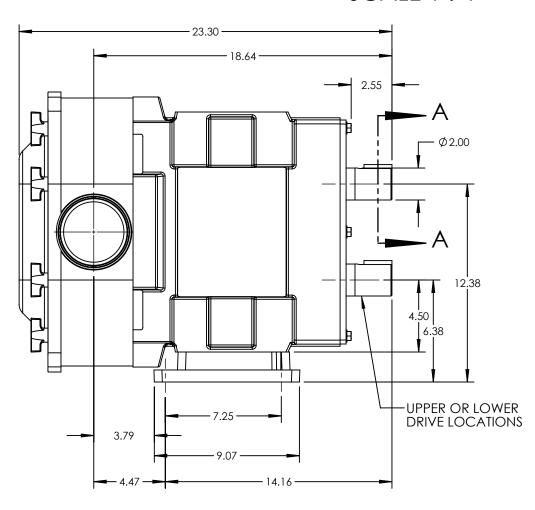
PUMP MODEL	TRA10-2200		
ORIENTATION	HORIZONTAL		
COVER TYPE	STANDARD		
INLET	4.0" TRI-CLAMP		
DISCHARGE	4.0" TRI-CLAMP		
SPECIALS	NONE		



SECTION A-A SCALE 1:4





NOTES:

1. THIS IS NOT A CERTIFIED DRAWING. USE FOR GENERAL INSTALLATION ONLY.

STATE	Released	04/20/2022	DIMENSIONS ARE IN INCHES
DRAWN	cneff	10/8/2013	PROJECT:
CHECKED	CJM	04/20/2022	WAS:



THIS DRAWING IS THE PROPERTY OF VIKING PUMP, INC. AND IS PROPRIETARY IN GENERAL AND DETAIL. IT SHALL HOT BE COPIED OR ITS CONTENTS REVEALED TO OUTSIDE PARTIES WITHOUT THE WRITTEN CONSENT OF VIKING PUMP, INC.

3D

DWG. NO.

SHEET 1 OF 1

04/20/2022

REV. A.1

TRA10-2200-018