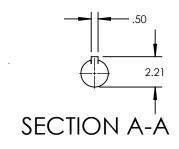
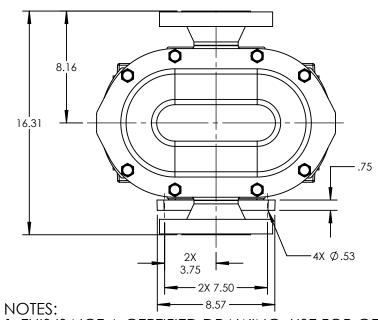
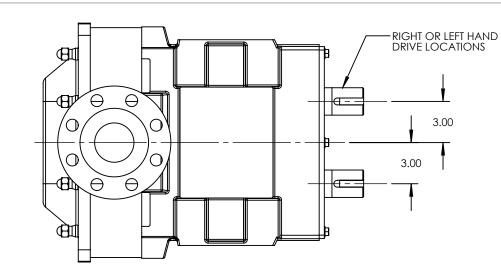
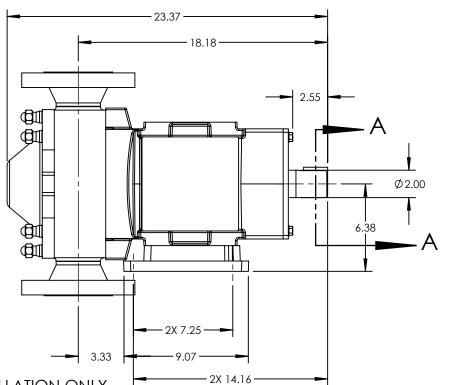
PUMP MODEL	TRA20-1800
ORIENTATION	VERTICAL
COVER	STANDARD
INLET	3.0" ANSI CLASS 300 FLANGE
DISCHARGE	3.0" ANSI CLASS 300 FLANGE
SPECIALS	NONE









1. THIS IS NOT A CERTIFIED DRAWING. USE FOR GENERAL INSTALLATION ONLY.

STATE	Released	02/15/2024	DIMENSIONS ARE IN INCHES	
DRAWN	jgerbig	10/26/2018	PROJECT:	
CHECKED	MEW	02/15/2024	WAS:	



VIKING PUMP, INC. A Unit of IDEX Corporation Cedar Falls, IA 50613 U.S.A.

THIS DRAWING IS THE PROPERTY OF VIKING PUMP, INC. AND IS PROPRIETARY IN GENERAL AND DETAIL. IT SHALL NOT BE COPIED OR ITS CONTENTS REVEALED TO OUTSIDE PARTIES WITHOUT THE WRITTEN CONSENT OF VIKING PUMP, INC.

DWG. NO. TRA20-1800-006

SHEET 1 OF 1

REV. C.0

02/15/2024