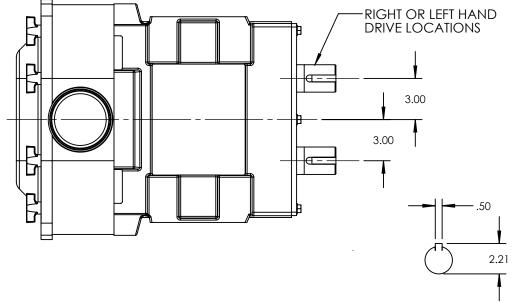
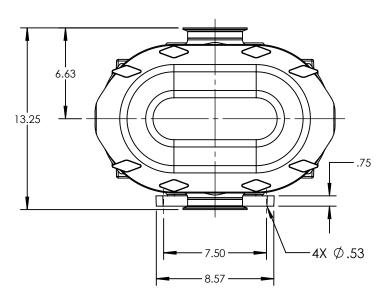
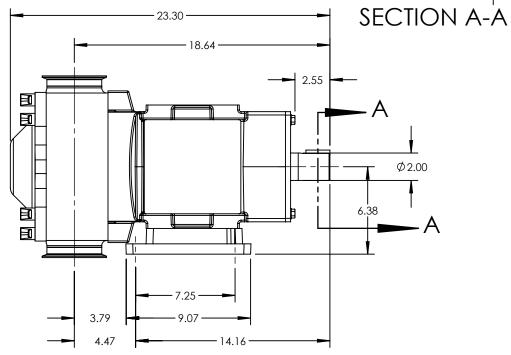
PUMP MODEL	TRA20-2200	
ORIENTATION	VERTICAL	
COVER	STANDARD	
INLET	4.0" TRI-CLAMP	
DISCHARGE	4.0" TRI-CLAMP	
SPECIALS	NONE	
T -		







NOTES:

1. THIS IS NOT A CERTIFIED DRAWING. USE FOR GENERAL INSTALLATION ONLY.

STATE	Released	05/19/2022	DIMENSIONS ARE IN INCHES
DRAWN	cneff	12/19/2013	PROJECT:
CHECKED	CJM	05/19/2022	WAS:

VIKING PUMP, INC. A Unit of IDEX Corporation Cedor Falts, IA 50613 U.S.A. VIKINGPUMP.COM THIS DRAWING IS THE PROPERTY OF VIKING PUMP, INC. AND IS PROPRIETARY IN GENERAL AND DETAIL, IT SHALL NOT BE COPIED OR ITS CONTENTS REVEALED TO OUTSIDE PARTIES WITHOUT THE WRITTEN CONSENT OF VIKING PUMP, INC.

3D

DWG. NO. SH

SHEET 1 OF 1 REV. B.1

TRA20-2200-009

05/19/2022