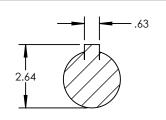
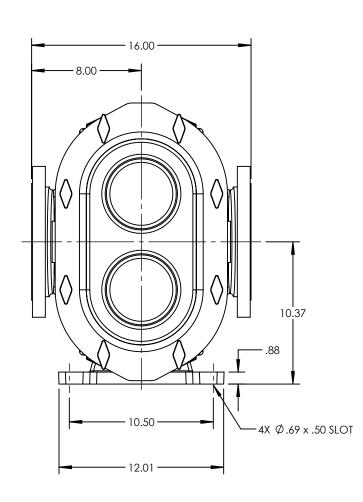
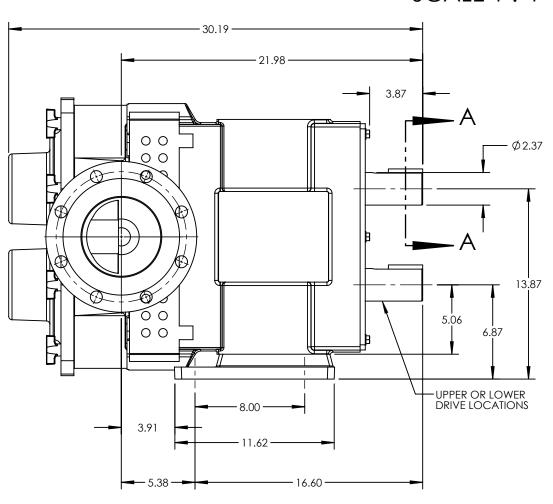
PUUMP MODEL	TRA10-3200	
ORIENTATION	HORIZONTAL	
COVER TYPE	STANDARD	
INLET	6.0" ANSI/ASA CLASS 150 RF FLANGE	
DISCHARGE	6.0" ANSI/ASA CLASS 150 RF FLANGE	
SPECIALS	NONE	



SECTION A-A SCALE 1:4





NOTES:

1. THIS IS NOT A CERTIFIED DRAWING. USE FOR GENERAL INSTALLATION ONLY.

STATE	Released	05/23/2024	DIMENSIONS ARE IN INCHES
DRAWN	cmihm	12/10/2012	PROJECT:
CHECKED	MEW	05/02/2024	WAS:



THIS DRAWING IS THE PROPERTY OF VIKING PUMP, INC. AND IS PROPRIETARY IN GENERAL AND DETAIL. IT SHALL NOT BE COPIED OR ITS CONTENTS REVEALED TO OUTSIDE PARTIES WITHOUT THE WRITTEN CONSENT OF VIKING PUMP, INC.

3D

DWG. NO.

SHEET 1 OF 1

REV. C.0

TRA10-3200-002

05/23/2024