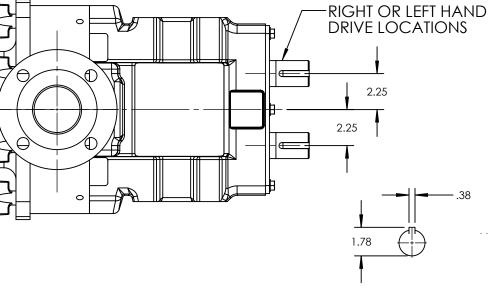
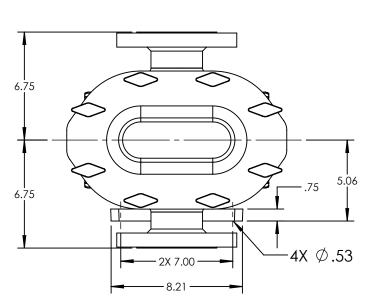
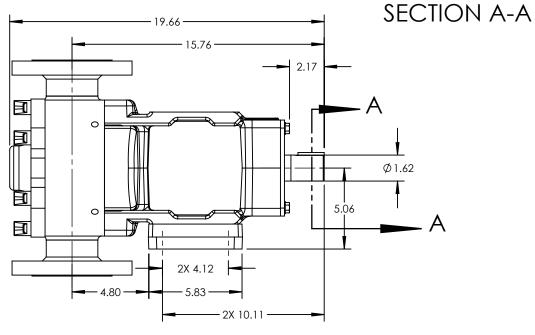
PUMP MODEL	TRA10-1300	
ORIENTATION	VERTICAL	
COVER	Standard	
INLET 3.0" ANSI CLASS 1.		
DISCHARGE	3.0" ANSI CLASS 150	
SPECIALS	NONE	







NOTES:

1. THIS IS NOT A CERTIFIED DRAWING. USE FOR GENERAL INSTALLATION ONLY.

STATE	Released	04/11/2024	DIMENSIONS ARE IN INCHES
DRAWN	jgerbig	1/16/2015	PROJECT:
CHECKED	MEW	04/09/2024	WAS:



VIKING PUMP, INC. A Unit of IDEX Corporation Cedar Falls, IA 50613 U.S.A. VIKINGPUMP.COM

THIS DRAWING IS THE PROPERTY OF VIKING PUMP, INC. AND IS PROPRIETARY IN GENERAL AND DETAIL. IT SHALL NOT BE COPIED OR ITS CONTENTS REVEALED TO OUTSIDE PARTIES WITHOUT THE WRITTEN CONSENT OF VIKING PUMP, INC.

3D

DWG. NO.

SHEET 1 OF 1

TRA10-1300-024

REV. B.O

04/11/2024