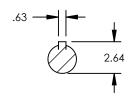
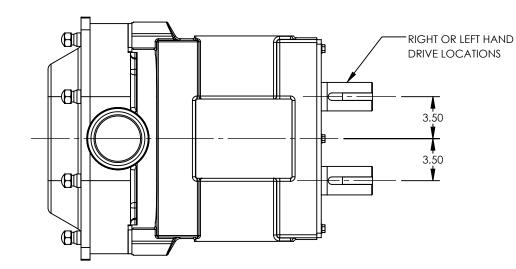
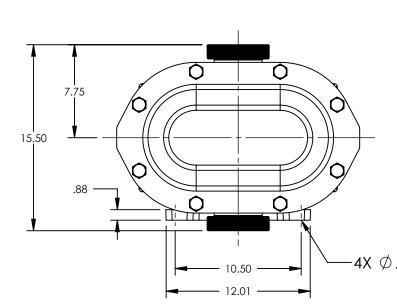
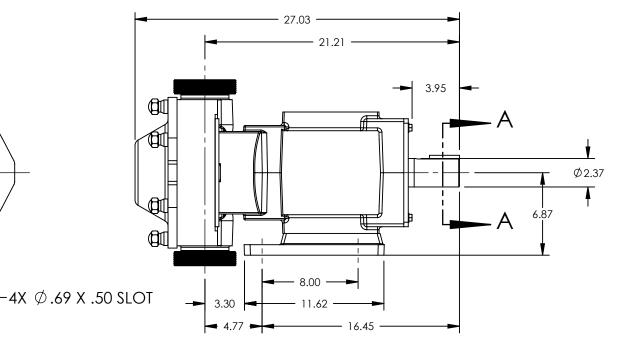
PUMP MODEL	TRA20-2100 VERTICAL STANDARD 4.0 INCH SMS				
ORIENTATION					
COVER					
INLET					
DISCHARGE	4.0 INCH SMS				
SPECIALS	NONE				



SECTION A-A







NOTES:

1. THIS IS NOT A CERTIFIED DRAWING. USE FOR GENERAL INSTALLATION ONLY.

STATE	Released	01/22/2021	DIMENSIONS ARE IN	wright <i>flow</i>	Wrightflow Technologies, A Unit of IDEX Corporation Cedar Falls, IA 50613 U.S.A.	THIS DRAWING IS THE PROPERTY OF WRIGHTFLOW TECHNOLOGIES AND IS PROPRIETARY IN GENERAL AND DETAIL. IT	^	DWG. NO.	SHEET 1 OF 1	REV. A.0
DRAWN	MWerning	1/21/2021	PROJECT:	TECHNOLOGIES	Eastborne, East Sussex, BN23 6PT UK	SHALL NOT BE COPIED OR ITS CONTENTS REVEALED TO OUTSIDE PARTIES WITHOUT	3D	TRA20-2100)-009	01/00/0001
CHECKED	CJM	01/22/2021	WAS:	TECHNOLOGIES		THE WRITTEN CONSENT OF WRIGHTFLOW TECHNOLOGIES		INAZU-Z I UU	J-007	01/22/2021
		•	•			-		•		