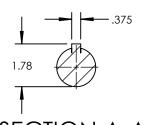
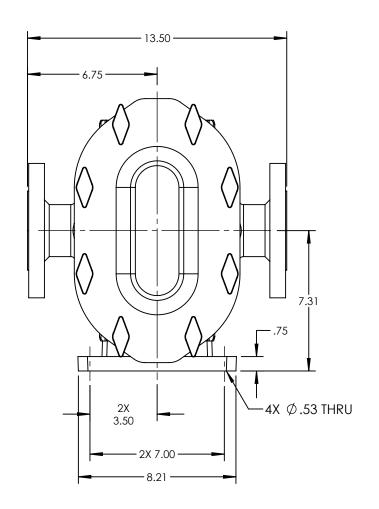
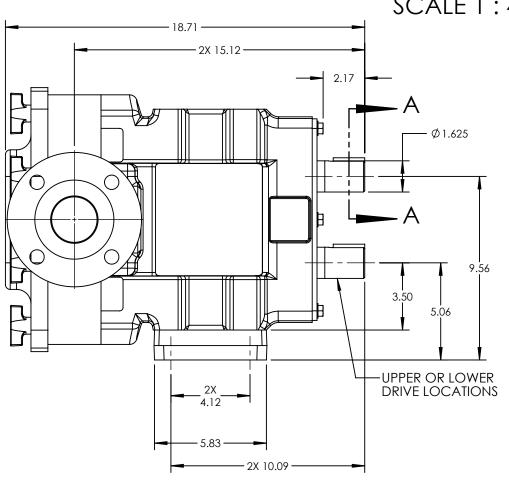
PUMP MODEL	TRA10-0600	
ORIENTATION	HORIZONTAL	
COVER	STANDARD	
INLET	2.5" ANSI CLASS 150 RF FLANGE	
DISCHARGE	2.5" ANSI CLASS 150 RF FLANGE	
SPECIALS	NONE	



**SECTION A-A** 

SCALE 1:4





## NOTES:

THIS IS NOT A CERTIFIED DRAWING. USE FOR GENERAL INSTALLATION ONLY.

STATE	Released	04/05/2024	DIMENSIONS ARE IN INCHES
DRAWN	cneff	3/11/2014	PROJECT:
CHECKED	MEW	04/02/2024	WAS:



VIKING PUMP, INC. A Unit of IDEX Corporation Cedar Falls, IA 50613 U.S.A. VIKINGPUMP.COM

THIS DRAWING IS THE PROPERTY OF VIKING PUMP, INC. AND IS PROPRIETARY IN GENERAL AND DETAIL. IT SHALL NOT BE COPIED OR ITS CONTENTS REVEALED TO OUTSIDE PARTIES WITHOUT THE WRITTEN CONSENT OF VIKING PUMP, INC.

DWG. NO. TRA10-0600-033

SHEET 1 OF 1

REV. B.O

04/05/2024