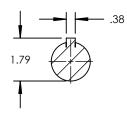
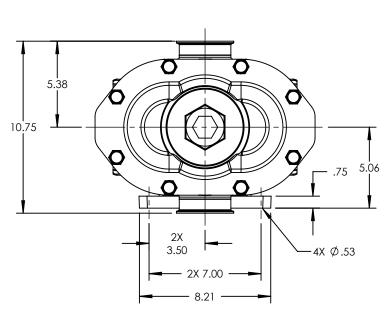
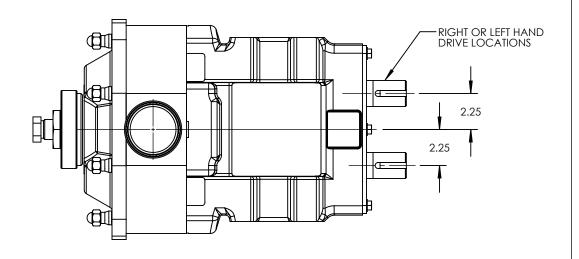
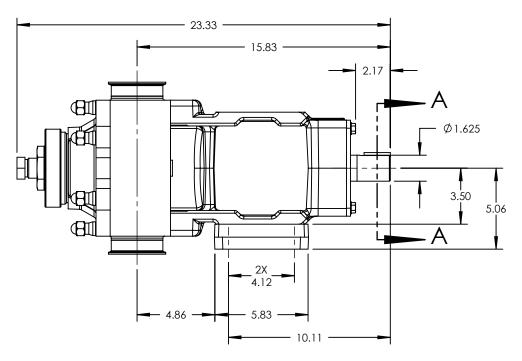
PUMP MODEL	TRA20-1300				
ORIENTATION	VERTICAL				
COVER	VENTED				
INLET	3.0" TRI-CLAMP				
DISCHARGE	3.0" TRI-CLAMP				
SPECIALS	NONE				



SECTION A-A SCALE 1:4







## **NOTES:**

1. THIS IS NOT A CERTIFIED DRAWING. USE FOR GENERAL INSTALLATION ONLY.

STATE	Check	07/18/2014	DIMENSIONS ARE IN INCHES	A Unit of IDEA Corporation Cedar Falls, IA 50613 U.S.A.	THIS DRAWING IS THE PROPERTY OF WRIGHTFLOW TECHNOLOGIES AND IS PROPRIETARY IN GENERAL AND DETAIL IT	<u> </u>	DWG. NO.	SHEET 1 OF 2	REV. A.0
DRAWN	cneff	7/18/2014	DDO IECT:	TECHNOLOGIES	SHALL NOT BE COPIED OR ITS CONTENTS	3D		00 015	
CHECKED	-	-	WAS:	TECHNOLOGIES	THE WRITTEN CONSENT OF WRIGHTFLOW TECHNOLOGIES		TRA20-13	00-013	

