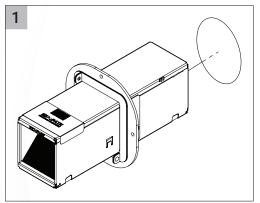
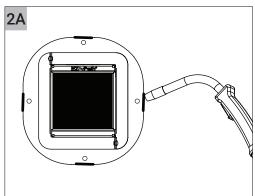
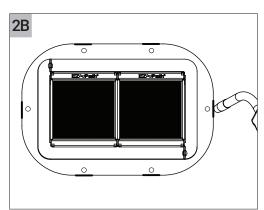


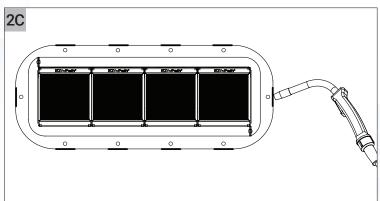
MDM400K MDM400L MDM400M

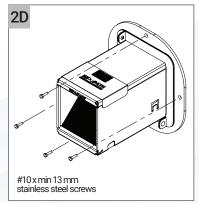
MDM400 Solid, Centered Plate - Deck or Bulkhead Installation

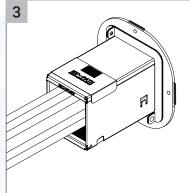










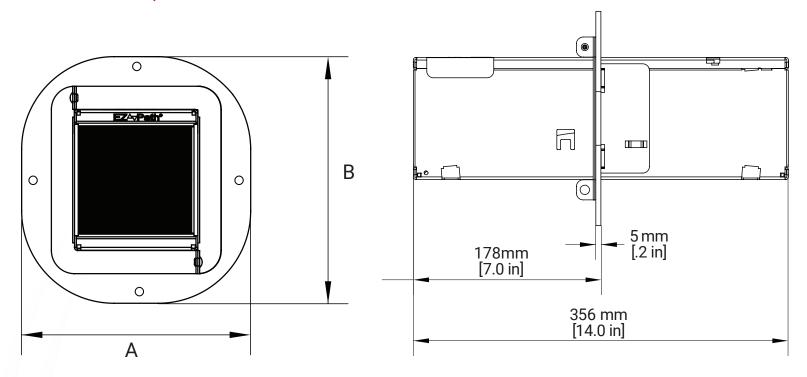


Note: Please refer to Type Approval Certificates for insulation requirements and maximum opening dimensions.





MDM400 Solid, Centered Plate - Transit Dimensions



TRANSIT DIMENSIONS				
Catalog Number	(A)		(B)	
	mm	in	mm	in
MDM400K	189	7.4	203	8.0
MDM400L	290	11.4	203	8.0
MDM400M	495	19.5	203	8.0

Note: Please refer to Type Approval Certificates for insulation requirements and maximum opening dimensions.

