# YOUR FUTURE Your way

TRANSAMERICA STRUCTURED INDEX ADVANTAGE<sup>®</sup> ANNUITY

Annuities issued in all states except New York by Transamerica Life Insurance Company, Cedar Rapids, Iowa. Annuities are underwritten and distributed by Transamerica Capital, Inc., 1801 California St., Suite 5200, Denver, CO 80202, FINRA member. References to Transamerica may pertain to one or all of these companies.

INVESTMENT AND INSURANCE PRODUCTS ARE: • NOT FDIC INSURED • NOT INSURED BY ANY FEDERAL GOVERNMENT AGENCY • NOT A DEPOSIT OR OTHER OBLIGATION OF, OR GUARANTEED BY, THE BANK OR ANY OF ITS AFFILIATES • SUBJECT TO INVESTMENT RISKS, INCLUDING POSSIBLE LOSS OF THE PRINCIPAL AMOUNT INVESTED

**TRANSAMERICA**<sup>®</sup>

### A SIMPLE AND FLEXIBLE SOLUTION Designed for today

Are you seeking an innovative way to grow your portfolio amid today's volatile markets, high inflation, and high-fee investments? The *Transamerica Structured Index Advantage Annuity* offers growth potential and investment protection in a cost-effective solution to help make your financial future more predictable, so you can live your best life.



#### **UPSIDE POTENTIAL**

Take advantage of tax-deferred growth opportunities through a diverse range of Indexes, including the S&P 500<sup>®</sup> and others available through Transamerica.

#### DOWNSIDE PROTECTION

Built with buffers to protect the principal you invest from negative market performance, so you can feel better about staying invested no matter what the markets do.





Strategies with no explicit fees keep more of your money working for you.



The *Transamerica Structured Index Advantage Annuity* is a registered index-linked annuity that offers a distinctive combination of benefits you can tailor to meet specific needs. Take advantage of opportunities for tax-deferred investment growth and optional enhanced crediting strategies.



### In short, take control of your investing, and prepare for *your* future, *your* way.

If you invest in an Index Account Option, the Index Account Option's Downside Protection may not fully protect you from loss. Your losses could be significant. When you invest in an Index Account Option, the upside potential of your investment may be limited by its Growth Opportunity Type.

## **LESSONS FROM HISTORY**

Markets will go up and down over the average investor's life. The challenge is to weather the bad times so you can take advantage of the good and help grow your portfolio.

| HISTORICAL PERFORMANCE OF S&P 500 <sup>®</sup><br>Based on 6-year rolling allocation from 1/1/1980–12/22/2022 |             |  |
|---|-------------|--|
| Average Return  | 75.3%       |  |
| Percentage of time you would have avoided market loss with a 10% buffer                                       | <b>97</b> % |  |
| Percentage of time you would have avoided market loss with a 20% buffer                                       | 100%        |  |


HISTORICAL PERFORMANCE OF S&P 500®<br/>Based on 2-year rolling allocation from 1/1/1980-12/22/2022Average Return21.5%Percentage of time you would have avoided market loss<br/>with a 10% buffer90%Percentage of time you would have avoided market loss<br/>with a 15% buffer95%

| HISTORICAL PERFORMANCE OF S&P 500 <sup>®</sup><br>Based on 1-year rolling allocation from 1/1/1980-12/22/2022 |       |  |
|---|-------|--|
| Average Return  | 10.2% |  |
| Percentage of time you would have avoided market loss with a 10% buffer                                       | 88%   |  |
| Percentage of time you would have avoided market loss with a 15% buffer                                       | 92%   |  |

Historical returns are hypothetical. Past performance does not guarantee future results.

Outcomes were based on our allocation dates of the 1<sup>st</sup>, 8<sup>th</sup>, 15<sup>th</sup>, and 22<sup>nd</sup>. A simple average of a series of returns generated over a given period of time. Returns are price return only and exclude dividends.

Historically, equity indexes have posted gains more often than losses, providing opportunities for investment growth. The *Transamerica Structured Index Advantage Annuity* offers the potential for the type of equity returns that historically the markets have attained by tracking the performance of a stock market Index. And for the risk-averse investor who wants those returns but is less willing to stay invested during down markets, the *Transamerica Structured Index Advantage Annuity* offers a buffer that provides a level of protection from market losses.



# **PUTTING IT ALL TOGETHER**

The *Transamerica Structured Index Advantage Annuity* provides flexibility that can help you tailor your strategy to meet your objectives. Consider these three easy steps to define your investment strategy.

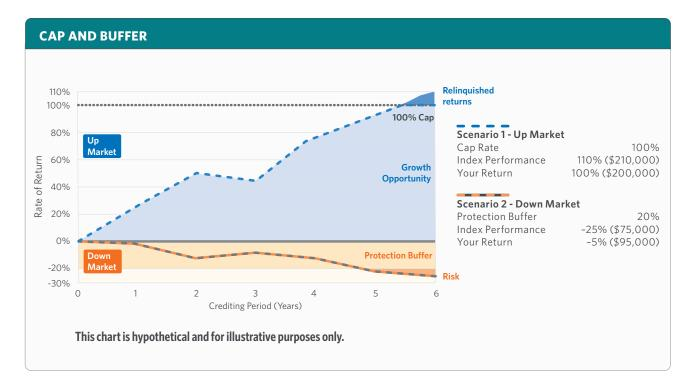
| STEP 1                       | <b>SELECT A CREDITING PERIOD</b><br>Choose how long you wish to invest — 1-, 2-, or 6-year Crediting Periods<br>— to find the timeframe and balance of performance opportunity and<br>protection that suits your objectives.  |
|------------------------------|---|
| STEP 2                       | <b>CHOOSE YOUR INDEX</b><br>Choose one or allocate to a range of Indexes, including the S&P 500 <sup>®</sup> , Fidelity<br>World Factor Leaders Index <sup>SM</sup> , iShares <sup>®</sup> U.S. Technology ETF, or iShares <sup>®</sup><br>Russell 2000 ETF. There's also a Fixed Account option that guarantees your<br>principal and offers a fixed rate of return. |
| STEP 3                       | <b>SET YOUR PROTECTION</b><br>Set a level of protection that can help guard against market downturns.<br>Choose between 10, 15, and 20% protection buffers.   |
| •                            | <b>CONSIDER YOUR OPTIONS</b><br>Optional strategies like Credit Advantage, Best Entry with Credit Advantage,<br>and the Return of Premium Death Benefit are options that, for an additional<br>fee, can help maximize your return or help protect principal for your<br>beneficiaries. A Best Entry strategy is also now available with no fee.                       |
| All guarantees, including op | tional benefits, are based on the claims-paying ability of the issuing insurance company.   |



# **GROWTH AND PROTECTION: WORKING TOGETHER**

#### **CAP GROWTH STRATEGY**

The Transamerica Structured Index Advantage Annuity lets you capture positive returns, up to a cap, by tracking the positive performance of a stock market Index. It also provides a level of protection, a buffer, if the Index Return is negative. Combined, they offer growth for your Index Account Option when markets perform well and protection when they don't.



This chart illustrates a sample up-market scenario, and the protection of a buffer in a sample down-market scenario. Each example illustrates \$100,000 invested in an Index tracking hypothetical performance over a six-year Crediting Period. This Index option strategy offers a 20% protection buffer to limit downside risk. This example also shows the impact of the 100% cap. The cap is the maximum amount the investment can earn during the Crediting Period.\*

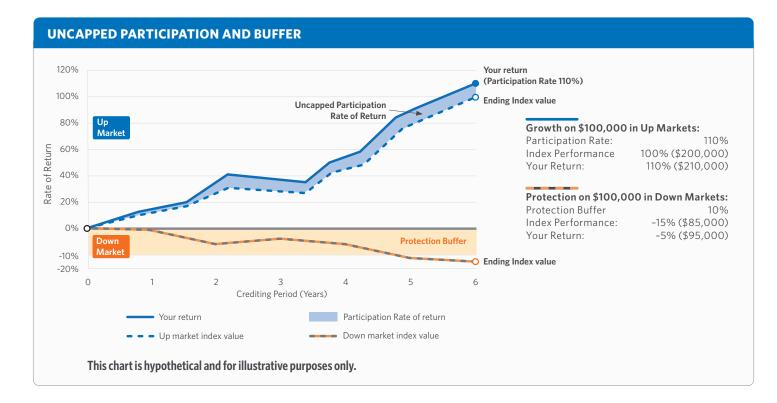


\* Cap rates may vary based on the Index, Crediting Period, and buffer chosen.

# ENHANCED CREDITING

#### **UNCAPPED PARTICIPATION GROWTH STRATEGY**

If you want the opportunity to access growth potential without sacrificing protection, consider our six-year Crediting Period Participation Growth strategy. It has the ability to offer higher than uncapped returns while still providing the protection and confidence of a downside buffer.



#### **HERE'S HOW IT WORKS**

At the end of the six-year Crediting Period we calculate your Index Account Option Value based on the beginning and ending Index Values. This calculation applies the Participation Rate or protection level (buffer) as applicable based on Index performance. The chart above show the change in a \$100,000 investment based on both an up market and down market scenario.

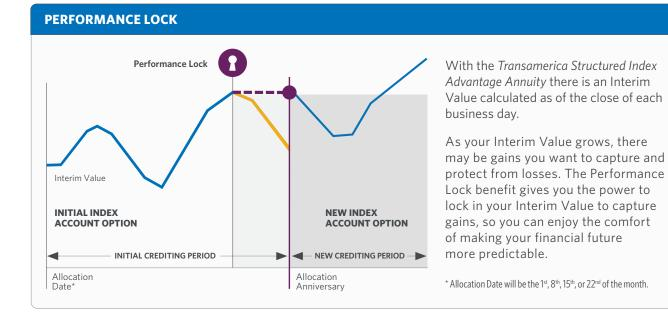
#### **CREDIT ADVANTAGE: INCREASE YOUR POTENTIAL UPSIDE**

If you are bullish about market performance during the Crediting Period you are considering, Credit Advantage will allow the potential to capture a higher return. By choosing an Index Account Option that offers Credit Advantage, available for an additional fee, you can boost your account's upside potential with increased cap and participation rates.



## **FLEXIBILITY AND CONTROL**

#### PERFORMANCE LOCK: TAKE THE EMOTION OUT OF INVESTING



#### **HOW IT WORKS**

The Performance Lock feature lets you lock in an Interim Value for no charge at any time before the end of your Crediting Period. You can either set-it and forget-it by selecting a predefined growth target at the beginning of your Crediting Period, or if you prefer, set it manually during your journey. It's your choice.

When the Performance Lock feature is triggered, you will not participate in additional gains or losses your chosen Index may receive until your next Allocation Anniversary. Following your Performance Lock, and prior to your next Allocation Anniversary, you will be able to choose any Index Account Option available without having to wait for your Crediting Period to end.\*\* What that means is you have the power to lock in gains at any time and the freedom to choose a new Index Account Option strategy if your goals or market outlook have changed.

# THE POWER TO CHOOSE

We offer a diverse range of Indexes designed to provide you opportunities for growth and protection for down markets, including some strategies that are exclusively available at Transamerica.

### CORE CREDITING STRATEGY OPTIONS



A diverse range of Indexes and ETFs covering different geographies, sectors, and investment objectives, designed to provide opportunities for growth.

| CREDITING<br>PERIOD | INDEXES   | PROTECTION<br>BUFFERS                             | GROWTH<br>OPPORTUNITY |     |
|---------------------|---|---|-----------------------|-----|
| S&P 500®            |   |   | 100/ 200/             | Сар |
| 6-Year              | Fidelity World Factor Leaders In  | 10%, 20%  |                       |     |
| 2-Year              | S&P 500 <sup>®</sup> iShares <sup>®</sup> Russell 2000 ETF  |   | 100/ 150/             | Car |
|                     | iShares® U.S. Technology ETF  | Fidelity World Factor Leaders Index <sup>SM</sup> | 10%, 15%              | Сар |
| 1                   | S&P 500®  | iShares <sup>®</sup> Russell 2000 ETF             | 100/ 150/             | Car |
| 1-Year              | iShares® U.S. Technology ETF Fidelity World Factor Leaders Index <sup>SM</sup> 10%, 15% Cap   |   |                       |     |
| Fixed Account       | Interest in a Fixed Account is credited daily based on a 1-year guaranteed fixed interest rate declared at the beginning of the Crediting Period. The minimum 1-year guaranteed interest rate is 0.25%. |   |                       |     |

### **CREDIT ADVANTAGE GROWTH OPPORTUNITY**

If you choose to track an Index Account Option that offers Credit Advantage, for an additional fee, you can boost your account's upside potential with increased cap or participation rates.

| CREDITING<br>PERIOD | INDEXES                         |   | PROTECTION<br>BUFFERS | GROWTH<br>OPPORTUNITY                              | CREDIT<br>ADVANTAGE | CREDIT<br>ADVANTAGE FEE |
|---------------------|---------------------------------|---|-----------------------|--|---------------------|-------------------------|
|                     | S&P 500®                        | iShares® Russell<br>2000 ETF                            |                       | Cap with Credit                                    |                     |                         |
| 2-Year              | iShares® U.S.<br>Technology ETF | Fidelity World<br>Factor Leaders<br>Index <sup>sm</sup> | 15%                   | Advantage  | $\checkmark$        | 1.25%                   |
| 6-Year              | S&P 500®                        | Fidelity World<br>Factor Leaders<br>Index <sup>sm</sup> | 15%                   | Uncapped<br>Participation with<br>Credit Advantage | $\checkmark$        | 1.25%                   |

### **BEST ENTRY CREDITING STRATEGY**

The Best Entry with Credit Advantage crediting strategy provides the ability to reset your Initial Index Value on any of the six monthly Observation Days within the first six months of your Crediting Period. The Best Entry (no fee) crediting strategy offers a reset opportunity within the first three months of your Crediting Period on any of the three monthly Observation Days. Observation days for both strategies are based on the Allocation Date of the policy. The Observation Day will be predetermined on the Allocation Date as the 1<sup>st</sup>, 8<sup>th</sup>, 15<sup>th</sup>, or 22<sup>nd</sup>, and will be the same day each month.

| CREDITING<br>PERIOD | INDEXES   | PROTECTION<br>BUFFERS | GROWTH<br>OPPORTUNITY        | CREDIT<br>ADVANTAGE | CREDIT<br>ADVANTAGE FEE |
|---------------------|---|-----------------------|------------------------------|---------------------|-------------------------|
| ( Veer              | S&P 500®  |                       | Best Entry                   |                     | 1.25%                   |
| 6-Year              | Fidelity World Factor Leaders Index <sup>SM</sup> | 10%                   | Cap with Credit<br>Advantage | v                   | 1.2370                  |
| 6-Year              | S&P 500®  | 100/                  | Best Entry<br>Cap            | N/A                 | No fee                  |
| (No Fee)            | Fidelity World Factor Leaders Index <sup>SM</sup> | 10%                   |                              |                     |                         |

Not all strategies are available in all states and firms.

# BUILDING ON A CENTURY OF TRUST

Helping to protect your financial future lies at the heart of everything we do. That means adapting to the times with innovative solutions designed to help you build a solid financial foundation. It means providing flexible strategies so you can prepare for the future with confidence. Just as we've done for more than 100 years.

The Transamerica companies are part of the Aegon group of companies. As an international life insurance, pension solutions, and asset management company based in the Netherlands, Aegon operates in over 20 markets in the Americas, Europe, and Asia.



### **By the numbers**<sup>\*</sup>

Top-five financial strength ratings from AM Best, Moody's, and S&P Global – but it is the trust that our customers give us every day that matters the most.

**10.8 MILLION** Transamerica

customers\*

>12.5 MILLION

Transamerica's total number of policies in force\*



Transamerica's revenue generating investments\* Aegon customers

**29.5 MILLION** 

worldwide\*

Aegon paid in customer claims, benefits, and plan withdrawals worldwide\*

### \$46.5+ billion

Transamerica paid in insurance, retirement, and annuity claims and benefits in 2022



Transamerica's claims processed\*



# **ADDITIONAL BENEFITS**

Choose the default policy value Death Benefit, or, for an additional fee, you can provide principal protection for your loved ones with the Return of Premium Death Benefit.

| Death Benefit Options |           |                        |   |  |
|-----------------------|-----------|------------------------|---|--|
| Default Death Benefit | lssue age | Enhanced Death Benefit | <b>Issue age 0-80</b>   |  |
| - Policy Value:       | 0-85      | - Return of Premium:   | Death Benefit fee: 0.05% (0-50), 0.15% (51-70), 0.50% (71-80). Return of Premium Death Benefit is a percentage of the Guaranteed Minimum Death Benefit base and is deducted at the end of each rider quarter. |  |

#### WITHDRAWAL OPTIONS WITHOUT SURRENDER CHARGES — ACCESS YOUR MONEY WHEN YOU NEED IT

The *Transamerica Structured Index Advantage Annuity* has a variety of ways to receive your withdrawals, intended to help you stay in control of your income. But we understand sometimes life happens and plans change. If an unforeseen situation arises and you need some of your money earlier than expected, you have options.

| SURRENDER CHARGE SCHEDULE<br>Based on years since each premium payment |   | 6-Year Surrender Charge:   Year 1 2 3 4 5 6 7+   8% 8% 7% 6% 5% 4% 0% |  |
|--|---|---|--|
| Withdrawal Amount  | The surrender charge-free amount each policy year is equal to 10% of the total premium payments, less any withdrawals taken in the same policy year. Earnings may be withdrawn free of surrender charges. Withdrawals from the Fixed Holding Account are not permitted until all other Account Options have been depleted of value. Minimum withdrawal amount is \$500. |   |  |
| Systematic Payout  | Monthly, quarterly, semiannual, or annual withdrawals (\$50 minimum)  |   |  |
| Nursing Care and<br>Terminal Condition                                 | After the policy issue date, you may withdraw all or part of the policy value if you or your spouse were to be confined to a hospital or nursing facility for 30 consecutive days or diagnosed with a terminal condition with less than one year to live (a minimum withdrawal of \$1,000 applies).   |   |  |
| Unemployment Waiver  | Allows for withdrawals from your policy under certain conditions due to termination, layoff, or other involuntary job loss. A \$5,000 minimum cash value is required at time of surrender. Minimum withdrawal of \$1,000.   |   |  |

Nursing Care and Terminal Condition and Unemployment Waiver may not be available in all states and may vary by state.

A withdrawal taken before the end of a Crediting Period for an Index Account Option will result in a negative adjustment to the Index Base for that Index Account Option. All guarantees, including optional benefits, are based on the claims-paying ability of the issuing insurance company.

#### **GLOSSARY OF KEY TERMS**

#### Allocation Anniversary:

The 12-month anniversary of an Index Account Option Allocation Date or any subsequent Allocation Anniversary

#### Allocation Date:

On the Allocation Date, the premiums held in the Fixed Holding Account will be allocated among the Allocation Account(s) according to your instructions.

#### **Best Entry Reset Maximum:**

The percentage that represents the maximum Initial Index Value change allowed for a reset

#### **Buffer:**

The negative Index performance that Transamerica absorbs over the duration of the period before applying any negative performance to your Index Account option

#### Cap Rate:

The maximum rate of interest that may be credited at the conclusion of the Crediting Period for a particular Index Account Option

#### **Best Entry Reset Threshold:**

The percentage that is compared to the lowest observed Index Value, as a percentage of the Initial Index Value at the beginning of the Crediting Period, to determine whether a reset of the Initial Index Value is applicable. This percentage is declared at the beginning of a Crediting Period.

#### **Crediting Period:**

The period of time following an allocation in which the current rates associated with the allocation will not change. It is also the period of time used to determine the Index Change and the corresponding interest to be credited.

#### **GLOSSARY OF KEY TERMS CONT.**

#### Index Account Option Value:

The value of the investment in an Index Account Option

#### Initial Index Value:

The value of an Index on the first day of the Crediting Period. If a reset occurs on any Observation Day, then this value will be changed to the greater of the lowest Index Value observed on any Observation Day or the Best Entry Reset Minimum Value.

#### Interim Value:

The value of the Index Account Option during the Crediting Period. The Interim Value is the amount available in the Index Account for withdrawals, surrender, or annuitization, to pay fees and charges, and payable upon death.

#### **Observation Day(s):**

The day(s), based on the Observation Frequency, on which Transamerica observes your Index Value to determine applicability of a reset of the Initial Index Value on the final Observation Day. The Initial Index Value may be reset to the lowest Index Value observed on any Observation Day.

#### **Observation Frequency:**

How often the Index Value is observed for determining applicability of a reset. This frequency is declared at the inception of a Crediting Period.

#### **Participation Rate:**

A Growth Opportunity Type. The percentage of the return from a particular Index Account Option that may be credited as interest at the conclusion of the Crediting Period.

#### Performance Lock:

A feature that allows you to lock in your current Interim Value. By locking in your current Interim Value, you will no longer be subject to any negative market performance nor will you participate in any future market growth. You can reinvest in a new Index Account Option or renew in the same Index Account Option on the next Allocation Anniversary.

#### **IMPORTANT INFORMATION**

The Policy is designed primarily for investors who expect to remain invested in an Allocation Account until the end of its Crediting Period and may be appropriate for you if you have a long investment time horizon. This Policy is not designed for people who expect to take early or frequent withdrawals.

A current prospectus for this product should either precede or accompany this material. Before investing, consider the investment objectives, risks, charges and expenses carefully before investing. Go to transamerica.com for prospectuses containing this and other information. Please read carefully.

All guarantees, including optional benefits, are based on the claims-paying ability of the issuing insurance company.

Registered Index-linked Annuities are long-term, tax-deferred vehicles designed for retirement purposes and are not for everyone. They are subject to possible loss of principal and earnings due to market fluctuation, investment risks as a result of fees and charges under the policy including surrender charges, other transaction charges, and periodic charges.

When you exercise the Performance Lock, your Interim Value will be "locked-in" (less any remaining Credit Advantage fees and any other applicable charges) and your investment will be transferred to a holding account (Performance Lock Account) until the next anniversary of the Crediting Period. While in the holding account, you will be credited compound interest daily based on the annual interest rate in effect on that day and will be reduced on a dollar-for-dollar basis for any fees, charges, or withdrawals deducted from the Performance Lock Account. If you exercise Performance Lock when the Interim Value is lower than your initial investment, you may be "locking-in" a loss.

The maximum annuity commencement date is generally the annuitant's age 99. Withdrawals of taxable amounts are subject to ordinary income tax and may be subject to a 10% additional federal tax if withdrawn before age 59%.

Withdrawals reduce the policy value, death benefit and other annuity values. At the end of a Crediting Period for an Allocation Account, you may choose to reinvest in the same Allocation Account or transfer the Policy Value into another Allocation Account. Growth Opportunity Rates may be higher or lower upon renewal.

Transamerica reserves the right to add or remove any index and/or Index Account Option(s). Not all Indexes and/or Index Account Option(s) will be available at all times. Please consult with your financial professional or the prospectus.

Neither Transamerica nor its agents or representatives may provide tax, investment, or legal advice. Anyone to whom this material is promoted, marketed, or

recommended should consult with and rely on their own independent tax and legal professionals and financial professional regarding their particular situation and the concepts presented herein.

The policy may be referred to as a variable annuity, or modified guaranteed annuity in some states.

Not available in Missouri, New York or Oregon.

All policies, riders, and forms may vary by state and may not be available in all states. TPVA1400-0720, TPVA14FL-0720 (SC), TRIA1000-R0821, TRIA1300-0720, TRIA13FL-0720, TRMD1400-R0821, TRMD14FL-R0821 (SC), TRIA1200-R0821, TRIA12FL-R0821, TRIA1400-0821, TRIA14FL-0821, TRIA1100-0720, TRIA11FL-0720.

#### **INDEX DISCLOSURES**

#### S&P<sup>®</sup> 500 Index

The S&P 500<sup>®</sup> Index is a product of S&P Dow Jones Indices LLC ("SPDJI"), and has been licensed for use by Transamerica Life Insurance Company (TLIC). Standard & Poor's®, S&P®, and S&P 500<sup>®</sup> are registered trademarks of Standard & Poor's Financial Services LLC ("S&P"); Dow Jones<sup>®</sup> is a registered trademark of Dow Jones Trademark Holdings LLC ("Dow Jones"); and these trademarks have been licensed for use by SPDJI and sublicensed for certain purposes by TLIC. Transamerica Structured Index Advantage® Annuity is not sponsored, endorsed, sold, or promoted by SPDJI, Dow Jones, S&P, any of their respective affiliates (collectively, "S&P Dow Jones Indices"). S&P Dow Jones Indices makes no representation or warranty, express or implied, to the owners of the Transamerica Structured Index Advantage Annuity or any member of the public regarding the advisability of investing in securities generally or in Transamerica Structured Index Advantage Annuity particularly or the ability of the S&P 500<sup>®</sup> Index to track general market performance. S&P Dow Jones Indices' only relationship to TLIC with respect to the S&P 500<sup>®</sup> Index is the licensing of the Index and certain trademarks, service marks, and/or trade names of S&P Dow Jones Indices or its licensors. The S&P 500<sup>®</sup> Index is determined, composed, and calculated by S&P Dow Jones Indices without regard to TLIC or the Transamerica Structured Index Advantage Annuity. S&P Dow Jones Indices have no obligation to take the needs of TLIC or the owners of Transamerica Structured Index Advantage Annuity into consideration in determining, composing, or calculating the S&P 500® Index. S&P Dow Jones Indices is not responsible for and has not participated in the determination of the prices, and amount of Transamerica Structured Index Advantage Annuity or the timing of the issuance or sale of Transamerica Structured Index Advantage Annuity or in the determination or calculation of the equation by which Transamerica Structured Index Advantage Annuity is to be converted into cash, surrendered, or redeemed, as the case may be. S&P Dow Jones Indices has no obligation or liability in connection with the administration,

marketing, or trading of Transamerica Structured Index Advantage Annuity. There is no assurance that investment products based on the S&P 500® Index will accurately track index performance or provide positive investment returns. S&P Dow Jones Indices LLC is not an investment advisor. Inclusion of a security within an index is not a recommendation by S&P Dow Jones Indices to buy, sell, or hold such security, nor is it considered to be investment advice. Notwithstanding the foregoing, CME Group Inc. and its affiliates may independently issue and/or sponsor financial products unrelated to Transamerica Structured Index Advantage Annuity currently being issued by TLIC, but which may be similar to and competitive with Transamerica Structured Index Advantage Annuity. In addition, CME Group Inc. and its affiliates may trade financial products which are linked to the performance of the S&P 500<sup>®</sup> Index.

S&P DOW JONES INDICES DOES NOT GUARANTEE THE ADEQUACY, ACCURACY, TIMELINESS, AND/OR THE COMPLETENESS OF THE S&P 500® INDEX OR ANY DATA RELATED THERETO OR ANY COMMUNICATION, INCLUDING, BUT NOT LIMITED TO, ORAL OR WRITTEN COMMUNICATION (INCLUDING ELECTRONIC COMMUNICATIONS) WITH RESPECT THERETO. S&P DOW JONES INDICES SHALL NOT BE SUBJECT TO ANY DAMAGES OR LIABILITY FOR ANY ERRORS, OMISSIONS, OR DELAYS THEREIN. S&P DOW JONES INDICES MAKES NO EXPRESS OR IMPLIED WARRANTIES, AND EXPRESSLY DISCLAIMS ALL WARRANTIES, OF MERCHANTABILITY OR FITNESS FOR A PARTICULAR PURPOSE OR USE OR AS TO RESULTS TO BE OBTAINED BY TLIC, OWNERS OF THE TRANSAMERICA STRUCTURED INDEX ADVANTAGE ANNUITY OR ANY OTHER PERSON OR ENTITY FROM THE USE OF THE S&P 500® INDEX OR WITH RESPECT TO ANY DATA RELATED THERETO. WITHOUT LIMITING ANY OF THE FOREGOING, IN NO EVENT WHATSOEVER SHALL S&P DOW JONES INDICES BE LIABLE FOR ANY INDIRECT, SPECIAL, INCIDENTAL, PUNITIVE, OR CONSEQUENTIAL DAMAGES INCLUDING, BUT NOT LIMITED TO, LOSS OF PROFITS, TRADING LOSSES, LOST TIME, OR GOODWILL, EVEN IF THEY HAVE BEEN ADVISED OF THE POSSIBILITY OF SUCH DAMAGES, WHETHER IN CONTRACT, TORT, STRICT LIABILITY, OR OTHERWISE. THERE ARE NO THIRD-PARTY BENEFICIARIES OF ANY AGREEMENTS OR ARRANGEMENTS BETWEEN S&P DOW JONES INDICES AND TLIC OTHER THAN THE LICENSORS OF S&P DOW JONES INDICES.

#### Fidelity World Factor Leaders Index<sup>SM</sup> 0.5% AR

The Fidelity World Factor Leaders IndexSM 0.5% AR (the "Index") is an equity index, offering exposure to U.S. and developed non-U.S. companies with attractive valuations, high quality profiles, positive momentum signals and lower volatility than the broader world market and is a product of Fidelity Product Services LLC ("FPS"). The daily performance of the Index is reduced by 0.5% annually. The reduction is not related to the annuity. Fidelity is a trademark of FMR LLC. The Index has been licensed for use for certain purposes by Transamerica Life Insurance Company (TLIC) on behalf of Transamerica Structured Index Advantage Annuity. The Index is the exclusive property of FPS and is made and compiled without regard to the needs, including, but not limited to, the suitability needs, of TLIC, the Transamerica Structured Index Advantage Annuity, or the Transamerica Structured Index Advantage Annuity contract owners. The Transamerica Structured Index Advantage Annuity is not sold, sponsored, endorsed, or promoted by FPS or any other party involved in, or related to, making or compiling the Index.

FPS does not make any warranty or representation as to the accuracy, completeness, or availability of the Index or information included in the Index and shall have no responsibility or liability for the impact of any inaccuracy, incompleteness, or unavailability of the Index or such information. Neither FPS nor any other party involved in, or related to, making or compiling the Index makes any representation or warranty, express or implied, to the Transamerica Structured Index Advantage Annuity contract owner, TLIC, or any member of the public regarding the advisability of purchasing annuities generally or the Transamerica Structured Index Advantage Annuity particularly, the legality of the Transamerica Structured Index Advantage Annuity under applicable federal securities, state insurance and tax laws, the ability of the Transamerica Structured Index Advantage Annuity to track the performance of the Index, any other index or benchmark or general market or other asset

#### When it comes to preparing for the future, there's no time like the present.

Let's get started today.



© 2023 Transamerica Corporation. All Rights Reserved..

1971836R2

Visit: transamerica.com/annuities/rila

class performance, or the results, including, but not limited to, performance results, to be obtained by TLIC, the Transamerica Structured Index Advantage Annuity, Transamerica Structured Index Advantage Annuity contract owners, or any other person or entity. FPS does not provide investment advice to TLIC with respect to the Transamerica Structured Index Advantage Annuity, or to Transamerica Structured Index Advantage Annuity contract owners. TLIC exercises sole discretion in determining whether and how the Transamerica Structured Index Advantage Annuity will be linked to the value of the Index. FPS does not provide investment advice to the Transamerica Structured Index Advantage Annuity, the Transamerica Structured Index Advantage Annuity contract owners, or any other person or entity with respect to the Index and in no event shall any Transamerica Structured Index Advantage Annuity contract owner be deemed to be a client of FPS.

Neither FPS nor any other party involved in, or related to, making or compiling the Index has any obligation to continue to provide the Index to TLIC with respect to the Transamerica Structured Index Advantage Annuity. In the event that the Index is no longer available to the Transamerica Structured Index Advantage Annuity or Transamerica Structured Index Advantage Annuity contract owners, TLIC may seek to replace the Index with another suitable index, although there can be no assurance that one will be available.

#### FPS disclaims all warranties, express or implied, including all warranties of merchantability or fitness for a particular purpose or use. FPS shall have no responsibility or liability with respect to the annuity.

#### iShares® Russell 2000 ETF

The iShares<sup>®</sup> Russell 2000 ETF is distributed by BlackRock Investments, LLC. iShares<sup>®</sup> and BlackRock®, and the corresponding logos, are registered trademarks of BlackRock, Inc. and its affiliates ("BlackRock") and are used under license. BlackRock has licensed certain trademarks and trade names of BlackRock to Transamerica Life Insurance Company (TLIC) for certain purposes. TLIC's products and services are not sponsored, endorsed, sold, or promoted by BlackRock, and purchasers of such products do not acquire any interest in the iShares® Russell 2000 ETF nor enter into any relationship of any kind with BlackRock. BlackRock makes no representations or warranties, express or implied, to the owners of any products offered by TLIC or any member of the public regarding the advisability of purchasing any product or service offered by TLIC. BlackRock has no obligation or liability for any errors, omissions, interruptions, or use of the iShares® Russell 2000 ETF or any data related thereto, or in connection with the operation, marketing, trading, or sale of any TLIC product or service offered by TLIC.

#### iShares<sup>®</sup> U.S. Technology ETF

The iShares® U.S. Technology ETF is distributed by BlackRock Investments, LLC. iShares® and BlackRock<sup>®</sup>, and the corresponding logos, are registered trademarks of BlackRock, Inc. and its affiliates ("BlackRock") and are used under license. BlackRock has licensed certain trademarks and trade names of BlackRock to Transamerica Life Insurance Company (TLIC) for certain purposes. TLIC's products and services are not sponsored, endorsed, sold, or promoted by BlackRock, and purchasers of such products do not acquire any interest in the iShares® U.S. Technology ETF nor enter into any relationship of any kind with BlackRock. BlackRock makes no representations or warranties, express or implied, to the owners of any products offered by TLIC or any member of the public regarding the advisability of purchasing any product or service offered by TLIC. BlackRock has no obligation or liability for any errors, omissions, interruptions, or use of the iShares® U.S. Technology ETF or any data related thereto, or in connection with the operation, marketing, trading, or sale of any TLIC product or service offered by TLIC.

**PRODUCT PROSPECTUS** 

