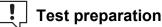
Solids, Total Filterable (Total Dissolved)

USEPA¹ Gravimetric Method²

Method 8163

Scope and application: For water and wastewater.

- ¹ USEPA accepted
- ² Adapted from Standard Methods for the Examination of Water and Wastewater, Part 2540C.



Before starting

Total Filterable Solids = Total Dissolved Solids (TDS)

Dry samples with high bicarbonate concentrations at 180 °C (356 °F) to make sure that the conversion of bicarbonate to carbonate is complete.

Limit the sample size to less than 200 mg residue.

When measuring volatile dissolved solids, heat the evaporating dish for 1 hour at 550 °C (1022 °F) before use.

If applicable, use sample residue from this procedure directly in Method 8277, Solids, Total Volatile and Fixed.

Review the Safety Data Sheets (MSDS/SDS) for the chemicals that are used. Use the recommended personal protective equipment.

Dispose of reacted solutions according to local, state and federal regulations. Refer to the Safety Data Sheets for disposal information for unused reagents. Refer to the environmental, health and safety staff for your facility and/or local regulatory agencies for further disposal information.

Items to collect

Description	Quantity
Evaporating dish	1
Filter flask	1
Filter holder	1
Filter, 47 mm	1
Graduated cylinder, 100 mL	1
Hot plate	1
Steam bath, 8" diameter	1
Analytical balance	1
Desiccator	1
Tongs	1
Tweezers	1
Drying oven	1
Deionized water	varies

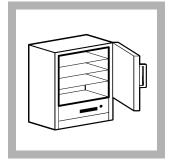
Refer to Consumables and replacement items on page 4 for order information.

Sample collection preservation and storage

- Collect samples in clean glass or plastic bottles.
- Analyze the samples as soon as possible for best results.

- If prompt analysis is not possible, keep the samples at or below 4 °C (39 °F) for up to 7 days.
 - Let the sample temperature increase to room temperature before analysis.

Test procedure



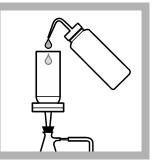
1. Put a clean evaporating dish in a drying oven at 180 °C (356 °F) for 1 hour.



5. Use tweezers to put a 47-mm filter disc in the filter holder. Put the filter holder assembly in the filtering flask.



2. Remove the dish from the oven. Let the dish temperature decrease to room temperature in a desiccator.



6. Connect vacuum to the filter holder/flask assembly and wash the filter with three separate 20-mL volumes of deionized water.



3. Remove all of the residue from the flask with a dilute solution of ammonium hydroxide. Rinse with deionized water.




4. Assemble the filter holder/flask assembly using a clean filter flask.



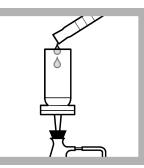
7. Apply vacuum for 2 to 3 minutes after the water has passed through the filter.



8. Disconnect the vacuum. Discard the washings from the flask.



9. Connect vacuum to the filter holder/flask assembly again.

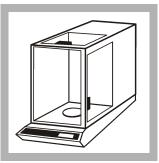


10. Use a clean 100-mL graduated cylinder to pour 100 mL (or more) of a well-mixed, representative water sample into the filter holder.


Note: For best accuracy, filter as much sample as possible. A sample that contains more than 15 mg of solids can clog the filter. Adjust the volume of the water sample to get the optimum condition. 5-10 completed tests will show if an adjustment is necessary.



11. Apply vacuum for 2 to 3 minutes after the sample has passed through the filter. Disconnect the vacuum.



12. Use an analytical balance to weigh the dish to the nearest 0.1 mg (0.0001 g). Record this mg value as B.



13. Put the steam bath on the hot plate. Add water to the steam bath. Put the evaporating dish in the steam bath.



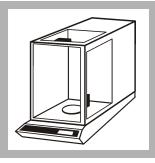
14. Pour the 100-mL filtrate sample from the filter flask into the evaporating dish. Dry for 4 hours. Examine the reservoir of the water bath at regular intervals. Add more water if necessary.



15. Put the evaporating dish in a drying oven at 180 °C (356 °F) for 1 hour.



16. Remove the dish from the oven. Let the dish temperature decrease to room temperature in a desiccator.



17. Use an analytical balance to weigh the dish to the nearest 0.1 mg (0.0001 g). Record this mg value as A. Do steps 15-16 again, until the difference between two successive sample weighings is less than 4% or 0.5 mg, whichever is less. If applicable, use the solid residue directly in method 8277 to determine Volatile Dissolved Solids.



18. Calculate the Total Filterable Residue (TFR). A – B ÷ Sample volume in

liters = mg/L TFR

Summary of method

A well-mixed sample is filtered through a standard glass fiber filter. The filtrate is evaporated in a weighed dish and dried to a constant weight at 180 °C (356°F). The increase in the weight of the dish after drying is the total filterable solids (total dissolved solids).

Consumables and replacement items

Description	Quantity/test	Unit	Item no.
Aspirator, vacuum pump	1	each	213100
Balance, Analytical, 115 VAC, 60 Hz	1	each	2936701
Bottle, wash, 500 mL	1	each	62011
Cylinder, graduated, 100 mL	1	each	50842
Desiccant, indicating Drierite	1	each	2088701
Desiccator, without stopcock	1	each	1428500
Desiccator plate, ceramic	1	each	1428400
Evaporating dish, porcelain, w/lip, 120-mL, 90-mm	1	each	52561
Filter disc, 47 mm, glass fiber	1	100/pkg	253000
Filter holder, 47-mm, magnetic base	1	each	1352900
Flask, filtering, 1000 mL	1	each	54653
Hot plate/stirrer, 7 x 7 inch, 115 VAC	1	each	2881600
Hot plate, stirrer, 220–240 VAC	1	each	2881602
Oven, drying, 240 VAC	1	each	1428902
Oven, drying, 120 VAC	1	each	1428900
Steam bath, 8-inch diameter	1	each	2347900
Stopper, rubber, one-hole, No. 8	1	each	211908

Consumables and replacement items (continued)

Description	Quantity/test	Unit	ltem no.
Tongs, crucible, 9 inch	1	each	56900
Tubing, rubber, 7.9 mm x 2.4 mm	varies	12 ft	56019
Tweezers, plastic	1	each	1428200
Water, deionized	varies	4 L	27256

Optional reagents and apparatus

Description	Unit	ltem no.
Ammonium Hydroxide, 58%	500 mL	10649
Sampling bottle with cap, low density polyethylene, 500-mL	12/pkg	2087079
Brush	each	68700
Pump, vacuum, hand-operated	each	1428300
Pump, vacuum, 1.2 CFM, 220 VAC, European plug	each	2824802
Vacuum Pump, 1.2 CFM 115 V	each	2824800
Stirring rod, glass	3/pkg	177001



FOR TECHNICAL ASSISTANCE, PRICE INFORMATION AND ORDERING: In the U.S.A. – Call toll-free 800-227-4224 Outside the U.S.A. – Contact the HACH office or distributor serving you. On the Worldwide Web – www.hach.com; E-mail – techhelp@hach.com