
Carrier™ 10 Stainless Steel Device Racks

Need to fit larger devices in your Carrier Charging Station? Install the Stainless Steel Device Rack and expand the device compatibility to large Chromebooks, MacBooks and Laptops.



www.lockncharge.com/eu

Phone: +44 (0) 208 441 4107 europesupport@lockncharge.com



Follow the steps below to check your device's compatibility.



Check where the power inlet is located on your device. Is it on the side or on the rear of your device?



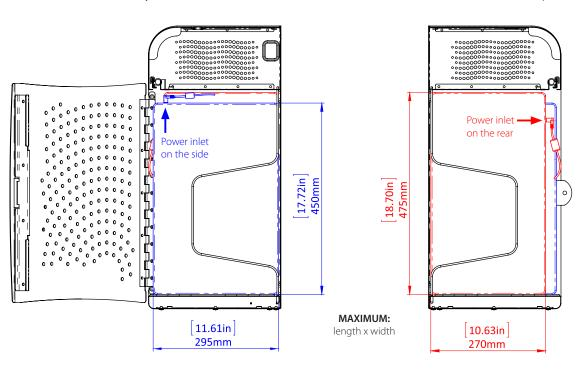
Check your device dimensions.

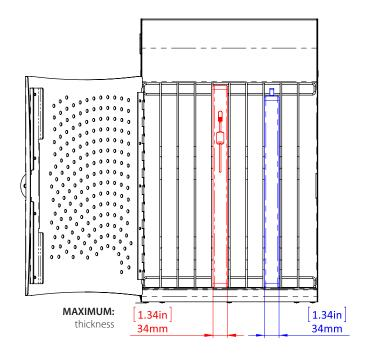
Use the **blue** measurements if the power inlet is on the side.

Use the **red** measurements if the power inlet is on the rear.



If your device is smaller than the measurements shown below, your device is compatible.





STATION COMPATIBILITY	DESCRIPTION	TOTAL DEVICES PER STATION				MAX DIMENSIONS: POWER ON REAR (inches)
LNC8200	Stainless Steel Device Rack	10	450mm x 295mm x 34mm	17.72in x 11.61in x 1.33in	475mm x 270mm x 34mm	18.70in x 10.63in x 1.34in

www.lockncharge.com/eu

Phone: +44 (0) 208 441 4107

europesupport@lockncharge.com

